#### SECURTIES AND EXCHANGE COMMISSION

#### SEC FORM 20-IS

#### INFORMATION STATEMENT PURSUANT TO SECTION 20 OF THE SECURITIES REGULATION CODE

#### **GENERAL INSTRCTIONS**

#### (a) Use of SEC Form 20-IS

This form shall be used in connection with every annual or other meeting of stockholders, by an issuer, which is subject to the reporting requirements of Section 17 of the Securities Regulation Code (Code), to notify its shareholders who are entitled to vote or give an authorization or consent to any matter to be acted upon. *In case of proxy solicitations, Part II of this form shall also be accomplished and filed with the Commission prior to distribution to stockholders, in accordance with SRC Rule 20.* 

#### (b) Preparation of Form

- (1) This is not a blank form to be filled in. This is a guide to be used in preparing the report in accordance with SRC Rule 72.1. The Commission does not furnish blank copies of this Form to be filled in for filing.
- (2) These general instructions are not to be filed with the report. The instructions to the various captions of the Form are also to be omitted from the report as filed. The report shall contain the number and captions of all applicable items, but the text of such items may be omitted, provided the answers thereto are prepared in the manner specified in SRC Rule 72.1. all items that are not required to be answered in a particular report may be omitted and no reference thereto need be made in the report. All instructions shall be omitted.

#### (c) Signature and Filing of the Forms

a. Three (3) completed copies of the report, including any exhibits or other papers or documents filed as a part thereof, shall be filed with the Commission.

In accordance with the requirements of paragraph (6) of SRC Rule 20, preliminary copies of the information statement *(including proxy form and other solicitation materials, in case of proxy solicitations)* shall be filed at least ten (10) business days prior to the date definitive copies of such material are first sent or given to security holders. The information statement *(including proxy form and other solicitation materials, in case of proxy solicitations)* shall be sent or given to security holders fifteen (15) business days prior to the meeting date.

b. At least one complete copy of the report filed with the Commission and one such copy filed with the Exchange shall be manually signed. Copies not manually signed shall bear typed or printed signatures. See also SRC Rule 72.1(2) and (3) concerning copies, binding, signatures, paper, printing, language and pagination.

#### (d) Filing an Amendment

If any information statement and other material filed pursuant to **SRC Rule 20** are amended or revised, copies of such amended or revised material shall be filed pursuant thereto and shall be marked to indicate clearly and precisely the changes affected therein.

#### (e) Attachment

For verification purposes, attach to this report a copy of the Notice of Agenda for the meeting.

#### SECURITIES AND EXCHANGE COMMISSION

#### SEC FORM 20-IS

#### INFORMATION STATEMENT PURSUANT TO SECTION 20 OF THE SECURITIES REGULATION CODE

- 1. Check the appropriate box:
  - [ ] Preliminary Information Statement
  - [X] Definitive Information Statement
- 2. Name of Registrant as specified in its charger Medilines Distributors, Inc.
- 3. <u>Mandaluyong City, Metro Manila</u> Province, country or other jurisdiction of incorporation or organization
- 4. SEC Identification Number CS200251064
- 5. BIR Tax Identification Code 219075614
- 6. <u>3<sup>rd</sup> Floor, Vistamall Hub, C.V. Starr Avenue, Pamplona Dos, Las Piñas City, 1740</u> Address of principal office Postal Code
- 7. Registrant's telephone number, including area code +6377471076/+6385192012
- 8. <u>**3 July, 2022, Monday, 10:00 a.m., to be conducted online via Zoom Teleconference</u> Date, time and place of the meeting of security holders</u>**
- 9. Approximate date on which the Information Statement is first to be sent or given to security holders 09 June 2023
- 10. In case of Proxy Soliciations:

Name of Person Filing the Statement/Solicitor:

Address and Telephone No.: \_\_\_\_\_

11. Securities registered pursuant to Sections 8 and 12 of the Code or Sections 4 and 8 of the RSA (information on number of shares and amount of debt is applicable only to corporate registrants):

Title of Each Class

Number of Shares of Common Stock Outstanding

**Common Shares** 

2,747,751,800

12. Are any or all of registrant's securities listed in a Stock Exchange?

Yes

If yes, disclose the name of such Stock Exchange and the class of securities listed therein:

#### The Registrant's common shares are listed on the Philippine Stock Exchange



#### MEDILINES DISTRIBUTORS, INC

3<sup>rd</sup> Floor, Vistamall Hub, C.V. Starr Avenue, Pamplona Dos, Las Piñas

#### NOTICE OF ANNUAL MEETING OF STOCKHOLDERS

Please be advised that the Annual Meeting of the stockholders of **MEDILINES DISTRIBUTORS**, INC. (the "Company") for the year 2023 will be conducted <u>online</u> on <u>03 July 2023</u>, <u>Monday at 10:00 a.m.</u> Stockholders who wish to participate in the proceedings may do so by signing on at the following URL address: <u>https://voting-medilines.com/vsrv/Registration</u>

The following shall be the agenda of the meeting:

- 1. Call to Order;
- 2. Certification of Notice and Quorum;
- 3. Presentation and Adoption of the President's Report and Annual Report and Approval of the Audited Financial Statements for the year 2022;
- 4. Ratification of all acts of the Board of Directors and Management since January 1, 2022 until December 31, 2022;
- 5. Declaration of cash dividends;
- 6. Election of the Directors (including the Independent Directors) of the Company for the ensuing fiscal year;
- 7. Appointment of the external auditor of the Company for the year 2023;
- 8. Other business as may properly come before the meeting and at any adjournment thereof; and
- 9. Adjournment

The Board of Directors has set the 2<sup>nd</sup> day of June 2023, as the record date for the determination of stockholders entitled to notice of and to vote at the Annual Stockholders' Meeting.

Given the continuing concern of our stockholders' safety and welfare, the Company will dispense with the physical attendance of stockholders at the meeting. Consequently, attendance will only be by remote communication, with voting being accomplished in *absentia* through the Company's online voting system at <u>https://voting-medilines.com/vsrv/Registration</u> or through the Chairman of the meeting, as proxy. In compliance with Section 15 of MC 6, series 2020; the Chairman who is the presiding officer of the meeting shall call the meeting in Las Piñas City, the city where the principal office of the Company is located.

Stockholders intending to participate by remote communication should pre-register with the Company via Medilines' Virtual Stockholders Registration and Voting no later than June 23, 2023 or submit duly accomplished proxies on or before June 26, 2023 to the Office of the Investor Relations Officer at Unit 1705, 17<sup>th</sup> Floor, One Global Place, 5<sup>th</sup> Avenue, corner 25<sup>th</sup> St., Bonifacio Global City, Taguig, Metro Manila, and/or by email to investorrelations@medilines.com.ph. Validation of proxies is set on 26 June 2023 at 2:00 p.m.

Stockholders who intend to appoint the Chairman of the Meeting as their proxy should submit duly accomplished proxy forms on or before June 26, 2023 at the Office of the Investor Relations Officer at Unit 1705, 17<sup>th</sup> Floor, One Global Place Building, 25<sup>th</sup> Street corner 5<sup>th</sup> Avenue, Bonifacio Global City, Taguig and/or by email to <u>investorrelations@medilines.com.ph</u>.

The detailed rules and procedures for participating in the meeting through remote communication and for casting their votes in absentia are set forth in the Information Statement.

Very truly yours,

-w

DANIEL C. ZULUETA Corporate Secretary

#### AGENDA DETAILS AND RATIONALE

#### 1. Call to Order

The Chairman of the Board of Directors, Mr. Virgilio B. Villar, will call the meeting to order.

#### 2. Certification of Notice and Quorum

The Corporate Secretary, Mr. Daniel C. Zulueta, will certify that copies of the Notice of Meeting have been duly published in the business section of two (2) newspapers of general circulation, ad will certify the number of shares represented in the meeting, for the purpose of determining the existence of quorum to validly transact business.

Pursuant to Sections 23 and 57 of the Revised Corporation Code and SEC Memorandum Circular No. 6, Series of 2020, the Corporation has set up a designated web address which may be accessed by the stockholders to participate and vote in absentia on the agenda items presented for resolution at the meeting. A stockholder who votes in absentia or who participates by remote communication shall be deemed presented for purposes of quorum.

The following are the rules and procedures for the conduct of the meeting:

- i. Stockholders may attend the meeting remotely through Medilines' Virtual Stockholder Registration and Voting (MVSRV) System (the "MVSRV System"). Stockholders may end their questions or comments prior to the meeting by e-mail at <u>investorrelations@medilines.com.ph</u>. The MVSRV System shall include a mechanism by which questions may be posted live during the meeting. The Company will endeavor to answer all questions submitted prior to and in the course of the meeting, or separately through the Company's Investo Relations Office.
- ii. Each of the Agenda items which will be presented for resolutions will be shown on the screen during the live streaming as the same is taken up at the meeting.
- iii. Stockholders must notify the Company of their intention to participate in the meeting by remote communication to be included in determining quorum, together with the stockholders who voted in absentia and by proxy.
- iv. Voting shall only be allowed for stockholders registered in the MVSRV System at June 26, 2023 or through the Chairman of the meeting as proxy.
- v. All the items in the Agenda for the approval by the stockholders will need the affirmative vote of stockholders representing at least a majority of the issued and outstanding voting stock represented at the meeting.
- vi. Election of directors will be by plurality of votes and every stockholder will be entitled to cumulative his votes.
- vii. The Company's stock transfer agent and Corporate Secretary will tabulate and validate all votes received.

## 3. Presentation and Adoption of the President's Report and Annual Report and Approval of the Audited Financial Statements for the year 2022

The President's Report and the Annual Report of the Company for the year 2022 and the audited financial statements of the Company for the year ended December 31, 2022 (a copy of which is attached to this Information Statement) will be presented for the information, understanding, and approval of the stockholders. The President's Report and Annual Report for 2022 will provide context and details on the financial performance and results of operations of the Company for 2022. This report and presentation are in line with the Company's thrust to observe and abide by the best corporate governance practices. It will allow stockholders to understand the financial condition of the Company and they will be given the opportunity to propound questions to management on matters relating to the performance of the Company.

The comments and feedback from the stockholders and their approval or disapproval of these reports and the financial statements will provide guidance to the Board of Directors in the management of the business of the Company.

The comments and feedback from the stockholders and their approval or disapproval of these reports and the financial statements will provide guidance to the Board of Directors in the management of the business of the Company.

#### 4. Ratification of all acts of the Board of Directors and Management since January 1, 2022.

The ratification of all acts and resolutions of the Board of Directors and all the acts of management taken or adopted in 2022 will be sought from the stockholders during the meeting. A brief summary of these resolutions and actions are set forth in the Information Statement and the President's Report and the Annual Report for 2022. Copies of the minutes of meetings of the Board of Directors are available for inspection by any stockholder at the principal office of the Company during business hours.

The ratification of the acts and resolutions of the Board and management will also serve as an avenue for the stockholders to better understand how the Board manages the business and operations of the Company. The ratification will also serve as confirmation by the stockholders that they approve of the manner by which the Board and management of the Company have been running its business and affairs.

#### 5. Declaration of cash dividends

The approval of the stockholders are requested by the company to issue cash dividends equivalent to 15% of the company's December 31, 2022 net income after tax.

#### 6. Election of the Directors (including the Independent Directors) of the Company for the ensuing fiscal year

The Corporate Secretary will present the names of the persons who have qualified and have been duly nominated for election as directors and independent directors of the Company consistent with the Company's By-Laws and Corporate Governance Charter and other applicable laws and regulations.

The election of the membership of the Board of Directors allows the stockholders to directly participate in the selection of the individuals who will serve in the Board which exercises the corporate powers of the Company.

The procedure for voting by remote communication, in absentia or by proxy, including cumulating voting is provided in this Information Statement.

#### 7. Appointment of the external auditor of the Company for 2023

The approval of the stockholders of the company is being south for the appointment of the external auditor of the Company for 2023.

#### 8. Other business that may properly be brought before the meeting

Stockholders may be requested to consider such other issues/matters as may be raised throughout the course of the meeting.

#### 9. Adjournment

After all business has been considered and resolved, the Chairman shall declare the meeting adjourned.

Stockholders who will not, are unable or do not expect to attend the meeting in person but would like to be represented there at may choose to execute and send a proxy form to the Office of the Investor Relations Officer (Luis Melquiades P. Garcia III) at Unit 1705, 17<sup>th</sup> Floor, One Global Place, 5<sup>th</sup> Avenue corner 25<sup>th</sup> Street, Bonifactio Global City, Taguig City, Metro Manila on or before 26 June 2023. A sample proxy form is provided below. Stockholders may likewise email a copy of the accomplished proxy form to investorrelations@medilines.com.ph.

#### PROXY

Stockholders who would like to be represented thereat by a proxy may choose to execute and send a proxy form to the Office of the Investor Relations Offic	er
(Luis Melquiades P. Garcia III) at Unit 1705, 17th Floor, One Global Place Building, 25th Street corner 5th Avenue, Bonifacio Global City, Taguig, on or befo	re
26 June 2023.	

A sample proxy form is provided below. Stockholders may likewise email a copy of the accomplished proxy form to investorrelations@medilines.com.ph.

The undersigned stockholder of **MEDILINES DISTRIBUTORS, INC.** (the "Company") hereby appoints the Chairman of the meeting, as attorney-in-fact or proxy, with power of substitution, to represent and vote \_\_\_\_\_\_\_\_ shares registered in his/her/its name as proxy of the undersigned stockholder, at the Annual Stockholders' Meeting of the Company to be held on 03 July 2023, Monday, 10:00 a.m. and at any of the adjournments thereof for the purpose of acting on the following matters:

1. Presentation and Adoption of the President's Report and Annual Report and Approval of the Audited Financial Statements for the year 2022.

Against

Against

2. Ratification of all acts of the Board of Directors and Management since 1 January 2022.

Against

Abstain

3. Declaration of cash dividends equivalent to 15% of the Company's December 31, 2022 net income after tax.

For

Abstain

Abstain

4. Election of Directors for the ensuing year (Please indicate number of votes)

		FOR	AGAINST	ABSTAIN
1.	Virgilio B. Villar			
2.	Maria Theresa V. Villar			
3.	Maria Patricia Dolor V. Yambing			
4.	Louie Aseoche			
5.	Norman K. Macapagal			
6.	Brian N. Edang – Independent Director			
7.	Fernando Sixto V. Segovia – Independent Director			

5. Re-appointment of Punongbayan & Araullo as external auditor

For

For

#### WE ARE NOT ASKING OR SOLICITY YOU FOR A PROXY.

#### Instructions

This proxy should be received by the Corporate Secretary on or before 26 June 2026, the deadline for submission of proxies.

This proxy, when properly executed, will be voted in the manner as directed herein by the stockholder(s). if no direction is made, this proxy will be voted for the election of all nominees and for the approval of the matters stated above and for such other matters as may properly come before the meeting in the manner described in the Information Statement.

A stockholder giving a proxy has the power to revoke it at anytime before the right granted is exercised. A proxy will also be considered revoked if the stockholder attends the meeting in person and expresses his intention to vote in person.

Notarization of the Proxy is not required.

WE ARE NOT ASKING YOU FOR A PROXY. YOU ARE NOT BEING REQUESTED TO SEND US A PROXY.

#### A. <u>GENERAL INFORMATION</u>

#### Item 1. Date, time and place of meeting of security holders.

The Annual Meeting of the stockholders of MEDILINES DISTRIBUTORS, INC. (the "Company") will be held on 3 July 2023, Monday, 10:00 a.m., to be conducted via Zoom Teleconference from 3<sup>rd</sup> Floor, Vistamall Hub, C.V. Starr Avenue, Pamplona Dos, Las Piñas City.

The mailing address of the Company is at Unit 1705, 17<sup>th</sup> Floor, One Global Place Building, 5<sup>th</sup> Avenue corner 25<sup>th</sup> Street, Bonifacio Global City, Taguig.

The Information Statement will be first sent or given to security holders (by posting on PSE Edge and the Company's website) on or around 9 June 2023.

#### Item 2. Dissenters' Right of Appraisal

Under Sections 41 and 80 of the Revised Corporation Code, the following are the instances when a stockholder may exercise his appraisal right:

- 1. In case an amendment to the articles of incorporation has the effect of changing or restricting the rights of any stockholder or class of shares, or of authorizing preferences in any respect superior to those of outstanding shares of any class, or of extending or shortening the term of corporate existence;
- 2. In case of sale lease, exchange, transfer, mortgage, pledge or other disposition of all or substantially all of the corporate property and assets as provided in this Code;
- 3. In case of merger or consolidation; and
- 4. In case of investment of corporate funds for any purpose other than the primary purpose of the corporation.

In order that a dissenting stockholder may exercise his appraisal right, such dissenting stockholder must have voted against the proposed corporate action at the annual meeting. Within thirty (30) days after the date of the annual meeting at which meeting such stockholder voted against the corporate action, the dissenting stockholder shall make a written demand on the Company for the fair value of his shares which shall be agreed upon by the dissenting stockholder and the Company. Fi the proposed corporate action is implemented, Company shall pay the dissenting stockholder upon surrendering the certificates of stock representing his shares, the fair value of said shares on the day prior to the date on which the vote was taken, excluding any appreciation or depreciation in anticipation of such corporate action. If the dissenting stockholder and the Company cannot agree on the fair value of the shares within sixty (60) days from the date of stockholders" approval of the corporate action, then the determination of the fair value of the shares shall be determined by three (3) disinterested persons, one (1) of whom shall be named by the dissenting stockholder, one (1) by the Company and a third to be named by the (2) already chosen. The findings of the majority of the appraisers shall be final and their award shall be paid by the Company within thirty (30) days after such award is made. The procedure to be followed in exercising the appraisal right shall be in accordance with Sections 80 to 85 of the Revised Corporation Code.

#### Item 3. Interest of Certain Persons in or Opposition to Matters to be Acted Upon

None of the officers or directors or any of their associates has any substantial interest, direct or indirect, in any of the matters to be acted upon in the stockholders' meeting. None of the directors of the Company has informed the Company that he intends to oppose any action to be taken by the Company at the stockholders meeting.

#### B. CONTROL AND COMPENSATION INFORMATION

#### Item 4. Voting Securities and Principal Holders Thereof

As of 30 April 2023, the Company's total outstanding shares entitled to vote consists of 2,747,751,800 common shares, with each share entitled to one (1) vote. As of 30 April 2023, a total of 11,710,550 common shares or 0.43% of the outstanding capital stock of the Company are owned by foreigners.

The record date for the purpose of determining the stockholders entitled to vote is 2 June 2023.

Stockholders entitled to vote are also entitled to cumulative voting in the election of directors. Section 23 of the Revised Corporate Code provides, in part, that: "...in stock corporations, stockholders entitled to vote shall have the right to vote the number of shares of stock standing in their own names in the stock books of the corporation at the time fixed in the bylaws or where the bylaws are

silent, at the time of the election. The said stockholder may: (a) vote such number of shares for as many persons as there are directors to be elected; (b) cumulate said shares and give one (1) candidate as many votes as the number of directors to be elected multiplied by the number of the shares owned; or (c) distribute them on the same principle among as many candidates as may be seen fit...".

For this year's meeting, the Board of Directors had adopted a resolution to allow stockholders entitled to notice of, and to attend the meeting, to exercise their right to vote in *absentia*.

Title of Each Class	Number of Shares of Common Stock Outstanding
Common Shares (net of treasury shares as of April 30, 2023)	4,747,751,800

The Company has approximately 114 number of common shareholders as of April 30, 2023. The following are the list of the top twenty (20) stockholders of the Company as of April 30, 2023:

Rank	Name	Nature of Shares	No. of Shares	Percentage
1	VIRGILIO B. VILLAR	Common	1,005,002,800	36.55%
2	TWO ON, INC.	Common	600,000,000	21.82%
3	MA. THERESA V. VILLAR	Common	319,996,000	11.64%
4	PNB SECURITIES, INC.	Common	179,771,000	6.54%
5	SOCIAL SECURITY SYSTEM	Common	83,199,000	3.03%
6	COL FINANCIAL GROUP, INC.	Common	66,566,910	2.42%
7	GOVERNMENT SERVICE INSURANCE SYSTEM	Common	62,778,000	2.28%
8	SOLAR SECURITIES, INC.	Common	48,578,000	1.77%
9	PHILSTOCKS FINANCIAL INC	Common	47,315,549	1.72%
10	HDI SECURITIES, INC.	Common	23,902,000	0.87%
11	BDO SECURITIES CORPORATION	Common	22,438,000	0.82%
12	ABACUS SECURITIES CORPORATION	Common	16,452,948	0.60%
13	FIRST METRO SECURITIES BROKERAGE CORP.	Common	15,287,760	0.56%
14	REGINA CAPITAL DEVELOPMENT CORPORATION	Common	13,570,000	0.49%
15	BPI SECURITIES CORPORATION	Common	12,935,403	0.47%
16	CHINA BANK SECURITIES CORPORATION	Common	12,028,000	0.44%
17	UPCC SECURITIES CORP.	Common	11,703,000	0.43%
18	PAPA SECURITIES CORPORATION	Common	11,534,000	0.42%
19	AP SECURITIES INCORPORATED	Common	11,357,000	0.41%
20	EVERGREEN STOCK BROKERAGE & SEC., INC.	Common	9,312,000	0.34%
TOTA	AL ISSUED AND OUTSTANDING		2,750,000,800	100.00%

Security Ownership of Record and Beneficial Owners of at least 5% of the Company's Securities as of the Record Date

The following are the owners of record of more than five percent (5%) of the Company's outstanding shares of stock, the number of shares owned and percentage of shareholders of each of them, as of 30 April 2023:

Name and Address of Record Owners	Name of Beneficial Owners and Relationship with Record Owner	Citizenship	No. of Common Shares Held	Total No. of Shares Held	% of Total Outstanding Shares
<b>Virgilio B. Villar</b> – 3 <sup>rd</sup> Floor, Vistamall Hub, C.V. Starr Avenue, Pamplona Dos, Las Piñas City	The record owner is the beneficial owner of the shares indicated	Filipino	1,005,002,800	1,005,002,800	36.55

<b>Two On, Inc.</b> <sup>1</sup> – 3 <sup>rd</sup> Floor, Vista Hub Mall, C.V. Starr Avenue, Pamplona Dos, Las Piñas City	The record owner is the beneficial owner of the shares indicated	Filipino	600,000,000	600,000,000	21.82
<b>Ma. Theresa V.</b> Villar – 3 <sup>rd</sup> Floor, Vistamall Hub, C.V. Starr Avenue, Pamplona Dos, Las Piñas City	The record owner is the beneficial owner of the shares indicated	Filipino	319,996,000	319,996,000	11.64
<b>PNB Securities,</b> <b>Inc. –</b> 3 <sup>rd</sup> Floor, PNB Financial Center, Roxas Boulevard, Pasay City, Metro Manila	The record owner is lodged under PCD Nominee Corporation <sup>2</sup>	Filipino	179,771,000	179,771,000	6.54

Other than the abovementioned, the Company has no knowledge of any person who, as of the record date, was directly or indirectly the beneficial owner of, or who has voting power or investment power (pursuant to a voting trust or other similar agreement) with respect to, shares comprising more than five percent (5%) of the Company's outstanding common shares of stock.

#### Security Ownership of Management as of the Record Date

The following are the number of common shares of stock owned of record and beneficially by the directors and corporate officers of the Company, and the percentage of shareholdings of each, as of 30 April 2023:

Title of Class	Name of Beneficial Owner	Amount and Nature of Beneficial Ownership	Citizenship	% of Total Outstanding Shares
Common	Virgilio B. Villar	1,005,002,800 – direct	Filipino	36.55
Common	Maria Theresa V. Villar	319,996,000 – direct	Filipino	11.64
Common	Maria Patricia Dolor V. Yambing	400 – direct	Filipino	Nil
Common	Norman K. Macapagal	400 – direct	Filipino	Nil
Common	Fernando Sixto V. Segovia	400 – direct	Filipino	Nil
Common	Brian N. Edang	400 – direct	Filipino	Nil
Common	Gerardo J. Guerrero	400 – direct	Filipino	Nil
N/A	Maria Carmela D. Ochoa	None	Filipino	Nil
N/A	Daniel C. Zulueta	None	Filipino	Nil
N/A	Luis Melquiades P. Garcia III	None	Filipino	Nil

As of 30 April 2023, the foreign ownership level of Medilines Distributors, Inc. is as follows:

Security Type Stock Symbol (PSE) For	Number of oreign-Owned Shares	Number of Local- Owned Shares	Number of Outstanding Voting Shares	Foreign Ownership (in%)
---	-------------------------------------	----------------------------------	---	----------------------------

<sup>1</sup> Mr. Virgilio B. Villar and his spouse are the controlling shareholders of Two On, Inc. The right to vote the shares held by Two On, Inc. has in the past been, and in this annual meeting is expected to be, exercised by either Mr. Virgilio B. Villar or his spouse. <sup>2</sup> PNB Securities Inc. is the registered owner of shares lodged under PCD Nominee Corporation. PCD Nominee Corporation is the registered owner of shares beneficially owned by participants in the Philippine Depository & Trust Corporation, a private company organized to implement an automated book entry system of handling securities transactions in the Philippines (PCD). Under the PCD procedures, when an issuer of a PCD-eligible issue will hold a stockholders' meeting, the PCD shall execute a pro-forma proxy in favor of its participants for the total number of shares in their respective principal securities account as well as for the total number of shares in their client securities account. For the shares held in the principal securities account, the participant concerned is appointed as proxy with full voting rights and powers as registered owner of such shares. For the shares held in the client securities account, the participant concerned is appointed as proxy, with the obligation to constitute a sub-proxy in favor of its clients with full voting and other rights for the number of shares beneficially owned by such clients.

Common (voting) MEDIC 1	11,710,550 2,738,290,250	2,750,000,800	0.43
-------------------------	--------------------------	---------------	------

#### **Changes in Control**

The Company is not aware of any voting trust agreements or any other similar agreements which may result in a change in control of the Company.

#### Item 5. Directors and Executive Officers

#### **Terms of Office**

Directors shall hold office for a period of one (1) year until their successors shall have been elected and qualified during the succeeding annual meeting of the stockholders, except in case of death, resignation, disqualification or removal from office. The term of office of the officers is coterminous with that of the Directors that elected or appointed them, unless such officers are sooner removed for cause.

#### **Background Information**

#### **Directors**

The following are the names, ages, citizenship and period of service of the directors/independent directors of the Company who have been nominated for the election at the Annual Meeting:

Name	Age	Position	Citizenship
Virgilio Villar	67	Chairman of the Board	Filipino
Ma. Theresa V. Villar	66	Director	Filipino
Maria Patricia Dolor V. Yambing	40	Director	Filipino
Norman K. Macapagal	68	Director	Filipino
Fernando Sixto V. Segovia	62	Independent Director	Filipino
Brian N. Edang	44	Independent Director	Filipino
Gerardo J. Guerrero	69	Director	Filipino

#### **Officers**

The following are the names, ages, positions, and citizenship of the incumbent officers of the Company"

Name	Age	Position	Citizenship
Maria Patricia Dolor V. Yambing	40	President and CEO	Filipino
Maria Carmela D. Ochoa	43	CFO	Filipino
Daniel C. Zulueta	60	Corporate Secretary	Filipino
Luis Melquiades P. Garcia III	33	Treasurer and Investor Relations Officer	Filipino

#### **Business Experience and Other Directorships**

#### **Directors**

The business experience of each of the nominees for director and the officers of the Company for the last five (5) years is as follows:

#### Virgilio B. Villar, Chairman of the Board

Mr. Villar, 67, Filipino, took over management of Medilines in 2008 and successfully managed it over the years to become one of the top distributors of medical devices in the Philippines. He was President and CEO of Medilines from 2008 to 2020. Pivotal to his success in the medical industry was his 21 years of experience as Managing Director of B. Braun Medical Supplies, Inc., a German multinational healthcare company in the Philippines. Before moving to the medical devices and equipment industry, Mr. Villar held sales and marketing position in various multinational companies including Unilever and Scott Paper Philippines. Mr. Villar graduated from the University of the Philippines with a degree in Bachelor of Science in Industrial Engineering and a degree in Master of Business Administration. He also took Advanced Management Studies in Cologne, Germany.

#### Theresa V. Villar, Director

Mrs. Villar, 66, Filipino, joined Medilines as Human Resource Consultant in 2022. The culmination of hear wealth of experience in Human Resources was her 17 years in San Miguel Corporation, where she was VP from 1995 to 1998. Prior to this, she was Human Resources Training Manager for various companies including Western Minolco, Fuji Xerox, and National Food Authority. Mrs. Villar graduated from the University of the Philippines with a degree in Bachelor of Science in Psychology.

#### Maria Patricia Dolor V. Yambing, Director, President and CEO

Mrs. Yambing, 40, Filipino, is a graduate of Ateneo de Manila University with a degree in Bachelor of Science in Management in 2004. She took her Double-Degree Asia MBA Program in National University of Singapore and in Fudan University in Shanghai from 2013 to 2015. She became the Business Unit Head of Asya Medika, Inc. from 2015 to 2020, before joining Medilines as President and CEO. She held marketing positions in various multinational companies including Microsoft, Kimberly Clark, and Sara Lee.

#### Fernando Sixto V. Segovia, Independent Director

Mr. Segovia, 62, Filipino, is a Managing Director at ADP Pharma Corporation. He has held several directorship and head executive positions in various healthcare companies, including Pascual Total health, Exeltis Pharma, Novartis Healthcare, InterMed Marketing Philippines, Bristol Myers Squibb, and Pfizer Philippines. He was the President and majority owner of Seville Pharmaceuticals Incorporated. He is a took his Master of Business Administration Senior Executive Program in Ateneo de Manila. He graduated from San Beda College with a degree in Bachelor of Science in Management.

#### Norman K. Macapagal, Independent Director

Mr. Macapagal, 67, Filipino, is the President of EEI Limited Incorporated. He is also a board trustee in Philippine Constructors' Association and member of the JCI Senate Philippines. He is a candidate for Master of Business Administration in Ateneo de Manila Graduate School and has a degree in Bachelor of Science in Industrial Engineering from University of the Philippines.

#### Brian N. Edang, Independent Director

Mr. Edang, 43, Filipino, is a Certified Public Accountant. He graduated cum laude with a Bachelor of Science in Accountancy from the University of St. La Salle in Bacolod. He is currently the Chief Financial Officer & Head of Investor Relations of Vista Land & Lifescapes, Inc. he is also Treasurer and Director of the following companies: Vista Residences Incorporated, Brittany Corporation, Crown Asia Properties Incorporated, Communities Philippines Incorporated, and Camella Homes Incorporated. Prior to joining the group, he was with SGV & Co. (EY Philippines) as an external auditor from 1999 to 2004. He is the Head Investor Relations of Vista Land from 2007 up to present, as well as their Chief Financial Officer since November 2018. Mr. Edang is a Member of the Philippine Institute of Certified Public Accountants (PICPA) and the Financial Executives Institute of the Philippines (FINEX).

#### Gerardo J. Guerrero, Independent Director

Mr. Guerrero, 70, Filipino, is the General Manager and a director of Medpro Medical Suppliers Incorporated. He has held more than 29 years of top executive positions in various healthcare companies including Asya Medika Incorporated, Tyco Healthcare, and B. Braun Medical Supplies Incorporated. He is a graduate of the Financial Management Module of the Management Development Program in Asian Institute of Management. He has a degree in A.B. Political Science from Ateneo de Manila University.

#### Atty. Luis Angel G. Aseoche

Atty. Aseoche, 61, Filipino, is one of the owners and senior partners of the Chavez Miranda Aseoche Law Offices. He has more than 35 years of legal experience, spending 19 years of it with the Cavez Miranda Aseoche Law Offices. Prior to being a Director, he held positions in the Philippine Senate as Legislative Staff Officer V and VI, Chief of Staff under Sen. Anna Dominique Coseteng, and Senior Associate for Chavez Laureta & Associates. He is a graduate of Bachelor of Laws in U.P. Diliman and has a degree in A.B. Political Science, also taken in U.P. Diliman.

#### **Officers**

The business experience of each of the officers and executives of the Company for the last five (5) years is as follows:

#### Patricia V. Yambing Director and President

Please refer to the table of Directs above.

#### Maria Carmela D. Ochoa, CFO

Mrs. Ochoa, 44, Filipino, is a Certified Public Accountant. She took her Masters in Business Administration at De La Salle University Manila. Prior to joining the Company, she held senior finance and auditor positions for 18 years with various companies, which include SGV, San Miguel Corporation, Bayan Telecommunications, Inc., ABS-CBN Broad Casting Corporation, and VDT-3 Services Inc. Mrs. Ochoa is a member of the Philippine Institute of Certified Public Accountants (PICPA).

#### Daniel C. Zulueta, *Corporate Secretary*

Mr. Zulueta, 60, Filipino, graduated from the Far Eastern University with a degree in Bachelor of Arts in Economics and a degree in Bachelor of Science in Commerce, receiving the highest honors in both degrees. Prior to joining the Company, he held positions in Sales, Product Management, and Business Development for 23 years. He is also the General Manager of the Company.

#### Luis Melquiades P. Garcia III, Treasurer and Investor Relations Officer

Mr. Garcia, 33, Filipino, took his Masters of Business Administration from the Asian Institute of Management and a degree in Business Administration majoring in Financial Management from Far Eastern University. Prior to joining the Company, he held positions as Finance Manager and Mergers and Acquisition Analyst in various companies. He is also the Finance Manager of Medilines.

#### **Family Relationships**

Apart from the directors and officers of the Company as enumerated above, the Company has no other significant employee. Aside from Mr. Virgilio B. Villar, Mrs. Theresa V. Villar, and Mrs. Patricia V. Yambing, none of the aforementioned Directors or Executive Officers or persons nominated or chosen by the Company to become Directors or Executive Officers is related to the others by consanguinity or affinity within the fourth civil degree.

Mrs. Theresa V. Villar is the wife of Mr. Virgilio B. Villar and Mrs. Patricia V. Yambing is the daughter of both Mrs. Theresa V. Villar and Mr. Virgilio B. Villar.

No Director has resigned or declined to stand for re-election to the Board of Directors since the date of the last annual stockholders' meeting due to disagreement with the Company on any matter related to the Company's operations, policies or practices.

The Company is not aware of: (i) any bankruptcy petition filed by or against any business of which such person was a general partner or executive officer either at the time of the bankruptcy or within two (2) years prior to that time; (ii) any conviction by final judgement, including the nature of the offense, in a criminal proceeding, domestic or foreign, or being subject to a pending criminal proceeding, domestic or foreign, excluding traffic violations and other minor offenses; (iii) any of the directors and executive officers being subject to any order, judgement, or decree, not subsequently reversed, suspended or vacated, of any court of competent jurisdiction, domestic or foreign, permanently or temporarily enjoining, barring, suspending or otherwise limiting his involvement in any type of business, securities, commodities or banking activities; and (iv) any of the directors and executive officers being found by a domestic or foreign court of competent jurisdiction (in a civil action), the Commission or comparable foreign body, or a domestic or foreign Exchange or other organized trading market or self-regulatory organization, to have violated a securities or commodities law or regulation, and the judgement has not been reversed, suspended, or vacated, occurring during the past five (5) years up to the latest date that are material to an evaluation of the ability or integrity of any director, any nominee for election as director, executive officer, underwriter or control person of the Company.

Except as described below and other than those disclosed in the Company's Annual Report for 2022, and the Financial Statements as of December 2022, the Company has not had any transaction during the last (2) years in which any Director or Executive Officer or any of their immediate family members had a direct or indirect interest.

For more discussion on Related Party Transactions please see Note 19 of the Financial Statements as of 31 December 2022.

The members of the various committees of the Board of Directors are as follows:

<u>Audit Committee</u>		
Brian N. Edang	-	Chairman
Virgilio B. Villar	-	Member
Fernando Sixto V. Segovia	-	Member

<b>Corporate Governance Committee</b>		
Fernando Sixto V. Segovia	-	Chairman
Maria Patricia Dolor V. Yambing	-	Member

Brian N. Edang

Member

Except as disclosed in Item 6 below, none of the aforementioned Directors and Executive Officers is covered by a special compensatory plan or arrangement, nor do any of them hold any outstanding warrants or options in respect of the Company or its shares.

Certification of Independent Directors are attached hereto as Annexes "B" and "B-1".

The Corporate Secretary's Certificate attesting to the fact that none of the directors and officers of the Company holds any position in any capacity in a any government agency or instrumentally is hereto attached as Annex "C".

#### **Board Performance**

Manuals of the Audit Committee Charter and the Corporate Governance Charter of the Company's Board of Directors can be seen at <u>https://www.medilines.com.ph/corporate-governance/board-committees</u>.

As of date, there is no formal appraisal or assessment process in respect of Board performance, although attendance by directors in board meetings are strictly monitored. Please see attendance of Board Directors attached to this report as Annex "H".

#### Significant Employees

Other than the officers and employees reported, there are no significant employees reported, there are no significant employees expected by the registrant to make significant contribution to the business.

#### **Directors Disclosure on Self-Dealing and Related Party Transactions**

Except as otherwise disclosed in the Annual Report of the Company (SEC Form 17-A) for the year ended December 31, 2022, the Company has not had any transaction (self-dealing or other related party transaction) during the last two (2) years in which any Director or Executive Officer or any of their immediate family members or any of the nominees for election as independent director had a direct or indirect interest.

#### Item 6. Compensation of Directors and Executive Officers

The following are the Company's President and four most highly compensated executive officers for the year ended 31 December 2022:

Rank	Name	Position
1 <sup>st</sup>	Maria Patricia Dolor V. Yambing	Director, President, and CEO
2 <sup>nd</sup>	Daniel C. Zulueta	General Manager
3 <sup>rd</sup>	Luigi E. Gamboa	Business Unit Head
4 <sup>th</sup>	Margarita D. Villarico (Retired December 29, 2022)	Chief Financial Officer
5 <sup>th</sup>	Maria Carina S. Santillan	Supply Chain Manager

The following table identifies and summarizes the aggregate compensation (actual and expected) of the Company's President and the four most highly compensated executive officers of the Company in 2022, 2021, and 2020:

Year	Salaries and Wages (in Php)	Bonus (In Php)	Total (In Php)
2023 Est.	13,200,000	1,000,000	14,100,000
2022	19,126,683	1,311,188	20,437,871
2021	11,449,462	2,207,273	13,656,735
2020	8,634,117	733,682	9,367,799

The Company's By-Laws provide that, by resolution of the Board, each director shall receive a reasonable per diem allowance for his/her attendance at each meeting of the Board. Also provided therein is the compensation of directors which shall not be more than 10% of the net income before tax of the Company during the preceding year, which shall be determined and apportioned among the directors in such manner as the Board may deem proper, subject to the approval of the stockholders representing at least a majority of the outstanding capital stock at a regular or special meeting.

Currently, discussions within the Corporate Governance committee are being held to set the per diem allowance for each attendance in the Company's board meetings.

The following corporate officers of the Company hold shares in the Company as of record date:

Name	Position	No. of Shares
Virgilio B. Villar	Chairman of the Board	1,005,002,800 – direct
Maria Patricia Dolor V. Yambing	President and CEO	319,996,000 - direct

#### Item 7. Independent Public Accountants

The Company is recommending to retain Punongbayan and Araullo (P&A) as its Independent External Auditor with Mr. James Joseph Benjamin J. Araullo as Managing Partner

For 2022 to 2020, Punongbayan and Araullo (P&A) has been engaged by the Board of Directors as Independent External Auditor.

Until 2019, Tagnia, Ortega & Partners, CPAs is the Company's Independent External Auditor.

The Company has not had any disagreements on accounting and financial disclosures with the independent auditors. P&A and Tagnia, Ortega & Partners, CPAs have no shareholders in the Company nor any right, whether legally enforceable or not, to nominate persons or to subscribe to securities issued by the Company.

All independent auditors do not have and will not receive any direct or indirect interest in the Company or in any of its securities (including options, warrants or rights thereof) pursuant to or in connection with the Common Shares.

The foregoing is in accordance with the Code of Ethics for Professional Accounts in the Philippines set by the Board of Accountancy and approved by the Professional Regulation Commission.

Apart from the foregoing audit-related services, the Company's independent auditors have not rendered tax, accounting, compliance, advice, planning and other tax services for the Company within the last two fiscal years.

The 2019 audit of the Company is in compliance with paragraph (3)(b)(iv) of Securities Regulation Code Rule 68, as amended, which provides that the external auditor should be rotated, or the handling partner changed, every five (5) years or earlier.

#### Item 8. Audit Committee's Approval Policies and Procedures

In relation to the audit of the Company's annual financial statements, the Company's Corporate Governance manual provides that the audit committee shall, among other activities, (i) evaluate significant issues reported by the external auditors in relation to the adequacy, efficiency and effectiveness of policies, controls, processes and activities of the Company; (ii) ensure that other non-audit work provided by the external auditors are not in conflict with their functions as external auditors; and (iii) ensure the compliance of the Company with acceptable auditing and accounting standards and regulations.

The Audit Committee of the Company is composed of Mr. Brian N. Edang, *Chairman*, and Mr. Virgilio B. Villar and Mr. Fernando Sixto V. Segovia , *members*.

#### Item 9. Compensation Plans

The Corporation has no employee stock option at the moment.

#### Item 10. Authorization or Issuance of Securities Other than for Exchange

Not applicable.

#### Item 11. Modification or Exchange of Securities

Not applicable.

#### Item 12. Financial and Other Information

- a. The Audited Financial Statement of the Company as of December 31, 2022, including the Company's Statement of Management's Responsibility, are attached hereto as Annex "D"
- b. The Annual Report for the year ended December 31, 2022 is attached as Annex "E".
- c. The Quarterly Report for the period ended March 31, 2023 is attached as Annex "F".

#### Item 13. Mergers, Consolidations, Acquisitions and Similar Matters

Not applicable

#### Item 14. Acquisition or Disposition of Property

In 2021, the Company sold certain condominium unit to a related party under common ownership. The total carrying value of the property and equipment sold amounted to ₱21,819,409 while the gain on sale amount to ₱28,894,879. These condominiums sold in 2021 are all located in the ICON PLAZA, 25<sup>th</sup> St., near corner 5<sup>th</sup> Avenue, Bonifacio Global City, Taguig City, with units: 27D, 27E, 31H, and 19J.

The Company also made several disposals of property and equipment in 2020 and 2019. Proceeds from the disposals in 2020 and 2019 amounted to  $P_{2,156,697}$  and  $P_{223,214}$ , respectively, resulting in a gain from disposals amounting to nil and  $P_{223,214}$  in 2020 and 2019, respectively. Please see Note 316.1 of the December 31, 2022 Financial Statements.

#### Item 15. Restatement of Accounts

Not Applicable

#### D. OTHER MATTERS

#### Item 16. Action with Respect to Reports

The following reports will be submitted for approval by the stockholders:

1. Minutes of the last Annual Meeting of Stockholders held on July 4, 2022, covering the following matters: (i) approval of the President's Report and Annual Report and Approval of the Audited Financial Statements for the year 2021; (ii) ratification of all acts of the Board of Directors and Management since 7 December 2021, ting the first day the Company became Publicly Listed in the Philippine Stock Exchange; (iii) election of the directors and independent directors of the Company for the ensuing fiscal year; (iv) appointment of the external auditor of the Company for the year 2022; (v) and amendment fo the articles of incorporation to change the office address of the Company from 7 Pioneer St. cor. Sheridan St., Brgy. Highway Hills, Mandaluyong City to 3<sup>rd</sup> Flr. Vistamall Hub, C.V. Starr Ave., Pamplona Dos, Las Pinas City.

Minutes of the 2022 Annual Meeting of Stockholders is available at he website of the Company, <u>https://www.medilines.com.ph</u> and is attached to this information statement as Annex "G".

The minutes contain the following information:

- a. A description of the voting and vote tabulation procedures used in the meeting;
- b. A description of the opportunity given to stockholders or members to ask questions and a record of the questions asked and answers given;
- c. The matters discussed and resolutions reached;
- d. A record of the voting results for each agenda item; and
- e. A list of the directors, officers and the percentage of outstanding and voting shares of stockholders who attended and participated in the meeting.

#### Item 17. Matters Not Required to be Submitted

Not Applicable

#### Item 18. Amendment of Charter, Bylaws or Other Documents

#### Not Applicable

#### Item 19. Other Proposed Actions

- 1. Election of the members of the Board of Directors, including the Independent Directors, for the fiscal year 2023.
- 2. Ratification of all acts of the Board of Directors from January 1 to December 31, 2022:

- a) All material resolutions adopted by the Board and duly reported by the Company to the SEC and PSE through the filing of SEC Form 17-C;
- b) All other resolutions adopted by the Board in the ordinary course of business; and
- c) All other acts executed by Management in the exercise of their function sin the regular and ordinary course of business of the Company.
- 3. Appointment of external auditor for the ensuing fiscal year.

#### Item 20. Voting Procedure

#### Manner of Voting

In all items for approval, except in the election of directors, each share of stock entitles its registered owner to one vote.

For the purpose of electing directors, a stockholder may vote such number of his/her shares for as many persons as there are idrectors to be elected or he/she may cumulate said shares and give one candidate as many votes as the number of directors to be elected multiplied by the number of his/her shares shall equal, or he/she may distribute them in the same principle among as many candidates as he/she shall see fit. Considering that the Annual Stockholders' Meeting for the year 2023 will be done via remote communication, voting may only be done in *absentia* or through the submission of a duly executed proxy.

Stockholders as of Record Date who have successfully registered their intention to participate in the annual meeting via remote communication and to vote in *absentia*, duly verified and validated by the Company shall be provided with unique log-in credentials to securely access the voting portal and participate and watch the online meeting of the stockholders of the Company. A stockholder voting electronically in absentia shall be deemed present for purposes of quorum.

The Corporate Secretary and stock transfer agent will be responsible for counting votes based on the number of shares entitled to vote owned by the stockholders who are present or represented by proxies.

#### Voting Requirements

- a) With respect to the election of directors, candidates who received the highest number of votes shall be declared elected.
- b) With respect to the adoption of the Audited Financial Statements for the year ended 31 December 2022, as well as the approval or ratification of the other actions set forth under the heading "Other Proposed Actions" above, the vote of majority of the outstanding capital stock entitled to vote and represented in the meeting is required to approve such matters.

#### Method of Counting Votes

The Corporate Secretary and stock transfer agent will be responsible for counting votes based on the number of shares entitled to vote owned by the stockholders who are present or represented by proxies at the Annual Meeting of the stockholders.

Considering that the Annual Shareholders' Meeting for the year 2023 will be done via remote communication, voting may only be done in *absentia* or through the submission of a duly executed proxy.

All votes received shall be tabulated by the Office of the Corporate Secretary with the assistance of the Company's stock transfer agent. The corporate Secretary shall report the partial results of voting during the meeting. The actual voting results shall be reflected in the minutes of the meeting.

The detailed instructions for participation through remote communication are set forth in Annex "A" to the Notice of Meeting (Agenda Details and Rationale) hereof.

# UPON THE WRITTEN REQUEST OF A STOCKHOLDER, THE COMPANY UNDERTAKES TO FURNISH SAID STOCKHOLDER A COPY OF SEC FORM 17-A FREE OF CHARGE EXCEPT FOR EXHIBITS ATTACHED THERETO WHICH SHALL BE CHARGED AT COST, ANY WRITTED REQUEST FOR A COPY OF SEC FORM 17-A SHALL BE ADDRESSED AS FOLLOWS:

#### MEDILINES DISTRIBUTORS INCORPORATED 3<sup>rd</sup> Floor, Vistamall Hub, C.V. Starr Avenue, Pamplona Dos, Las Piñas City, Philippines Attention: LUIS MELQUIADES P. GARCIA III

#### SIGNATURE PAGE

After reasonable inquiry and to the best of my knowledge and belief, I certify that the information set forth in this report is true, complete and correct. This report is signed in the City of \_\_\_\_\_\_ on \_\_\_\_\_, 20\_\_\_\_\_

#### MEDILINES DISTRIBUTORS INCORPORATED

By:

Vigilio B. Villar VIRGILIO B. VILLAR Chairman of the Board

#### ANNEX B

#### **CERTIFICATION OF INDEPENDENT DIRECTOR**

I, BRIAN N. EDANG. Filipino of legal age and a resident of

after having been duly sworn to in accordance with law do here by

declare that:

- 1. I am a nominee for independent director of MEDILINES DISTRIBUTORS, INC. and have been its independent director since AUGUST 20, 2021.
- 2. I am affiliated with the following companies or organizations:

<b>COMPANY/ORGANIZATION</b>	POSITION/RELATIONSHIP	PERIOD OF SERVICE
Vista Land & Lifescapes, Inc	Chief Financial Officer	3 years – present
Vista Land & Lifescapes, Inc.	Head Investor Relations	7 years – present
Vistamalls, Inc.	Chief Financial Officer	3 years – present
Vistamalls, Inc.	President	7 years- present
Camella Homes	Director and Treasurer	3 years
Communities Philippines, Inc.	Director and Treasurer	3 years
Crown Asia Properties, Inc.	Director and Treasurer	3 years
Brittany Corporation	Director and Treasurer	3 years
Vista Residences, Inc.	Director and Treasurer	3 years
Powersource Phils. Development Corp.	Director	3 years
Buena Providades Inc. Group of Companies	Director	3 years

- I possess all the qualifications and none of the disqualifications to serve as an Independent Director of MEDILINES DISTRIBUTORS, INC., as provided for in Section 38 of the Securities Regulation Code, its Implementing Rules and Regulations and other SEC issuances.
- 4. I am not related to the following director/officer/substantial shareholder of **MEDILINES DISTRIBUTORS**, **INC.**, other than the relationship provided under Rule 38.2.3 of the Securities Regulation Code.
- 5. To the best of my knowledge, I am not the subject of any pending criminal or administrative investigation or proceeding.
- I shall faithfully and diligently comply with my duties and responsibilities as independent director under the Securities Regulation Code and its Implementing Rules and Regulations, Code of Corporate Governance and other SEC issuances.
- 7. I shall inform the Corporate Secretary of MEDILINES DISTRIBUTORS, INC. of any changes in the abovementioned information within five days from its occurrence.

Done, this	day of	CITY OF MANILA	fr.
			BRIAN N. EDANG
		Signature Page as Follows	

SUBSCRIBED AND SWORN to before me this \_\_\_\_\_\_ day of personally appeared before me and exhibited to me his/her PASSPORT No. 14 December 2018.

CITY OF MANILA issued at on

Doc. No. Page No. Book No. Series of

2023

ATTY. HENRY DANILA NOTARY PUBLIC CITY OF MANILA APPOINTMENT 097/12/31/2023 MANILA 5A IBP NO. 281139 / 01/03/2023 PTR N. 0861145 / 01/03/2023 ROLL NO. 29679, TIN NO. 172-528-620 MCLE COMP. NO. VII-0000165 VALID UNTIL APRIL 14, 2025 15 1411 TAYUMAN ST., STA. CRUZ, MANILA

#### ANNEX B-1

#### CERTIFICATION OF INDEPENDENT DIRECTOR

I. FERNANDO SIXTO V. SEGOVIA, Filipino of legal age and a resident of

been duly sworn to in accordance with law do here by acciare that:

after having

- 1. I am a nominee for independent director of MEDILINES DISTRIBUTORS, INC. and have been its independent director since AUGUST 20, 2021.
- 2. I am affiliated with the following companies or organizations:

COMPANY/ORGANIZATION	POSITION/RELATIONSHIP	PERIOD OF SERVICE
Pascual Total Health, Inc.	Managing Director	
Exeltis Pharma	General Manager	4 years – present
Novartis Healthcare	Sales & Marketing Director	l year
InterMed Marketing Philippines	President	l year
Bristol Myers Squibb	Marketing Director	7 years
Pfizer Philippines	Associate Marketing Director	2 years
Seville Pharmaceuticals	President	4 years
ADP Pharma	Senior Vice President	7 years
	Senior vice President	4 years

- I possess all the qualifications and none of the disqualifications to serve as an Independent Director of MEDILINES DISTRIBUTORS, INC., as provided for in Section 38 of the Securities Regulation Code, its Implementing Rules and Regulations and other SEC issuances.
- 4. I am not related to the following director/officer/substantial shareholder of **MEDILINES DISTRIBUTORS**, **INC.**, other than the relationship provided under Rule 38.2.3 of the Securities Regulation Code.
- 5. To the best of my knowledge, I am not the subject of any pending criminal or administrative investigation or proceeding.
- I shall faithfully and diligently comply with my duties and responsibilities as independent director under the Securities Regulation Code and its Implementing Rules and Regulations, Code of Corporate Governance and other SEC issuances.
- 7. I shall inform the Corporate Secretary of **MEDILINES DISTRIBUTORS**, INC. of any changes in the abovementioned information within five days from its occurrence.

Done, this \_\_\_\_\_ day of \_\_\_\_\_, at \_\_\_\_.

FERNA IXTO V. SEGOVIA

Signature Page Follows

SUBSCRIBED AND SWORN to before me this \_\_\_\_\_\_ MAY 19 2023 CITY OF MANILA personally appeared before me and exhibited to me his/her PASSPORT No. P4761125A issued at DFA Manila on 18 October 2017.

Doc. No. Page No. Book No. Series of



ATTY. HENR Z NOTARY PUBLIC CITY OF MANILA

APPOINTMENT 097/12/31/2023 MANILA IBP NO. 181139 / 01/03/2023 PTR N. 0861145 / 01/03/2023 ROLL NO. 29679, TIN NO. 172-528-620 MCLE COMP. NO. VII-0000165 VALID UNTIL APRIL 14, 2025 13 1411 TAYUMAN ST., STA. CRUZ, MANILA

#### ANNEX C

#### CERTIFICATION

I, DANIEL C. ZULUETA, Filipino, of legal age, and with office address at 3<sup>rd</sup> Floor, Vistamall Hub, C.V. Starr Avenue, Pamplona Dos, Las Piñas City, after having been duly sworn in accordance with law, do hereby declare that:

- I am the Corporate Secretary of MEDILINES DISTRIBUTORS, INC., a domestic corporation organized an established under the laws of the Republic of the Philippines, with business address at 3<sup>rd</sup> Floor, Vistamall Hub, C.V. Starr Avenue, Pamplona Dos, Las Piñas City;
- The incumbent members of the Board of Directors and the Officers of MEDILINES DISTRIBUTORS, INC. are as follows:

Name	Board of Directors	Officer/Position
Virgilio B. Villar	Chairman of the Board	Officer/T ostition
Maria Theresa V. Villar	Director	
Maria Patricia Dolor V. Yambing	Director	President and CEO
Gerardo J. Guerrero	Director	r resident and CEO
Norman K. Macapagal	Director	
Brian N. Edang	Director	
Fernando Sixto V. Segovia	Director	
Maria Carmela D. Ochoa		CFO
Daniel C. Zulueta		Corporate Secretary
Luis Melquiades P. Garcia III		Treasurer and Investor Relations Officer

 None of the incumbent directors and executive officers of MEDILINES DISTRIBUTORS, INC. are connected to or affiliated with any government agency, government office, government owned and controlled corporation or instrumentality of the Republic of the Philippines.

DANIEL C. ZULUETA Corporate Secretary

SUBSCRIBED AND SWORN to before me this \_\_\_\_\_\_ day of \_\_\_\_\_\_ at \_\_\_\_\_, affiant on 04 January 2019.

Doc. No. Page No. Book No. Series of




ATT Y. HENRY D NOTARY PUBLIC CITY OF MANILA APPOINTMENT 097/12/31/2023 MANILA IBP NO. 181139 / 01/03/2023

PTR N. 0861145 / 01/03/2023 ROLL NO. 29679, TIN NO. 172-528-620 MCLE COMP. NO. VII-0000165 VALID UNTIL APRIL 14, 2023 (15) 1411 TAYUMAN ST., STA. CRUZ, MANILA ANNEX D

# COVER SHEET

AUDITED FINANCIAL STATEMENTS



Note: In case of death, resignation or cessation of office of the officer designated as contact person, such incident shall be reported to the Commission within thirty (30) calendar days from the occurrence thereof with information and complete contact details of the new contact person designa

#### SECURITIES AND EXCHANGE COMMISSION SEC FORM 17 – A

#### ANNUAL REPORT PURSUANT TO SECTION 17 OF THE SECURITIES REGULATION CODE AND SECTION 141 OF CORPORATION CODE OF THE PHILIPPINES

- 1. For the fiscal year ended **December 31, 2022**
- 2. SEC Identification No. CS200251064
- 3. BIR Tax Identification No. 219075614000
- 4. Exact name of the registrant as specified in its charter MEDILINES DISTRIBUTORS INCORPORATED
- 5. <u>Philippines</u> Province, Country or other jurisdiction of Incorporation or organization

6. \_\_\_\_(SEC use only) Industry Classification Code:

- 7. <u>3<sup>rd</sup> Floor, Vistamall Hub, C.V. Starr Avenue, Pamplona Dos, Las Piñas City</u> Address of principal office
- 8. (+632)7747-1076/(+632)8519-2012 Registrant's telephone number, including area code
- 9. <u>7 Pioneer St. cor. Sheridan St., Brgy. Highway Hills, Mandaluyong City</u> Former name, former address, and former fiscal year, if changed since last year
- 10. Securities registered pursuant to Section 4 and 8 of the RSA

Title of Each Class	Number of Shares of Common Stock and Amount
Outstanding	of Debt Outstanding
Common Shares	2,750,000,800

11. Are any or all of these securities listened on the Philippine Stock Exchange?

Yes [ x ] No [ ]

- 12. Check weather the registrant:
  - a. Has filed all reports to be filed by Section 11 of the Revised Securities Act (RSA) and RSA Rule 11(1)-1 thereunder and Sections 26 and 141 of the Corporation Code of the Philippines during the preceding 12 months (or for such shorter period that the registrant was required to file such reports): Yes [x]No []
  - b. Has been subject to such filing requirements for the past 90 days Yes [x]No []
- 13. State the aggregate market value of the voting stock held by non-affiliates of the registrant The aggregate market value as of the voting stock held by non-affiliate is about Php572.6 million, based on the stock price of Medilines Distributors Incorporated as of 31 December 2022.

#### TABLE OF CONTENTS

PART 1- BUSINESS AND GENERAL INFORMATION	1
Item 1. Business	1
Item 2. Strengths and Strategies	2
Item 3. Business Operations	9
Item 4. Sales and Marketing 1	15
Item 5. Inventory Management 1	16
Item 6. Information Technology Systems 1	16
	16
	17
Item 9. Human Resources	17
Item 10. Intellectual Property 1	17
Item 11. Insurance 1	18
Item 12. Material Contracts 1	18
Item 13. Effect of Existing or Probable Governmental Regulations 1	19
	19
Item 15. Risk Relating to the Philippines	34
Item 16. Legal Proceedings 3	37
	38
	38
1	49
$\mathcal{O}$	50
Item 20. Results of Operations 5	51
PART 3 – CONTROL AND COMPENSATION INFORMATION	51

#### PART 1 – BUSINESS AND GENERAL INFORMATION

#### BUSINESS

**Medilines Distributors, Inc.**, incorporated on July 12, 2002, is an essential distributor of critical medical equipment to public and private healthcare facilities across the Philippines – products such as linear accelerators for cancer treatment, dialysis machines for treatment of kidney diseases, and imaging machines such as CT scans, x-rays, and MRI's, from world leading principals such as B. Braun (Germany), Siemens Healthineers (Germany), and Varian (USA). Our portfolio primarily caters to the leading categories of specialized medicine in the Philippines. These categories, in turn, address some of the top causes of mortality among Filipinos – cardiovascular diseases, cancer, chronic obstructive pulmonary disease, diabetes, pneumonia, and tuberculosis.

The Company is focused on three core categories: diagnostics imaging, dialysis, and cancer therapy. These three categories were carefully selected over years of experience to ensure that the company sustains growth over the long term. With the offering of world class products in these categories, the Company has gained the trust of customers in both the private and public health sectors.

The Company's customers are primarily the Philippine Government through the Department of Health and Local Government Units, and private health care facilities such as, among others, hospitals, clinics, and diagnostic centers. As of December 31, 2022, the customer mix, in terms of revenue, are 93% public and 7% private. Public customers include the Department of Health, Lung Center of the Philippines, East Avenue Medical Center, and Cotabato Regional Medical Center. The private sector customers include Sacred Heart Medical Center, Lanang Premiere Doctors Hospital, Ortigas Hospital and Healthcare, and La Union Medical Center.

The Company has a proven track record of growing its business. For the years ended December 31, 2019, to December 31, 2022, consolidated revenues grew from  $\mathbb{P}1,334$  million to  $\mathbb{P}1,965$  million which translates to a CAGR of 14%. Net income likewise recorded strong growth, climbing from  $\mathbb{P}66$  million to  $\mathbb{P}192$  million during the same period which translates to a CAGR of 42%.

#### STRENGTHS AND STRATEGIES

#### Strengths

#### Well-position in a large, attractive and growing Philippine healthcare industry

Medilines is strategically positioned in its chosen categories of imaging, dialysis, and cancer therapy. The Company's market dominance positions it to capture the continued growth in the healthcare industry that is driven by a large and aging population, additional investments that are expected to be made in compliance with the Universal Healthcare Law ("UHC Law"), public-private partnership aimed at developing the public healthcare sector, a steady stream of financial aids from international health organizations, the thrust to modernize hospitals and the increase in Philippine Health Insurance Corporation ("PhilHealth") coverage to 100% of the population by 2022 among many other growth drivers.

Majority of additional funding for the Philippine healthcare industry nowadays is aimed at the achievement of the target of the UHC Law which aims to ensure that every Filipino family is within reach of a professional health provider capable of meeting their primary health needs. This is expected to lead to local health facilities being upgraded and public medical equipment being provided and/or modernized, among others. In 2021 alone, UHC Law has an identified source of funding amounting to over ₱209 billion for its implementation.

Meanwhile, according to an independent study conducted by Ken Research, hospital expenditures are expected to reach ₱668.9 billion in 2025 from ₱219.3 billion in 2020, translating to a CAGR of 9.8%. This will drive higher capital expenditures on medical equipment as the number of hospitals in the Philippines is expected to grow from 1,384 as of June 2021 to 1,558 hospitals in 2025. Further, private hospital expenditure is expected to increase as corporate tax reforms (which aim to cut the level of corporate tax from 30% to 20% over 10 years from 2021), he ASEAN Medical Device Directive (which aims to establishing an internationally aligned regulatory system for

medical devices, thereby driving up standards for these devices), the continuation of the UHC Law, and other programs come into play in attracting investments from the private sector in the coming years.

In addition to government budgets, a steady stream of financial aid from international health sectors also contribute to the total expenditure in the Philippine healthcare. During the COVID-19 pandemic alone, the Philippines received aid from several countries and territories, including the United States, Singapore, Taiwan, China, and Japan, among others. Aid was given either in cash or in kind, such as personal protective equipment for health workers, face masks, and other medical supplies and equipment.

On rare occasions, such as the COVID-19 pandemic, abrupt growth in demand for healthcare products occur. Demand for the Company's product lineup increased recently as its diagnostic imaging and dialysis equipment are used in the detection and treatment of COVID-19 and related complications.

The Company's market dominance, especially in the fast-growing dialysis and cancer treatment medical equipment segments which are expected to grow by 18% annual until 2025 according to Ken Research, and track record of success in implementing big ticket projects position us to capture the industry's growth.

The Company will continue to leverage its track record of completed projects with the DOH and the on-the-ground presence of its highly skilled sales team to capture the market's growth. Medilines also has access to financial resources that are necessary to operate in capital-intensive industry which will enable the Company to further expand and benefit from the growth of the Philippine healthcare industry.

# Broad portfolio of core critical medical equipment to address the need of public and private healthcare facilities across the Philippines.

The Company has a broad portfolio from world renowned brands that are critical in serving the needs of public and private healthcare facilities which allows us to capture larger base of healthcare institutions. The Company's three categories of specialized medicine – diagnostic imaging, dialysis, and cancer therapy – represent some of the categories in healthcare that are experiencing growing demand in the country.

Imaging equipment, such as a CT scan, MRI, and other machines that support early and precise diagnosis, less initiative therapy, and solid aftercare, remains to be necessary capital expenditure ("CAPEX") for hospitals. These are even more vital in the Philippines as its top three causes of mortality include cardiovascular disease, cancer, and pneumonia, all of which can be detected and monitored by these machines. The presence of imaging equipment is required for hospitals applying for a license to operate from the DOH. For university hospitals, an MRI is required to be a certified teaching hospital. The rise in new hospitals and expansions all over the country has cause a growth in the need for imaging equipment, with some major hospitals opting to purchase their second or third equipment.

Meanwhile, the prevalence of dialysis in the Philippines has risen. Chronic kidney disease is the 7<sup>th</sup> leading cause of death among Filipinos. The growth in kidney diseases is further driven by the increasing prevalence of diabetes in the country, wherein approximately 20% to 30% of people with diabetes develop kidney disease. Moreover, in February 2019, President Rodrigo Duterte signed the Universal Health Care Bill into law, ushering in massive reforms in the Philippine health sector. This includes increasing PhilHealth's dialysis coverage from 90 to 120 sessions per year. Today, the dialysis coverage has been further increased to 144 sessions per year. Since most patients undergo dialysis treatments two to three times a week, this rise in coverage represents almost, if not all, of an average patient's required dialysis centers and expansion of existing centers nationwide have created a boom in demand for dialysis machines and related products in recent years.

Finally, cancer remains to be a national health priority, being the country's third leading cause of morbidity and mortality. The National Cancer Prevention and Control Action Plan ("NCPCAP") of the National Cancer Control Committee ("NCCC") seeks to address this through the establishment of a National Cancer Center and strategic satellite cancer centers all over the country. Today, cancer centers needing linear accelerators are being built in major cities nationwide. Finally, Medilines sought to distribute cancer therapy equipment as cancer remains to be a national health priority, being the country's third leading cause of morbidity and mortality. Investments in equipment and other related infrastructure in the short term for this category will be driven by the NCPCAP 2015 – 2020 of the NCCC.

Part of the plan is the establishment of a National Cancer Center and Strategic Satellite Cancer Centers nationwide which would entail significant expenditures on equipment that the Company can bid for.

# Strong sales and marketing capabilities with long-standing relationships with key accounts in both the private and public sectors

Medilines' strong sales and marketing capabilities have been relied on by multinational principals since its inception to reach key accounts that they themselves are unable to penetrate due to various reasons including the complexity of the bureaucratic environment. Through the Company's extensive customer relationship in both the private and public sectors of the industry, it is able to help principals navigate the respective procurement processes and to tailor-fit marketing strategies each account.

Medilines serve the gap in the market by opening to multinational principals highly profitable accounts that they are unable to penetrate for various reasons.

First, Medilines has time-tested familiarity with the public procurement process, added to the fact that Filipino companies are also given preference in the selection of suppliers. The bureaucratic environment in the Philippines can be very complex. Public tenders have numerous legal requirements, which include bidders to submit eligibility documents such as SEC Registration, Mayor's Permit, Tax Clearance, Audited Financial Statement, Net Financial Contracting Capacity ("NFCC"), Single Largest Completed Contracts ("SLCC"), List of Similar Completed Projects ("LSCP"), and other technical and financial documents. By computing for NFCC – computed as [(Current assets minus current liabilities) x (15)] minus the value of all outstanding or uncompleted portions of the projects under ongoing contracts, including awarded contracts yet to be started, coinciding with the contract to bid – the bidding, especially for capital intensive equipment, naturally discourages smaller players. By providing the SLCC, the bidding further discourages companies with no experience of completing large projects from joining. By providing a list of similar completed projects, the bidding furthermore filters out companies with no experience of completing similar projects from joining. In government biddings, track record matters. Medilines has well-tried understanding of the bidding and tender process after years of joining numerous tenders. The Company's long history of delivering on large requirements in won bids has places it in a unique position as one of very few qualified bidders for big ticket projects. Because of these, the Company have become a preferred distributor of all its Principals for government accounts.

Second, Medilines has a better understanding of the market because of the Company's wide network of key opinion leaders and end users in both public and private hospitals. Relationship selling is ingrained in the Company's culture as one of the key ingredients to success. The Company's management and sales team have extensive customer relationships in the Philippine healthcare industry, with the ability to tailor-fit marketing strategies, providing a significant barrier to entery for competitors who will come late into the game.

Third, Medilines has an established widespread geographical footprint. The logistical chains in the Philippines can be complicated considering that the Philippines is one of the world's largest archipelago nations. The presence of various equipment from Medilines all over the country and the continuous after sales services it supports for these devices further strengthen the Company's relationship, increase familiarity, and deepen the Company's expert image with its customers.

All this have resulted to long-standing partnerships with key accounts, Medilines' biggest customer is the DOH as its Health Facilities Enhancement Program ("HFEP") budget remains to be the biggest budget allocation for the purchase of medical devices in the country year on year. The DOH also approves budget for the procurement of equipment directly by DOH hospitals. These hospitals conduct their own bidding. Some of the major customers supplied by the Company in the past three years (2018 – 2020) include government hospitals that are the biggest in their respective areas. The most recent major projects per product line which the Company have won via public tenders include:

- 1. The supply, delivery, installation, testing, and commissioning of 110 units of brand-new Hemodialysis devices;
- 2. The supply and delivery of 11 sets of brand-new Linear Accelerators with CT Simulator;

- 3. The design, build, supply, delivery, installation, and commissioning of 2 sets of Medical Cyclotron and PET CT Scanner and 2 sets of Hybrid SPECT CT System;
- 4. The supply, delivery, installation, and commissioning of Digital Mobile X-ray Systems; and
- 5. The procurement of 64 Slices Dual Energy City Scanner Systems.

The Company also have relationships with private hospitals which contribute 7% of Medilines' topline for the year ended December 31, 2023. Medilines' customers in the private sector consists of the biggest tertiary private hospitals or groups of hospitals in the country. The top private customers of Medilines include:

- 1. Sacred Heart Medical Center in Pampanga, the biggest cancer center in North and Central Luzon;
- 2. Lanang Premiere Doctors Hospital, the newest ultra-modern hospital in Davao;
- 3. Ortigas Hospital and Healthcare Inc.; and
- 4. La Union Medical Center

Medilines also has long-standing relationships with some of the country's biggest chains of private hospitals – Metro Pacific Hospitals Holdings Inc. and St. Luke's Medical Center – who have purchased numerous devices from the Company in the past.

Majority of the Company's top public and private customers have been partners of Medilines since 2015. It was during this time when Medilines just started participating in big projects involving diagnostic imaging and cancer therapy equipment.

#### Strategic partnerships with principals that are market leaders in their respective categories.

The Company believes that all Filipinos deserve access to healthcare facilities with world-class medical equipment. This drives Medilines to strategically partner with principals that are market leaders in their respective categories.

B. Braun is a German medical and pharmaceutical device company which was founded in 1839 with its headquarters in Melsungen, Germany. B. Braun has more than 5,000 different products for healthcare, around 95% of which are manufactured by the company. B. Braun, through its B. Braun Avitum Division, is one of the world's leading providers of products and services for people with chronic and acute kidney failure. The Avitum Division began its dialysis center operations in the Philippines in June 1989. Since then, B. Braun Avitum has been one of the top and most reliable brand of dialysis supplies and equipment in the country. Their product portfolio in renal care includes dialysis machines and consumables consisting of dialyzers, bloodline systems, concentrates, fluid filter, cannula, and catheter. Medilines has been partners with B. Braun Philippines, distributing their dialysis products and other disposables since the day it was founded in 2002.

Siemens is the world market leader in diagnostic imaging with a 120-year track record of industry firsts and 18,500 patents globally. Siemens' Healthcare Division is now known as Siemens Healthineers, having been rebranded last 2016. Siemens Healthineers is part of Siemens AG, a German multinational conglomerate corporation headquartered in Munich and the largest industrial manufacturing company in Europe. In relation to its partnership with Medilines, the company manufactures equipment in Diagnostic Imaging (CT Scan, Fluoroscopy, MRI, Mammography, and X-Ray), Advanced Therapy (C-Arm, Cathlab, and Robotics), and Molecular Imaging (PET CT and SPECT CT). Medilines has nationwide authorized distributorship of their medical devices in Diagnostic Imaging, Advanced Therapy, and Molecular Imaging. Medilines has been partners with Siemens Philippines since 2016.

Varian Medical Systems is an American radiation oncology treatment and software maker based in Palo Alto, California. It has over 70 years of pioneering history in advanced cancer-fighting tools. Their medical devices including Linear Accelerators and software for treating cancer and other medical conditions with radiotherapy, radiosurgery, proton therapy, and brachytherapy. Medilines has been partners with Varian Medical Systems since 2016, through Varian's partnership with Siemens.

The Company's long-standing relationship with these global industry leaders will continue to strengthen its market position in the medical equipment distribution space in the Philippines.

## Established operational expertise in the implementation of highly specialized and high value medical equipment projects.

The Company's operational expertise is developed through thorough knowhow and compliance with regulations, efficiency in logistics chain and effectiveness in sales and marketing.

As part of the healthcare industry, the products and the processes that the Company is engaged in are highly regulated. A Certificate of Product Registration or Certificate of Exemption is required per product. For first time installation of highly specialized equipment like CT Scans, a performance test must be completed with the FDA in attendance. A passing mark is needed for FDA to grant the hospital a License to Operate the machine. The Company's warehouse must possess a fire safety and sanitation permit, among others. The various permits and licenses that players need to secure on top of the general knowledge of the intricacies of the industry becomes a significant barrier to entry to potential competitors.

With products trading on value rather than volume, the Company have designed its business to be as lean as possible with its procurement only being triggered by purchase orders under normal circumstances. The Company also employs a direct-to-site delivery model where procured products are delivered to the client straight from the supplier; moreover, we have centralized business IT system through Microsoft Dynamics 365 Business Central which digitally records and monitors the Company's inventory management processes.

Therefore, the primary concern is on the logistics of bringing the equipment from the local sales offices of principals up to the delivery and installation of the equipment in hospitals nationwide. For deliveries within Metro Manila and nearby provinces, the Company utilizes its own trucks and vans, while for deliveries to Visayas and Mindanao, Medilines partner with trusted third-party logistics providers on a per project basis.

Even though the principals import the products the Company sell, the Company still acquired an importation permit to provide it to be flexible to source additional or alternative products from other countries. The Company is then assisted by a licensed brokerage firm that facilities customs clearance and various importation-related activities. All products are stored in a leased warehouse space. An overflow warehouse is available if needed. The Company's warehouses are compliant with the necessary permits. The Company's trucks and vans deliver smaller third-party items to areas within Metro Manila and nearby provinces. The Company works with third-party logistic providers for deliveries to farther areas on a per project basis. Installation service, warranty, and maintenance are covered by the principals, but are coordinated through Medilines.

The necessary third-party small items that the Company bundles with the equipment as part of the specification of each client are stored and packed in its own warehouse that is strategically located near the origin points of the main equipment. This point is important as the Company's clients purchase products as configured and modified based on their own specific requirements rather than off the shelf. Thus, selling to customers require specialized knowledge and training that are not easily accessible, providing a significant barrier to entry to competitors.

The highly specialized equipment that the Company sell cannot simply be bought off the shelf. To become an effective distributor, one must be equipped with technical and clinical knowledge to be able to market, sell, install, and maintain these products in such a way that is compliant with international standards. For Linear Accelerators, the Company is the only one with this kind of experience. Medilines' team of sales and product specialist are led by business heads who have years-long experience in their respective fields. The Company's team is trained by our principals through live or online workshops and on the field.

Over the years of continued profitability, the Company has been able to build up a substantial war chest that enables it to fund its own projects that are capital-intensive in nature. This is a significant advantage, especially for participating in government projects that typically have long payment periods. Moreover, the year-on-year increase in the Company's working capital becomes a positive feedback loop with the size of the projects that it can participate in.

#### Demonstrated record of significant growth and profitability

The Company has a proven track record of growing its business. For the years ended December 31, 2019, to December 31, 2022, consolidated revenues grew from P1,334 million to P1,965 million which translates to a CAGR of 14%. Net income likewise recorded strong growth, climbing from P66 million to P192 million during the same period which translates to a CAGR of 42%. The Company's growth momentum was boosted further by the increase in the demand for life-saving equipment.

The growth in revenues is driven by the cancer therapy category via Varian Linear Accelerator – one of the higherpriced equipment in Medilines' portfolio, often packaged with infrastructure development, contributing 59.13% of net sales as of December 31, 2022. Meanwhile, the growth in profit is driven by the dialysis category via B. Braun dialysis machines – one of the equipment in Medilines' portfolio that show relatively higher profits and good sales volume, contributing % of net sales as of December 31, 2022.

The Company has a demonstrated ability to sell products that require high CAPEX as evidenced by its topline growth. 83.86% of products sold by Medilines consist of equipment. The Company's growth in revenues for the past four years, with a CAGR of 14%, is driven by the Cancer Therapy Category, which is comprised of the higher-priced equipment in its portfolio, often packaged with infrastructure development.

The Company's stable margins are a testament to its ability to maintain a good product mix and to control cost centers. The growth in profit for the past three years is driven by the Dialysis Category, which consists of products in the portfolio with higher margins and sales volume. Meanwhile, the Company has developed an efficient and streamlined supply chain model.

To further establish sustainable revenue and profit growth, the strategy of Medilines includes beefing up resources to sell more products with higher turnover and higher profits, starting with the consumables that complement its equipment, while keeping the Company's operations streamlined and efficient.

#### Experienced and founder-led management team with extensive knowledge in the Philippine Healthcare Industry

Medilines is composed of an experienced management team, headed by founder and chairman Virgilio B. Villar. He has over 34 years of management experience in the medical industry, having been the Managing Director of B. Braun Medical Supplies, Inc. for 21 years. Since then, Mr. Villar has transformed Medilines to a leading distributor of medical equipment in the Philippines by partnering with world-renowned principals and leading brands in healthcare. Mr. Villar's vast network in the industry, as well as his hands-on knowledge about the medical practices and devices related to Medilines' chosen specialties, are some of the key ingredients to the success of Medilines.

Under Mr. Villar is a team of managers with varying degrees of notable experiences in their respective fields. President, Patricia Yambing, has more than 15 years of experience in Sales and Marketing, with over five years of experience in the medical industry as Business Unit Head of Asya Medika. Chief Finance Officer, Maria Carmela Ochoa, has over 18 years of experience in senior finance and auditor positions. General Manager, Daniel Zulueta, has over 18 years of experience in Sales and Operations in Dialysis, having worked in B. Braun Medical Supplies, Inc. for eight years before becoming Operations Manager of the Philippine Renal Care. Business Unit Head for Imaging, Luigi Gamboa, has over 10 years of experience in Sales & Marketing for Imaging from various Companies. Information Technology Manager, Emmanuel Gemzon, has over 20 years of experience in IT – 17 of which are in the medical field.

The Company continues to leverage on its management team's extensive knowledge in the healthcare industry to grow its profitability and further strengthen its market position.

#### Strategies

#### Continue to join big ticket projects in both public and private hospitals.

Medilines will continue to utilize its strategic partnership with the DOH, the Company's largest customer, and major hospitals and other medical institutions in the public and private sectors. Medilines believe that the demand from these existing key accounts is poised for further growth primarily on the back of the UHC Law which, in 2021 alone, has an identified source of funding amounting to over ₱209 billion for its further implementation.

Medilines is in a well position to capture the additional CAPEX requirements of the department for this endeavor. In public biddings, the Company will leverage on its existing eligibility requirements as described in RA 9184 Government Procurement Reform Act to its advantage, such as tender specifications, list of completed similar projects, SLC, and NFCC, as only very few players in the industry can meet these requirements.

The Company will also use its established presence and proven experience in government projects to further its sales to private hospital customers. Medilines anticipate an increase in the volume of requirements for these accounts, particularly in imaging, dialysis, and cancer therapy amidst the ongoing pandemic, support by the drive to comply with the ASEAN Medical Device Directive and the cash boost provided by the CREATE law.

#### Develop customer base in fast-growing and underpenetrated markets across the Philippines.

Medilines will conduct targeted deployment of sales representatives in other major areas in the country where it is not yet present to gain trust and develop relationship with new customers. To utilize its resources efficiently, the Company will focus on geographical areas that are highly urbanized and that have high spending power when it comes to medical equipment such as Baguio, Pampanga, Bacolod, Iloilo, and General Santos.

Factors driving the decentralization of healthcare services include the ongoing establishment of National Cancer Center and Strategic Satellite Cancer Centers nationwide pursuant to the NCPCAP for cancer therapy equipment. Meanwhile, the procurement touchpoints of dialysis machines are expected to widen as mentioned with PhilHealth increasing the approved benefit claims for hemodialysis services from 90 to 120 sessions last 2019, and now up to a maximum of 144 session for CY 2021, which increases the incentive for private firms to invest on putting up dialysis centers.

There are only a handful of medical equipment distributors that have nationwide coverage and is currently limited to urban areas. As of December 31, 2022, there are 1,384 hospitals across the Philippines, most of which are concentrated in Region IV-A (CALABARZON), Central Luzon, and National Capital Region. In the near future, it is anticipated that other regions such as Autonomous Region in Muslim Mindanao, Cordillera Administrative Region, Mindoro, Marinduque, Romblon, Palawan, South Cotabato, Cotabato, Sultan Kudarat, Sarangani, General Santos Region, and CARAGA region will have high growth rate in terms of opening up new hospitals during the period by 2025.

Together with the growing demand for healthcare outside the urban regions, the Company believes these underserved markets provide good opportunity for the Company to broaden its market reach and further deepen its market presence. Medilines will ensure that its products and services would be available in the next growth cities in the same manner that it has established sales representatives and sub-dealers in Metro Manila, Cebu City, Davao City, and Zamboanga City.

#### Expand into the consumables segment of our core product categories for margin efficiency.

The Company's vision is to become a one-stop shop for its customers by expanding its product portfolio to include products such as consumables and accessories that are used in its core categories. Consumables are low-priced products but offer higher turnover and higher margins compared with its existing line up of medical devices. Gross margin for this segment averages from 40% to 50%, higher than that of the medical equipment segment at 20% to 30%. As these consumables are low-value items, the ideal target market is the large healthcare institutions to sustain larger order volumes. The Company aims to leverage on its long-standing relationships with the public and private healthcare institutions in order to create a cross-selling opportunity with the objective of maximizing revenue from its existing customer base.

With Medilines having a strong presence in the market through the nationwide installation of its equipment during the previous years, a push for product expansion via the consumables related to these same specialized machines becomes clearly obtainable yet highly rewarding; especially since consumables have higher turnover and higher profit margins compared to large-CAPEX machines.

Dialysis alone has over 20 consumables used per dialysis session, most of which are one-time use. Examples of the main consumables used in dialysis are:

- Dialyzer: an artificial kidney usually composed of hollow fiber which is connected to a dialysis machine to eliminate waste products from the blood and remove excess fluids from the bloodstream.
- AV Fistula: a surgically created connection of an artery to a vein. An AV Fistula is how patients are connected to a dialysis machine.
- Fistula Needles: two needles are inserted into the AV Fistula one to remove the blood and send it to the machines, where it is filtered; the other to return the purified blood back into the body.
- Bloodline Tubing: transports blood throughout the dialysis process.
- Dialysate: the fluid and solutes in a dialysis process used to draw out toxins from the bloodstream.

Some of these consumables are brand-specific or dedicated only to their respective brand of machines, which means that the previously installed machines of Medilines may become an automatic captured market. Moreover, as the Company facilitates the regular maintenance of the machines that we sell, its relationships are continuing with each client even after post-purchase. Medilines will transform this regular communication towards marketing opportunities for its representatives to sell related products.

The other consumables which are universal or not brand specific can then be strategically used to penetrate new markets to capture competitors' market shares. They will provide the runway for future growth as the total size of the medical consumables segment is projected to grow to  $\mathbb{P}45.1$  billion in 2025, which translates to a CAGR of 8.8%.

#### Continue to streamline logistic systems.

Medilines will continue to invest in efficiency-enhancing technologies and cost-saving infrastructures to further streamline the Company's logistic processes.

To enhance the design further, the Company believes in the automation of as many elements in the logistics workflow as possible to minimize inefficiencies by reducing manual interference and eliminating human error. The Company is currently implementing various modern tools that can fit into the Company's current system, smart weighing scales that integrate with warehouse management systems and track inventory to barcode systems and to other business process and communication software that provides real-time updates for any aspect of goods movement. The Company has recently adopted an advanced IT system for purchasing, inventory management, and delivery. Medilines will configure its current system to accommodate its foray into the distribution of consumables and accessories.

Finally, since transportation is one major expense in logistics, the Company is carefully assessing investing in provincial warehouse locations where it would be advantageous to do so from a cost perspective. This also takes into consideration the anticipated increase in the volume turnover when the Company increases its volume in consumables. Thus, in selecting areas for warehousing, the Company also factors in which category of consumables business will experience a significant growth and in which geographical areas.

#### Venture into other high-profit healthcare categories in the long-run

Medilines plans to venture to other growing specialized healthcare markets to position themselves for sustainable growth in the long-term. The Company will further expand in due course in other fast-growing healthcare categories to consolidate its market position. Examples of these promising markets include laboratory and pharmaceuticals,

which are huge in terms of size and are steadily growing; and Orthopedics, which is still relatively small in size but is growing rapidly as population ages.

The Philippine population growth, which is expected to grow at a CAGR of 1.2% from 109.9 million in 2020 to 116.6 million in 2025, coupled with an aging population, has driven the increase in healthcare spending. This is expected to continue as the healthcare industry modernizes and expands its capacity. Several initiatives and reforms were already undertaken by the government, such as the passage of the UHC Law and increasing PhilHealth penetration to 100% of the population by 2022, to achieve its objective of creating an inclusive Philippine healthcare system.

Medilines' established market position in the diagnostic, dialysis, and cancer treatment medical equipment segments and track record of success in implementing big ticket projects positions the Company to expand to other high-profit medical device segments. The Company will continue to leverage on its strong relationship with both the private and public healthcare institutions and its on-the-ground presence through its highly skilled sales team. This will be further supported by the Company's strategic partnerships with principals that are market leaders in their respective categories.

As with any business endeavor, Medilines will need to carefully assess the market, timing, and readiness of its resources, among others, before selecting and venturing into other healthcare categories. Nevertheless, the Company believes that its core competencies together with its experience and statutory eligibility would allow it to seamlessly expand.

#### CORPORATE HISTORY AND MILESTONES

Medilines, Inc. was incorporated on July 12, 2002, as an importation, trading, sales, marketing, and distribution business for all kinds of medical-related goods in the Philippines. The Company started as a distributor of B. Braun surgical instruments and dialysis nationwide. Mr. Villar took over management in 2008.

In 2012, Medilines became the sole distributor of Draeger (Germany) for their Life Support devices, which includes anesthesia machines, ventilators, monitors, and OR lights and pendants. In 2014, the Company became the sole distributor of GE (USA) for their point of care ultrasound. In 2015, the Company became the authorized distributor of Samsung (Korea) for their ultrasound. In 2016, the Company became the authorized distributor of Philips (Netherlands) for their imaging devices, and of Siemens Healthineers (Germany) for their Varian linear accelerators.

For Medilines to establish resource efficiency, the Company decided to focus on only three specialized healthcare categories – Diagnostic Imaging, Cancer Therapy, and Dialysis. Currently, Medilines partners with world-renown leading brands in these categories: Siemens Healthineers for Diagnostic Imaging, Varian for Cancer Therapy, and B. Braun Avitum for Dialysis.

#### **CORPORATE STRUCTURE**

Medilines Distributors, Inc. has no affiliate companies. However, founder and Chairman, Mr. Virgilio B. Villar, is also the majority shareholder of Asya Medika, Inc., a company that distributes medical products for the hospital's day-to-day operating room procedures, otherwise known as Life Support machines and consumables. Mr. Virgilio B. Villar is also the beneficial owner of Medpro Medical Supplies, Inc., a company that sells medical supplies and disposables catering to wholesalers only.

#### **BUSINESS OPERATIONS**

The nature of Medilines' business operations is in distribution of medical devices to hospitals nationwide. The Company conducts business-to-business local operations. Medilines partners with principals to handle importation, trading, sales, marketing, delivery, installation, and after-sales services in varying degrees per project or per principal.

#### PRODUCTS AND BRANDS

The Company's portfolio of critical medical equipment primarily caters to the following specialized care segments:

1. Diagnostic imaging;

- 2. Dialysis; and
- 3. Cancer Therapy

#### Diagnostic imaging

Diagnostic imaging describes a variety of non-invasive methods of looking inside the body to help determine the causes of an injury or an illness, and to confirm a diagnosis. It is also used to see how well the body is responding to a treatment for an illness or a fracture. The four most important types of non-communicable diseases are cardiovascular diseases, cancer, chronic respiratory diseases, and diabetes, can be detected and monitored by imaging devices.

The most common types of diagnostic imaging devices include X-ray, CT Scan, MRI, mammography, ultrasound, and PET/CT scan.

The X-ray machine produces a high-energy beam that bones and dense tissue are unable to absorb, but which passes through the rest of the body. This produces an image that allows doctors to see bones and any damage these may have suffered.

The CT scan combines a series of X-ray images taken from different viewpoints. Computer software then creates cross-sectional images (slices) of the bones, soft tissues, and blood vessels inside the body to provide a more complete picture than the regular X-rays. CT scans are often used to quickly examine people who could have internal injuries from some kind of trauma.

MRIs use a very strong magnet, instead of radiation, to get an image of the patient's body.

A mammogram takes images of these "slices" of the breast from different angles. It then uses computer software to reconstruct an image to analyze abnormalities.

Ultrasounds are more popularly known for examining a fetus during pregnancy, but it is used for a variety of diagnostic purposes. These include pediatric, vascular, and testicular cases. Ultrasounds use sound waves, instead of radiation, which reflect off tissues in the body to create an image.

PET/CT scans use tracers that are injected into the vein to highlight the flow of fluids in the body. This shows doctors how well the organs and tissues operate. PET/CT scans are often used to measure blood flow, oxygen use, and sugar use.

Thanks to diagnostic imaging, many illnesses can be diagnosed faster than ever before. Today, diagnostic imaging devices are used heavily in the fight against COVID-19 by helping with the early detection of possible complications due to the disease and by providing our frontliners with a better understanding of the patient's condition for proper treatment.

#### <u>Dialysis</u>

When kidneys are damaged, and if the damage continues to get worse such that the kidneys are less and less able to keep a balance of water and minerals in the body, chronic kidney disease is developed. Kidney failure is the last and most severe stage of chronic kidney disease, also called end-stage renal disease ("ESRD"). In most cases, kidney failure is caused by other health problems that have done permanent damage to the kidneys little by little over time. Diabetes is the most common cause of ESRD, followed by high blood pressure. Other problems that can cause kidney failure include autoimmune diseases, such as lupus, genetic diseases such as polycystic kidney disease, nephrotic syndrome, and urinary tract problems. When kidneys fail, it means they have stopped working well enough for the patient to survive without dialysis or a kidney transplant. Kidney failure has become one of the leading causes of hospitalization and the tenth leading cause of mortality in the country. This is driven by the growth in incidences of diabetes, which is the sixth leading cause of death among Filipinos.

Dialysis is a treatment where a machine is used to replace a kidney after a kidney failure. When kidneys fail, dialysis keeps the body in balance by removing waste, salt, and extra water to prevent them from building up in the body;

keeping a safe level of certain chemicals in the blood, such as potassium, sodium, and bicarbonate; and helping to control blood pressure. During the dialysis process, the blood is purified using a dialysis machine and a special filter called a dialyzer or an artificial kidney. To get one's blood into the dialyzer and back, an access is made into the blood vessels, usually through a minor surgery in the arm. During the COVID-19 pandemic, there was an urgent demand for additional dialysis machines as an estimate of 30% of hospitalized COVID-19 patients develop moderate or severe kidney injury. There have been reports of nonelderly adults infected with COVID-19 who have developed a sudden loss of kidney function even without any underlying or pre-existing kidney diseases.

#### Cancer therapy

Cancer is among the leading causes of morbidity worldwide, with approximately 14 million new cases and 8.2 million cancer related deaths in 2012 according to the WHO and is expected that annual cancer cases will rise from 14 million in 2012 to 22 million within the next two decades. In the Philippines, cancer is the third leading cause of morbidity and mortality. 189 of over 100,000 Filipinos are afflicted with cancer while four Filipinos die of cancer every hour, according to a study conducted by the University of the Philippines' Institute of Human Genetics, National Institute of Health. Among Filipino men, the six most common sites of cancer diagnosed in 2010 (Globocan) were lung, liver, colon/rectum, prostate, stomach, and leukemia. Among Filipino women, the six most common sites diagnosed were breast, cervix, lung, colon/rectum, ovary, and liver. Cancer is one of four epidemic non-communicable diseases ("NCDs") or lifestyle-related diseases, which include cardiovascular diseases, diabetes mellitus, and chronic respiratory diseases. NCDs share common risk factors, such as tobacco use, unhealthy diet, insufficient physical activity and the harmful use of alcohol.

Cancer therapy involves advanced radiotherapy, radiosurgery, and many other vital cancer-fighting tools, one of which is the linear particle accelerator (often shorted to linac). Medical linacs generate X-rays and high energy electrons used in radiation therapy by subjecting them to a series of oscillating electric potentials along a linear beamline. A linac customizes high energy x-rays or electrons to conform to a tumor's shape and destroy cancer cells while sparing surrounding normal tissue. Electrons or X-rays can be used to treat both benign and malignant diseases. Linac produces a reliable, flexible, and accurate radiation beam; but the treatment room still requires considerable shielding of the walls, doors, ceiling etc. to prevent escape of scattered radiation.

Type of Specialized Medical Equipment	Product Brands	Description
Diagnostic Imaging	Siemens Healthineers CT Scan SOMATOM go Now	SOMATOM go Now makes high-quality care accessible and helps run a successful CT business – allowing the hospital to keep an eye on profitability and stay competitive. It comes with workflow and usability innovations that improve efficiency independent of the individual user's level of experience. It delivers great results for routine scanning. The service model is completely redesigned combined with an innovative workplace design that helps to reduce costs.
	Siemens Healthineers CT Scan SOMATOM go Top	SOMATOM go. Top confidently offers advanced CT procedures, including TwinBeam Dual Energy 3. With patient-centric technologies and workflows to optimally adapt to each type of patient, all technologists can turn challenging fields into routine – and serve the full clinical spectrum.
	B. Braun Hemodialysis Machine <i>Dialog</i> +®	The Dialog+® sets standards with its three basic device configurations for extracorporeal blood treatment. The system is designed for the global requirements of patients, physicians, and nursing staff. The integrated and efficient treatment system permits users to have the greatest number of possible configurations in setting up the individual dialysis device. The new generation of the Dialog+ demonstrates numerous comfort

Below is a table presenting a selection of the Company's major products:

		improvements for providers and patients. It also rigorously meets
		today's economic and medical needs. Options, accessories, and
		consumables from one partner offer customers a single treatment
		system that fits together perfectly. A challenging medical
		technology of superb quality is combined with intelligent
		components, with one consistent common denominator: optimal
		treatment quality for the patients.
	B. Braun Dialyzer	Dicap Pro® performs efficiently with improved polysulfone
	Dacap Pro®	membrane that provides high uremic-toxin elimination, which
	-	enables patients to efficiently achieve their HD targets. It also
Dialysis		promotes user-friendly handling as it removes air efficiently with
		only 300 ml priming volume. New easy-to-open packaging and
		improved plugs help nurses to prepare and perform treatments
		easily and efficiently.
	Varian Linear	VitalBeam <sup>®</sup> can be configured with up to 3 photon and 6 electron
	Accelerator	energies to help treat a wide range of patients. It has a
	<i>VitalBeam</i> ®	sophisticated control system that orchestrates dose, motion, and
		imaging to deliver fast, efficient treatment every day. VitalBeam
		integrates with the ARIA® oncology information system and the
		Eclipse <sup>TM</sup> treatment planning system to simplify planning and
Cancer Therapy		treatment delivery. VitalBeam® offers visual cues and other
		features designed to help deliver the best care possible. Safety is
		built into the system. Accuracy checks are performed every 10
		minutes during treatment, and automated features help stop issues
		before they arise. Machine Performance Check (MPC) helps
		perform fast daily system testing – usually in less than five
		minutes.
	•	· · · · · · · · · · · · · · · · · · ·

Below is a summary of the revenues of the Company based on the major product segments:

	For the years ended December 31,					
	2022	2	2021		2020	
	Amount	%	Amount	%	Amount	%
Revenues (₱ millions)	1,964.80		1,585.03		1,466.70	
Revenue contribution per segment						
Diagnostics	318.64	16.22%	290.41	18.32%	346.90	23.65%
Dialysis	478.85	24.37%	347.63	21.93%	238.80	16.28%
Cancer Therapy	1,153.60	58.71%	926.12	58.43%	867.00	59.11%
Others	13.72	0.70%	20.87	1.32%	14.00	0.95%
Total	1,964.80	100.00%	1,585.03	100.00%	1,466.70	100.00%

### **CUSTOMERS**

Medilines' customers include public and private hospitals and medical institutions nationwide, and entities that purchase for or on behalf of these hospitals and medical institutions, like the local government units, DOH, Philippine International Trading Corporation, Department of Budget and Management ("DBM"), and donors, among others. The Company caters to the radiotherapy department, renal centers, and promotes to key opinion leaders, which include radiotherapists, radiation oncologists, physicist, radiation technologists, and nephrologists. As of December 31, 2022, 93% of the Company's customers are government accounts, while 7% are private.

Government accounts include the Department of Health and related government entities, DOH hospitals, and local government units. Medilines' biggest customer is the DOH as its HFEP budget remains to be the biggest budget allocation for the purchase of medical devices in the country year on year. The DOH conducts centralized purchasing of equipment for major government hospitals in key cities nationwide. The DOH also approves budget for the

procurement of equipment directly by DOH hospitals. These hospitals conduct their own bidding. Some of the major customers supplied by Medilines in the past three years (2020 to 2022) include government hospitals that are the biggest in their respective areas, which include Cotabato, Davao, Zamboanga, and Cebu.

All of Medilines' government projects were won through public bidding. Qualifying for a government tender is determined by the eligibility documents which include SEC Registration, Mayor's Permit, Tax Clearance, Audited Financial Statement, NFCC, SLCC, List of Similar Completed Projects, and other technical and financial documents. Regular government procurement process must undergo pre-procurement conference, publication, pre-bid conference, clarification period, and submission of bids. The contract is finally awarded to the bidder with the Lowest Calculated Responsive Bid or Single Calculated Responsive Bid. If a bidder is awarded the contract, the bidder must comply with the delivery schedule to compete the implementation, completion, and acceptance of the project. A project is fully completed upon acceptance wherein payment can already be executed. In cases of emergency like the COVID-19 pandemic, the government may opt to utilize negotiated procurement through Request for Quotation from selected suppliers who are capable of supplying the said government requirement in the shortest period of time. These complexities in the government procurement process gives Medilines advantage and an opportunity to lessen competition. Medilines is one of few distributors who can comply with the NFCC, SLCC, and List of Similar Completed Projects required to be eligible to bid for dialysis, cancer, and diagnostic imaging equipment.

Below is a summary of the selected major Public/Government contracts that the Company has completed the past 7 years:

Customer	Product Brands Purchased	Contract Size	Year
Customer	Troduct brands I di chased	<b>₽</b> millions	Completed
East Avenue Medical Center	Various Medical Equipment	100.60	2016
Cotabato Regional Medical Center	Various Diagnostic Imaging Equipment	99.00	2016
Lung Center of the Philippines	Cancer Therapy Equipment	199.00	2017
Department of Health	Various Diagnostic Imaging Euipment for Baguio and Davao	393.80	2018
Department of Health	Various Diganostic Imaging Equipment for Luzon	393.80	2019

On the other hand, private accounts, include private groups of hospitals, single privately-owned hospitals, diagnostic centers, dialysis centers, cancer centers, clinics, and other private companies who purchase medical products either for reselling, rental, or donation to hospitals. Medilines caters to a select few private hospitals, specifically those that have good financial standing and/or are specializing or rebranding into a specialty center for dialysis or cancer.

Below is a summary of the selected major private contract that the Company has completed the past 3 years:

Customer	Product Brands Purchased	Contract Size	Year
Customer	Troduct Brands Turchased	<b>₽</b> millions	Completed
Medspecs Solutions, Inc.	CT Scan	15.00	2019
Ortigas Hospital and Healthcare Center, Inc.	Various Diagnostic Imaging Equipment	39.50	2019
Lanang Premier Doctors Hospital	Various Diagnostic Imaging Equipment	240.10	2020

-

The Company's top 5 customers for the calendar year December 31, 2022, are as follows:

Ranking	Ranking Customer				
1	Department of Budget and Management	55.3%			
2	Gat Andres Bonifacio Memorial Medical Center	7.9%			
3	Department of Health	5.5%			
4	Point Care Medical Trading	4.5%			
5	Amai Pakpak Medical Center	3.7%			
	Total	76.9%			

Majority of the Company's sales are with government accounts. Having said this, all government hospitals go through several routes of procurement. The first is via the DOH, who allots the annual budget and either (1) does a centralized purchase for several government hospitals, or (2) distributes the budget so that procurement is done by respective government hospitals individually. The second is via PITC or PSDBM who may hold bidding on behalf of the DOH. Third, local government units may also allocate and release funds for their respective provincial hospitals. When DOH, PITC, PSDBM or any local government units does its centralized purchases, they can easily register as the Company's top and biggest customer during that time based solely on the volume of their procurement from just one or few purchase orders.

# SUPPLIERS

The Company's suppliers are from multinational medical device companies, who import these to the Philippines. The Company's top suppliers include its major principals B. Braun Avitum Philippines, Siemens Healthcare Philippines, and Varian medical Systems Philippines. Siemens Healthcare (Germany) is one of the top medical imaging companies in the world, with over 120 years of experience in the medical field and 18,500 patents globally. B. Braun (Germany) is one of the world's leading providers of extracorporeal blood treatment and have been a reliable partner and provider of renal care products and services in the Philippines since 1989, when its Avitum division began its dialysis center operations. Varian (USA) has a pioneering history of advancing radiotherapy, radiosurgery, and many other vital cancer-fighting tools since 1937. Medilines has an authorized distribution agreement with these principals. Majority of the Company's coverage includes government accounts. The Company may be given authority to cover some private accounts on a project funnel basis, which lists criteria for awarding projects including first to identify the project and project winnability.

Our principal suppliers are selected based on several key factors which include (1) the company or brand's fit to our strategy, (2) the size of the demand for their products in the Philippine market, (3) the principal's image and reputation in the healthcare industry, (4) the agreed upon authorized are of distribution, and (5) the support they guarantee to give to Medilines including regulatory, importation, marketing, training, installation support, after sales service, and ideal payment terms.

The Company's working relationship with its principals has been tested by time. B. Braun Avitum is the Company's first principal and has been its partner since the company's founding day. Siemens Healthcare has been the Company's partner since 2016 and has helped fuel its growth in the Diagnostic Imaging Equipment Market. Siemens Healthcare, through its regional partnership with Varian Medical Systems, has also been a Principal supplier of Varian linear accelerators since 2016. Medilines' principals manage the importation, processing of all major regulatory requirements, marketing programs, shipment of products direct to customer, installation, training, preventive maintenance, and after sales services. The established operations of the principals in the Philippines enabled Medilines' operations to be lean and efficient. Payment terms are usually via letter of credit and can vary 30 days to 120 days, depending on the type, volume, and complexity of the project.

After the Principals, the other types of suppliers Medilines' work with include suppliers of consumables and accessories related to the Company's equipment, suppliers of supplies and services related to infrastructure projects, and suppliers of third-party items that are packaged with Medilines' projects. Selection of these suppliers depends first and foremost on whether the Company need to adhere to brand, or technical specifications required by the project. For generic requirements, at least 3 suppliers are considered according to price, quality, technical specification, and delivery lead time. Discounts and favorable payment terms are often negotiated for bulk orders. Most of Medilines' third-party suppliers have an open payment term of 30 - 90 days ad require downpayment depending on the size of the project.

The Company relies on third-party suppliers only in a limited capacity. Eighty-seven percent (87%) of the Company's total procurement in 2022 came from the major principals.

Below is a selection of the Company's major partners:

No.	Name of Supplier	Product Brands	Length of Relationship
1	Siemens Healthcare, Inc.	Diagnostic Imaging:	Since 2016

		CT Scan, MRI, Fluoroscopy, Mammography, Xray, C-Arm, Cath Labs, PET CT, SPECT CT	
		<i>Cancer Therapy:</i> Varian Linear Accelerator	
2	B. Braun Avitum Philippines, Inc.	<i>Renal Care:</i> Dialysis Machines, Dialyzers, Other Consumables	Since 2002
3	RC Prime Enterprises	Supplier of Dialysis Support Equipment	Since 2017
4	Eastar Electrical Engineering Services	Supplier of Renovation / Construction	Since 2017
5	Medequal Systems and Suppliers, Inc.	Supplier of Imaging Accessories	Since 2018

Below are the top 5 suppliers of the Company:

No.	Name of Supplier	Amount (in million Php)
1	Siemens Healthcare, Inc.	968.53
2	B. Braun Avitum Philippines, Inc.	232.53
3	IBA Dosimetry GMBH	36.55
4	Varian Medical Systems Philippines, Inc.	24.56
5	Medequal Systems and Suppliers, Inc.	22.85

### SALES AND MARKETING

The Sales and Marketing Team of Medilines is headed by the Company's General Manager, Daniel Zulueta. Daniel has over 19 years of experience in sales and operations in dialysis, having worked in B. Braun Medical Suppliers, Inc. for eight years in sales before becoming Operations Manager of the Philippine Renal Care. Under the General Manager are the Business Unit Heads of each product category (except for Cancer Therapy which is headed directly by the General Manager). Some of the major roles of the General Manager and the Business Unit Heads include collaboration and negotiations with principals, management of relationships with key customers, and ensuring both sales and profit targets. Under each Business Unit Head are Sales and Product representatives. Sales Managers and Sales Representatives are distributed in key geographical areas and are responsible for lead generation, PR with customers, price and terms negotiations, bidding requirements, project coordination, and payment coordination. Product Manager or Application Specialists are well-versed with each product's parts, functions, benefits, and other clinical applications, and lead the product demonstrations and trainings for both the Company's sales team and the customers. Since most of Medilines' products involve very large, specialized equipment, product demonstrations are usually conducted in hospitals with existing machine installations. Across the 3 divisions, only the Dialysis Division has a Technical Services Manager. The Technical Services Manager coordinates with the customer, the sales team, and the principal for after sales service concerns. Lastly, the Projects Team directly reports under the General Manager and encompasses all 3 divisions. The Project Manager and Project Officers assist in all infrastructure projects - either renovation, retrofit or construction – depending on the scope of the contract when it comes to site preparation.

Outside the Sales Group are the partner sub-dealers which represent the company and the principals on a per project basis. Medilines use sub-dealers depending on factors such as project winnability and logistical considerations. The Company choose to work with a certain sub-dealer after performing due diligence on their business permits and other official documents, ability to pay, and payment habits, and reputation in the industry.

Medilines has very minimal brand or product-related advertising and promotion, as these are integrated in the principals' marketing strategies, which may be spearheaded by either their local or regional office. Medilines collaborates with the principal in conventions, exhibitions, and workshops to help promote the products. The Company have its own relationship-building programs, which include meal representations and sponsorships to medical conventions and clinical trainings in the Philippines and abroad, related to the customer's respective specialties.

The Company believes that the strength in its sales and marketing lies on (1) good relationship with key opinion leaders and end-users, reinforced by the reliability of the services offered to them, (2) the brand image and state-of-the-art technology of the principals and how the Company can promote value for money for these equipment, (3) the Company's ability to negotiate with both its principals and its customers to provide the best deal for all stakeholders.

### **INVENTORY MANAGEMENT**

Medilines believes that its inventory management is efficient as most of the Company's equipment are delivered from the principal directly to the site. The inventories the Company manages are comprised of relatively smaller third-party items that are sold with the equipment as a package. These items should be completed before delivery to the site.

The Company manages its inventory in several ways. First, procurement is usually triggered by purchase orders. The company abides by the rules of "No P.O., No Purchase" under normal circumstances. Second, an Inventory Review is conducted every month where inventory shelf life and aging are discussed to form action plans. Action plans include inventory keeping, moveout, donation, sale, or scrapping. Third, the Company conducts a monthly internal inventory count and a semi-annual wall-to-wall inventory count with auditors and accounting officers. Fourth, the Company conducts quality checks and run tests upon receipt of the items. Fifth, the central business IT system, Microsoft Dynamics 365 Business Central, digitally records and monitors the Company's inventory management processes. Finally, the Company have several inventory insurances in place that help protect the Company from further risks. The Company has stock throughput insurance, which covers transfer and storage of goods.

# INFORMATION TECHNOLOGY SYSTEMS

Medilines uses Microsoft Dynamics 365 Business Central. It is a robust yet flexible business management solutions from Microsoft, tightly integrated with the Office 365 suite of products and built to be deployed on cloud or on premises. The core capabilities of Microsoft Dynamics 365 Business Central are Financial Management, Sales & Service Management, Project Management, Supply Chain Management, Operations Management, and Reporting and Analytics. The database of Microsoft Dynamics 365 Business Central is stored on Microsoft Azure Cloud for scalability, accessibility, and security.

The other software programs which the company uses include Windows Servers, Windows 10 Professional, and Eset Endpoint Security for data security.

Office hardware include servers, laptops, routers, switches, wireless access points, Palo Alto firewall, projectors, and printers.

# CASH MANAGEMENT AND INTERNAL CONTROL

The Company finances its operations through profits and bank loans. It has substantial open credit lines with major banks to finance all its regular and capital-intensive sales projects. Medilines places high priority in payment collection evidenced by its bi-monthly Accounts Receivable alignment meetings, weekly cash flow updates, and expanded Credit and Collection Team.

In day-to-day operations, all of Medilines' collections are through checks and bank transfers. Cash collection has a maximum limit of five thousand pesos. Petty cash fund is maintained for minor expenses like notary, transportation, and suppliers. All disbursements are made through checks and online payments.

The Company's ability to manage its cash flow is crucial in the public bidding process as eligibility documents include Audited Financial Statement, Net Financial Contracting Capacity – Computed as (Current assets minus current liabilities x 15 (minus the value of all outstanding or uncompleted portions of the projects under ongoing contracts, including awarded contracts yet to be started, coinciding with the contract to bid, and SLCC. All these eligibility documents ensure a bidder's capacity to pay.

Meanwhile, Medilines has programs and policies in place to help control costs. The Company maintains a system of internal account controls wherein access to assets is permitted only in accordance with management's authorization. The Company also keep its operations streamlined and its inventories low.

All transactions are properly recorded in the Microsoft Dynamics 365 Business Central to enable preparation of financial statement in accordance with PFRS or like criteria, and to maintain accountability for assets.

### COMPETITION

In terms of product offerings and pricing, Medilines have identified the industry's major players to include Fernando Medical Enterprises, Inc. (purchased by IDS Medical Systems Philippines, Inc.), Cosmo Medical Inc., Corbridge Philippines, 99 Commercial Inc., RTK Marketing Inc., Technomed International Inc., NPK Medical Trading Inc., Biosyn Healthcare Systems Inc., Himex Corporation, Shimadzu Philippine Corporation, Biosite Medical Instruments Inc., Medicotek Trading (United Imaging), Sunfu Solutions Inc., Felea Biomed Enterprises, and Variance Trading Corporation.

Nonetheless, the Company believes that they are well positioned to compete given its competitive advantages including, among others, the Company's good reputation in the industry and association with top quality products, its partnership with well-renowned leading brands in the Company's product categories, its years of relationship with major hospitals in the country, and a management team with wealth of experience in Medilines' field.

### HUMAN RESOURCES

As of December 31, 2023, the Company has employees broken down by function as follows:

Function	Number of Employees
Executive	4
Managerial	9
Supervisory	5
General Staff	36
TOTAL	54

In addition to regular employees, the Company engages with third-party manpower service providers (security and manpower agencies) to support the personnel requirements of the business.

### Significant Employee

While the Company values the contribution of each of its executive and non-executive employees, it believes there is a no non-executive employee that the resignation or loss of whom would have a material adverse impact on the business of the Company. Other than standard employment contracts, there are no special arrangements with nonexecutive employees of the Company.

As of the date of this report, the Company does not have an employee stock option plan.

# INTELLECTUAL PROPERTY

As of the date of this report, the Company has registered intellectual property with the Philippine Intellectual Property Office. This trademark is important because name recognition and exclusivity of use are contributing factors to the Company's success.

As of the date of this report, the Philippine Intellectual Property Office has released the Notice of Allowance of the trademark "Medilines" (as seen below) informing the Company that the trademark application has been allowed and that its publication of the Official Gazette pursuant to Sec. 133.2 of Republic Act No. 9283 has been approved. The Company has settled the issuance and publication fees as of September 28, 2021. If no opposition to the registration of the mark is filed within 30 days from publication of the mark in the E-Gazette, the Certification of Registration may be released.



As of the date of this report, the Company has no other trademarks registered or pending registration with the Intellectual Property Office.

Under the Intellectual Property Code of the Philippines, the rights to a trademark are acquired through the registration with the Bureau of Trademarks of the Intellectual Property Office, which is the principal government agency involved in the registration of brand names, trademarks, patents, and other registrable intellectual property materials.

Upon registration, the Intellectual Property Office shall issue a certification of registration to the owner of the mark, which shall confer the right to prevent all third parties not having the consent of the owner from using in the course of trade identical or similar signs or containers for goods or services which are identical or similar to those in respect of which the mark is registered. The said certificate of registration shall also serve as prima facie evidence of the validity of registration and the ownership of the mark of the registrant. A certificate of registration shall remain in force for an initial period of 10 years and may be renewed for periods of 10 years at its expiration.

# INSURANCE

The Company obtains and maintains appropriate insurance coverage on its properties, assets, and operations in such amounts and covering such risks are usually carried by companies engaged in similar businesses and using similar properties in the same geographical areas as those in which we operate. The Company maintains insurance policies covering the following risks: fire and lightning, earthquakes, typhoons, floods, riot/strike, malicious damage, robbery and burglary. The Company's insurance providers are large domestic insurers.

### MATERIAL CONTRACTS

Medilines' material contracts include the lease contracts identified below. Big projects include two material contracts with the Philippine International Trading Corporation (PITC), one for the supply, delivery, installation, testing, and commissioning of brand-new linear accelerators, and another for 10 units of brand-new computed tomography scanner (CT scan); and 3 material contracts with DBM with all three contracts comprising of the supply and delivery of a cumulative of 11 brand new linear accelerators with CT simulator and accessories. Property contracts include the titles of the Company's office condominium, two land titles of lands in Muntinlupa City and Pasig City, and the lease contract of its current warehouse.

As of the date of the report, the Company owns land and one condominium unit and have no ongoing process for the acquisition of any property.

No	Name		Location	Gross Lot Area
1	Medilines Warehouse		Kamagong St., Bagong Ilog, Pasig City	1,282 sqm
2	Lot in Victoria Homes		Lot 7 Block 1 A Don Pedro Reyes Ave.,	475 sqm
			Victoria Homes, Tunasan, Muntinlupa	
			City	
3	Commercial Condominium	for	Unit 1705 25 <sup>th</sup> St., One Global Place,	
	Office		Bonifacio Global City, Taguig City	

### EFFECT OF EXISTING OR PROBABLE GOVERNMENTAL REGULATIONS

The Company is subject to the laws governing all Philippine corporation, such as corporation law, securities law, tax laws, and the Local Government Code. All Philippine corporation are also subject to labor laws and social legislation, including RA No. 11199 or the Social Security Act of 2018, RA No. 10606 or the National Health Insurance Act of 2013 RA No. 11223 or the Universal Health Care Act, RA. No. 9679 or the Home Development Mutual Fund Law of 2009, the Philippine Labor Code and its implementing rules and regulations, and other labor-related laws, regulations, and mandated work-related programs of DOLE.

The Company closely monitors its compliance with applicable laws and government regulations affecting its businesses.

# **RISKS RELATING TO THE BUSINESS**

# The COVID-19 global pandemic has had and is expected to continue to have an effect on the Company's business and results of operations.

COVID-19, an infectious disease that was first reported to have been transmitted to humans in late 2019, has spread globally over the course of 2020, and in March 2020 it was declared as a pandemic by the World Health Organization. The Government has taken measures in varying degrees across the Philippines to contain the spread of the virus, including social distancing measures, community quarantine, suspension of operations of non-essential businesses and travel restrictions.

As of the date of this report, Metro Manila has already eased restrictions as things start getting back to normal.

However, with the recent learnings about COVID-19, the pandemic has shed more light on the importance of widespread access, good capacity, and modernization of hospitals. As a result of the COVID-19 pandemic, the Company has maximized the resulting opportunities despite the quarantine restrictions. The Company has supported the government's response to COVID-19 through urgent nationwide distribution of COVID-19 related machines such as CT scan machines and x-ray machines. These machines help in the early detection of possible complications due to COVID-19 and aid doctors in having a better understanding of a COVID-19 patient's condition for proper treatment. The demand for the installation of Dialysis machines and Portable Reverse Osmosis machines in Intensive Care Units has increased at an estimate of 30% of patients hospitalized with COVID-19 develop moderate or severe kidney injury. In addition, the goal of expanding the Company's portfolio via the consumables related to these devices is expected to even grow the business despite the negative economic effects of the pandemic on other businesses.

Moreover, due to the logistical restrictions brough about by the pandemic, some project installations (especially those with infrastructure components) were suspended and some importations were delayed, resulting in delayed payments.

Apart from the direct adverse impact on its business, the COVID-19 pandemic has also (i) disrupted the operations of suppliers and principals; (ii) disrupted the supply chain of materials, facilities, and other products, and caused delays in imports through the effects of travel restrictions, quarantines, closure of factories and facilities; (iii) suspensions of project installations; (iv) increase volatility or cause disruption of global financial markets, and affected businesses' capabilities of accessing capital markets and other funding resources on favorable or acceptable terms; and (v) resulted in social, political, and economic instability. As the situation evolves, these indirect impacts may become more significant and could also have a severe adverse impact on the Company's results of operations and cash flow. To preserve the Company's operations and liquidity, the Company has implemented appropriate measures such as: (1) focus on payment collection; (2) reduction in unnecessary operations costs on a case-to-case basis; (3) continuous negotiations with suppliers on prices and payment terms; (4) negotiation of fixed rates for material procurements; (5) continued promotion of covid-related products and shift of product mix towards products with high profit and high turnover (like dialysis), and (6) focus on accounts whose payments are secured such as government accounts and major groups of private hospitals.

# The Company may not be successful in implementing its growth strategy, including plans to expand its offerings, and it may not be able to manage future growth efficiently.

The Company intends to increase its revenues through, among others, expanding its product network by broadening its product offering. The Company's expansion activities may be financed by a combination of equity and additional borrowings. A significant part of its growth strategy entails finding hospitals in high-yielding areas of the Philippines, including areas where it does not currently have presence.

The Company plans and strategies are as of the date of this report and are subject to various factors affecting its ability to implement its growth strategy, including, among other:

- Market conditions, the general state of the Philippine economy, global economic conditions, and regulatory environment;
- Its ability to identify new hospitals and medical institutions as customers;
- Its ability to obtain required permits and licenses and meet regulatory requirements to sell new machines;
- Its ability to bear the increase in logistic costs when regional expansion occurs;
- Its ability to obtain financing and other support for expansion;
- Its ability to maintain the scale and stability of its information technology systems to support its current operations and continuous business growth;
- The hiring, training, and retention of skilled personnel;
- The effective management of inventory to meet the needs of its customers on a timely basis;
- Its operating performance and the availability of sufficient levels of cash flow or necessary financing to support expansion; and
- Its ability to successfully address competitive merchandising, distribution, and other challenges encountered in connection with expansion into new geographic areas and markets.

The Company may experience delays in expanding the range of product offerings withing the time frames it initially targeted. Any of the above factors or other similar challenges could delay or prevent it from installations and its product network expansion plan. If the Company fails to successfully implement its growth strategy due to the absence of, or its inability to carry out or sufficiently address, any of the above-mentioned factors, or otherwise, its business, financial condition, and results of operations may be materially and adversely affected.

Expansion into new geographical areas with high population and steady growth, as well as high investments in the medical field will expose the Company to additional operational, logistical, and other risks and there is no assurance that this will be successful or profitable. For example, if the Company experience significant future growth, it may not only be required to make additional investments in its platform but will also have to expand its relationships with various suppliers and other third parties it does business with and to expend time and effort to integrate new suppliers and other third parties into its operations. The expansion of the Company's business could exceed the capacities of its suppliers and third parties willing to do business and if they are unable to keep up with the Company's growth, its operations, including its inventory levels, could be adversely affected. Moreover, the Company's proposed expansion will also place increased demands on its managerial, operational, financial, and administrative resources. There is no guarantee that it will be able to hire the required number of employees to expand its business in a timely manner and on acceptable terms. Any difficulties the Company experience with respect to developing its business operations in new geographical areas may materially and adversely affect its business, financial condition, and results of operations.

In addition, if the Company was unable to successfully manage the potential difficulties associated with expansion of product offerings, it may not be able to capture the scale efficiencies that it expects from expansion. If it was unable to continue to capture scale efficiencies, it may not be able to achieve its goals with respect to operating margins.

An ability to manage future growth efficiently could have a material adverse effect on the business, financial condition, cash flows, results of operations, and prospects.

The Company believes that its identified growth strategies are the next logical steps in expansion. Because of the Company's experience with various device installations, providing essential consumables and support for these devices are attainable without many complexities. Expanding the product portfolio into the consumables related to its current machine product lines means that the Company will primarily upsell to existing customers while using the sales and marketing structure that is already in place. Meanwhile, expanding into geographical areas that will give the Company high yields means that it will primarily invest in additional manpower for pre-selected areas before investing in any other resource. The Company believes that this step-by-step approach will ensure responsible use of its resources and avoid overwhelming current capacities. It will also ensure that it will have the proper structures in place before diving into further expansion.

The Company have the right people in place for its growth plans, with competent managers with years of experience in their specialized fields who can tap the right network to support its expansion. Currently, the company is already tapping into this wealth of network by hiring additional sales representatives and connecting with new sub-dealers and logistic partners and new principals from related medical fields.

### Demand for the Company's products and services may be impacted by changes in the economy and industry trends such as product development and technological advances. Strong competition could negatively affect prices and demand for its products and services and could decrease its market share.

The medical device industry in the Philippines is very competitive. The Company competes with various companies selling medical equipment falling under the same product categories that it offers based on factors such as price, quality, and brand recognition, or combination of these factors. Moreover, the Company anticipates competition from new market entrants and joint partnerships between national and international operators. Intense competitive pressures, including those arising from its expansion strategy or its inability to adapt effectively and quickly to a changing competitive landscape could affect tis prices, its margins, or demand for its products and services.

In addition, some of the competitors are also aggressively expanding their product offerings. Some of these competitors may have been in business longer or may have greater financial, distribution or marketing resources, and may be able to devote greater resources to sourcing, promoting, and selling their products. There can be no assurance that the Company will be able to complete successfully against current competitors or new entrants. Expansion outside the areas where the customers are located exposes the Company to operational, logistical, and other risks of doing business in new territories. Moreover, the Company may experience difficulty in building the "Medilines" brand name in these new areas as some of these competitors may have been in the area for a long time. Operationally, the Company may experience supply, distribution, and transportation and/or inventory management issues due to the underdevelopment of distribution networks. Any difficulty the Company may experience with respect to developing its business presence in emerging urban areas outside Mega Manila and increasing competition in certain areas could negatively impact its results of operations through a loss of sale, reductions in margin from competitive price changes or greater operating costs and could materially affect its growth strategy and financial condition.

The Company believes that there will always be demand for medical products, in as much as there will always be a patient needing care. This demand may not be easily affected by economic downturns, although economic advances can be a catalyst for the healthcare system to advance as well, however, this same principal makes the healthcare industry very competitive. To lessen competitive pressures, the Company leverages on its strengths and strategies to continue to maintain an elevated customer experience, extensive product offerings, efficient service, and image or prestige pricing. The Company believes that its products are not easy to imitate because they are highly specialized and involves extensive R&D. there will always be several technical specifications that are unique to its products and brands. The reputation of the brands the Company carries cannot easily be paralleled because its Principals have built a reputable image for decades. As long as the Company continues to hype on the technology and brand image of its current product lines and to select principal partners that are world-renowned leading brands, then the threat of

competition due to price will be lessened. For special circumstances that would require introductory, promotional, or strategically low prices, the Company believes that its ability to negotiate discounts and terms through its good relationship with its Principals will be to its advantage. Lastly, the categories the Company plays in can be a financial stretch to most other distributors. Its categories involve capital intensive equipment, high cost of infrastructure, and at time, prolonged project completion. The high capital requirements the categories entail are natural deterrents to new competitors, resulting to very select players in the market.

# The Company relies on distributors, third-party service providers and other distribution networks for transportation, warehousing and delivery of products to its warehouses.

The Company relies on third-party distributors and suppliers, including concessionaires for its inventory intake, and other third-party service providers such as logistics services for the delivery of the Company's products to its customers, and warehouses. Consequently, the Company only has limited control over the timing of deliveries and the security of its products while they are being transported. A disruption within its logistics or supply chain network could adversely affect the Company's ability to distribute and maintain inventory, which would impair its ability to meet customer demand for products and results in lost sales, increased supply chain costs, or damage to the Company's reputation. The Company regularly monitors its inventory levels and consider order lead time in the replenishment of its inventories to mitigate the risk of product unavailability. However, any deterioration in the relationships between suppliers, distributors, and third-party service providers or other changes relating to these parties, including changes in supply and distribution chains, could have an adverse effect on the business, financial condition, and results of operations.

In addition, there can be no assurance that the Company will be able to effectively coordinate its logistics strategy to the degree necessary for the realization of its growth plans. As the Company continues to expand, it will need to ensure that it is able to secure efficient distributors and service providers for its new customers. An inability to efficiently operate and expand its warehouses and logistics capabilities could have a material adverse effect on its business, financial condition, cash flows, results of operations, and prospects. The Company seeks to address this risk with, among others, its selection policy for suppliers which includes consideration of the supplier's location, brand reputation, capacity to supply, ability to deliver on time and compliance with its requirements.

# The Company relies on a limited number of third-party suppliers for the provision of merchandise and medical devices.

The Company relies on third-party suppliers for the provision of merchandise and medical devices. Eighty-seven percent (87%) of the Company's total procurement came from its major principals Siemens, B. Braun, and Varian. The Company may experience material disruptions in the supply of products due to prolonged interruptions in the operations of these suppliers, which may in turn be caused by several factors, including equipment failures or property damage experienced by these suppliers, changes in laws and regulations that affect their manufacturing processes, or financial difficulties, and labor disputes faced by these suppliers. Other factors may also disrupt the Company's ability to obtain products from these suppliers including weather-related events; natural disasters; trade policy changes or restriction; tariffs or import-related taxes; third-party strikes, lockouts, work stoppages or slowdowns; shipping capacity constraints; port congestion; third-party contract disputes; supply or shipping interruptions or costs; military conflicts; acts of terrorism; or other factors beyond the Company's control. Any such disruption could negatively impact its financial performance or financial condition.

The Company has been in long-term partnerships with the right principals. As a distributor, reliance on Principals for its products is the nature of its business. The Company must carefully select who to choose to be in business with. One way the Company manages the risk mentioned above is by choosing principals that have achieved longevity in their goal operations. Big multinational corporations, in fact, have even stricter policies and more established mitigants to risk in manufacturing, inventory management, and logistics. In the unfortunate event that one of the Company's long-term principals amends their strategies and disengages, the Company will still be protected by the notice provision in its contracts governing disengagement and depletion of stocks, if any. The Company believes that the healthcare market will never have a shortage of alternative viable principals. Every year, the Company's management team attends healthcare conventions across the globe to be updated with the happenings in the industry – new product trends, rising brands, growing categories, change in management of companies, as well as joint ventures, partnerships, buyouts, acquisitions, and disengagements. The Company does not close its doors to new principals seeking an

opportunity for partnership. The Company's management team constantly conducts exploratory meetings with different principals all over the world via conventions, emails, web meetings, and face to face meet ups. With each exploratory meeting, the Company assesses the viability of every product considering several factors which include the market and its demand, its current structure, the resources it would entail, and most importantly, the estimated growth in its sales and profit, should the Company add the products in its portfolio.

Further, there can be no assurance that the Company's suppliers will have sufficient resources to continue to meet Medilines' demands. In the even that these suppliers cannot fulfill their obligations to supply sufficient quantities and, in such quality, as required, the Company may not be able to find suitable alternative suppliers on a timely basis to supply the same or similar types and quantities of merchandise, which may materially and adversely affect its business, financial condition, and results of operations. The Company strive to manage this risk by, among others, constantly reviewing its roster of suppliers to ensure that it is not dependent on a limited number of suppliers, and that each supplier is selected based on several criteria, including their ability to delivery in a timely fashion.

### The Company is subject to inventory risks and face challenges in effectively managing its inventory.

The Company purchases inventories for a variety of reasons: (1) For stocking of small and medium sized plug-andplay devices usually upon engagement with a new principal, or of consumables packaged with machine sales depending on the quality or duration stated in the contract; (2) For order fulfillment of devices upon receipt of purchase order or contract, depending on the quality, specifications and other terms of reference specified in a contract; (3) For order fulfillment of third-party items required to operate specific equipment or attain site readiness depending on the quality, specifications and other terms of reference specified in a contract.

These inventories may be susceptible to inaccurate forecasting, damage, wrong or incomplete specifications, expiration, theft, obsolescence, slow turnover, among others. The Company also face challenges in managing order and delivery lead times. If the Company is not able to manage its inventory and procurement processes effectively, we may experience overstock for products that have lower customer demand, requiring the company to lower prices or take other steps to sell slower-moving inventory, recognize valuation losses on inventory or incur other costs in connection with inventory storage and management. The Company may also experience dead stocks for products that it can no longer sell for reasons such as disengagement with a principal, technology phase out, or inability to procure spare parts. In addition, if the Company was unable to manage sufficient lead times, it may incur penalties for not fulfilling projects within the time frame provided in the contract. Moreover, its inventories may be susceptible to risks while in transit. These risks include loss, damage, theft, delay, among others. As a result, these could have an adverse effect on business, financial condition, and results of operations.

To manage these risks, major projects have Delivery Duty Paid (DDP) incoterm on purchase contracts. The principal vendor assumes all responsibilities and risk of transportation of goods from manufacturing site to the nominated hospitals or centers. Contracts also include services such as installation, commissioning, testing, preventive maintenance, and other necessary services up to the acceptance of the projects by the procuring entity. With these, the Company's internal logistics can focus on the management and control of third-party accessories, consumables, and other smaller items necessary for project completion.

The Company has measures in place to make its inventory management more effective and less susceptible to major risks. First, procurement is usually triggered by purchase orders. The Company abides by the rules of "No P.O., No Purchase" under normal circumstances. Second, an inventory review is conducted every month where the Company management team discuss inventory shelf life and aging, and form action plans. These action plans include inventory retention, moveout (via discount or bundling), liquidation, donation, or scrapping. Third, the Company conducts a semi-annual wall-to-wall inventory cont. Fourth, the Company conducts quality checks and run tests upon receipt of the items. Fifth, the Company's central business IT system, Microsoft Dynamics 365 Business Central, digitally records and monitors its inventory management processes. Finally, the Company have several insurances in place that are specific to its inventories to help protect to its inventories to help protect the Company from further risks such as stock throughput insurance, which covers transfer and storage of goods.

# The success of the Company's business depends in part on its ability to develop and maintain good relationships with its current and future outright sales suppliers.

The Company has long-standing working relationships with its existing suppliers. If it is unable to maintain these relationships, or if the Company lose its major principals and other key suppliers for any reason, it may not be able to continue to source products at competitive prices that both meet its standards and appeal to its customers. As a distributor, reliance on its principals for its products is the nature of the Company's operations. The Company's three (3) principals account for approximately eighty-seven percent (87%) of its purchases and ninety-nine percent (99%) of its revenues in 2022. The loss of any one of these major suppliers could have an adverse effect on the Company' sales.

Moreover, the Company's distribution arrangements with its current principals are not as exclusive partner but as authorized distributor for specific territories or channels. The territories which the principal assign to the Company my influence the scale of its operations and potential sales gains or opportunity losses. The loss of any territory or channel assigned to it could have an adverse effect on sales. The specific territories and channels assigned by each principal is national. The Company is assigned to the Philippines. On the other hand, assigned accounts include all government accounts and select private accounts.

Distribution contracts are renewed towards the expiry of the term, the lengths of which varies per agreement. It is industry practice that contracts are reviewed and renewed yearly, most especially for smaller medical equipment which is just delivered and immediately usable (plug-and-play). The Company's distribution contracts are typically renewed towards the expiry of the term. Failure to renew a contract with an existing major principal may materially and adversely affect the Company's business, financial condition, and results of operations.

As of December 31, 2022, the Company has no contract with B. Braun, but the Company has been buying, reselling, and distributing their products since 2002 to present.

For diagnostic imaging, linear accelerators and similar heavy medical equipment (as it takes months to install and commission), duration of contracts with principals extend to more than one year (maximum of three years) subject to renewal. Since Siemens/Varian products belong to this category, the term of the contract with them is three years.

The Company is the dominant distributor of all its principals. Medilines' distribution partnerships with its current principals have been maintained constantly for years: (a) although the company have no fixed contract with B. Braun Philippines, it has been buying, reselling, and distributing their products since 2002 to present or a total of 19 and (b) five years for Siemens/Varian to date. By persistently building its core strengths as a distributor of multination companies, Medilines is confident that its principals will continue to see its vital role as their long-time partner. Multinational companies rely on distributors for tactical and logistical advantages on the ground level. The Company have better understanding of the market and can help them reach their customers faster and more effectively. By further growing its network of customers, strengthening its relationships with key opinion leaders and end users, deepening its familiarity with processes from top to ground level, and by continuing to expand its logistical footprint; the Company can continue to demonstrate to its principals that it is in a better position to capture certain key accounts and geographical areas.

B. Braun has been the Company's business partner since 2002, and Medilines account for 70% of their distributor sales, thus, the Company believes that Medilines is their dominant distributor. Further, Medilines hold a dominant position in the dialysis equipment market. The Company believes that its dominance of the distributor market is a testament to its marketing and distribution expertise that is well-recognized by its principals. In the event that the Company will not be able to order or purchase products from B. Braun, as may be needed for whatever reason, it will source the items from other suppliers.

On the other hand, by strengthening its position as a distributor, the Company is also able to attract the direct competitors of its principals and principals from other healthcare categories. As a distributor, it is important for Medilines to keep its doors open to other principals, whether directly competing or complementary with its existing product lines, or from an entirely different healthcare category altogether, in case the Company is unable to maintain good relationship with its existing suppliers. In the event of disengagement, the Company believes that the healthcare market will never have a shortage of alternative viable principals.

### Dissatisfaction with the Company's customer service could prevent it from retaining its customers.

The satisfaction of customers depends in particular on the effectiveness of the Company's services, in particular, its ability to address after-sales services such as preventive maintenance and repairs, in a timely and satisfying manner. While service-related items such as warranty, maintenance and repairs are covered by the Company's principals, these are coursed through Medilines. Any unsatisfactory response or lack of responsiveness by the Company's team and by its principal's service team could adversely affect customer satisfaction and loyalty.

To manage this risk, the Company have trained its sales and marketing team to address customer needs and concerns as soon as possible. For the Dialysis Division, the Company has experienced Technical Services Managers who can readily handle queries. To ensure that the principals address service concerns coursed through the Company as soon as possible, Medilines' team ensures proper and fast coordination with the principals' service teams. The Company also constantly monitor the developments of each service request through weekly alignment meetings with its principals.

#### Any damage to the Company's brand name "Medilines" could harm its business.

The Company's brand image and reputation is a key factor in the success of its business. The Company believes that maintaining and enhancing its brand is integral to its business and to the implementation of its growth strategy. Maintaining its brand requires the Company to continue to make investments in operations, such in human resource training and IT systems. The Company's brand image may be damaged if any of its products or services fail to maintain or enhance its brand image, or if the Company fail to maintain high standards for products and services quality. The strength of the Company's brand could also be affected due to noncompliance with laws and regulations, misconduct by its employees, machine or product defects, machine or product misuse, unfavorable experience from both medical expert or patient, product recalls or liability, employee dissatisfaction with its employment practices, or other negative publicity involving the Company or its products and principals.

The Company believes this risk can be managed through its strengths and strategies to ensure competitiveness in the market. For a more detailed discussion, please refer to the Company's Strengths. However, there is no assurance that the Company can provide an effective mitigation to such risk.

### Any damage to the brand name of the Company's principals could harm the Company's reputation and its business.

The Company naturally becomes an extension of the image of the brands it distributes. Medilines business could be affected if any of its principals fail to maintain or enhance their brand image, or if they fail to maintain high standards for products and service quality. The Company's business could be affected due to their noncompliance with laws and regulations, misconduct by their employees, machine or products defects, machine or product misuse, unfavorable experience form both medical experts or patient, product recalls or liability, employee dissatisfaction, or other negative publicity. As a result, these could have an adverse effect on the Company's business, financial condition, and results of operations.

To mitigate this risk, the Company selects principals that have longstanding reliable reputations and established processes in mitigating risks, such as in the event of products recalls and other untoward situations. Medilines will not hesitate to disengage with principals and other partners that have continuous incidences of defects, delivery failures, service failures, and other factors that can negatively impact the Company's brand image. We believe that maintaining and enhancing its brand is integral to its business and to the implementation of its growth strategy.

### The Company may be subject to negative publicity, including inaccurate adverse information.

Customers value readily available information and often at on such information without further investigation or authentication or regard to its accuracy. Social media and websites immediately publish posts from users, often without filters or checks on the accuracy of the content posted. Allegations against the Company may be posted on social media, in internet chat rooms or on blogs or websites by anyone on an anonymous basis. In addition, the Company may be the target of harassment or other detrimental conduct by third parties, including from its competitors. Its reputation may be negatively affected as a result of the public dissemination of anonymous allegations or demeaning

statements about the Company's businesses even if these allegations or statements are unfounded and the Company may be required to spend significant time and money to address such allegations. Inaccurate adverse information may harm Medilines' business, and it may be able to redress or correct inaccurate posts in a timely manner, or at all.

The Company's business may become the subject of negative media coverage and public attention, which may develop strong dynamics and adversely affect its business. In addition, third parties may communicate complaints to regulatory agencies and the Company may be subject to government or regulatory investigation as a result of such complaints. There is no assurance that the Company will be able to conclusively refute such allegations in a timely manner, or at all.

Negative publicity and complaints could have a material adverse effect on the Company's business, financial condition, cash flows, results of operations, and prospects. To mitigate this risk, the Company maintains a direct line and a website that helps it engage its customer base and promote its products.

# The Company may incur liability for the medical equipment it sells that violates the intellectual property rights of third parties.

The Company and its suppliers source merchandise worldwide. Its measures implemented to minimize potential infringement of intellectual property rights of third parties may not always be successful. In the event that the medical equipment violates the intellectual property rights of third parties, the Company, in its capacity as a distributor, may be found liable for intellectual property violation and may be compelled to pay damages. Moreover, the Company cannot assure that it can successfully obtain indemnity payments from its suppliers or that such indemnity payments will fully cover all of its loss associated with its liability. If any claims alleging infringement of intellectual property rights are bought against the Company or its suppliers, the Company's reputation may also be damaged. To mitigate this risk, the Company primarily deal with the country's leading and reputable medical equipment suppliers in the medical consumables segment. The Company also undertake due diligence on third party suppliers before sources products from suppliers.

# The Company relies on information technology in its operations, and any failure of such systems could harm its ability to effectively operate its business.

Medilines' business operations are dependent on the integrity of the information technology systems supporting them, many of which have only recently been implemented. The Company manages its inventory and logistical operations through the use of various information technologies, including intranet, networked personal computers, servers, and automated inventory management systems. The Company's systems and operations may be vulnerable to damage or interruption from human error, data inconsistency, natural disasters, power loss, computer viruses, international acts of vandalism, breach of security and similar events.

The Company uses Microsoft Dynamics 365 Business Central. It is a robust and flexible business management solution from Microsoft, tightly integrated with the Office 365 suite of products. The database of Microsoft Dynamics 365 Business Central is stored on Microsoft Azure Cloud for scalability, accessibility, and security. Moreover, the Company's IT system is secured by a multilayered protection software solution that includes endpoint antivirus, endpoint security, virtualization security, mobile security, file security, and remote management. If the IT system experiences a glitch or breaks down, the software company's service team is available 24/7 to assist the Company. In case the system breaks down for a prolonged period, the Company can revert to manual without significantly affecting business operations.

# The Company may not be able to hire, retain, and train sufficient qualified personnel to support its operations and the Company may be subject to increased labor costs.

The Company's operations are streamlined. Its business is run by select individuals, some of whom possess the required technical and clinical knowledge about its medical devices. The success of the Company's business depends on its ability to hire, train, and retain the right people with the requisite, sometimes specialized, skills and know how to serve its customers. If the Company experiences difficulties in maintaining a qualified workforce, its ability to compete effectively in its target markets, provide high-quality customer service, and execute its business strategy could be adversely impacted, and its results of operations could in turn be negatively affected.

The Company have structures in place that helps hire, train, and retain the right people. The Company have developed a reputation of good standing in its industry that helps attract qualified and experienced applicants, retain good talent, and prevent regrettable attrition. The Company does not hesitate to invest in the right talent. It solicits the assistance of third-party employment services for urgent job postings. The Company is known to invest in training for both hard and soft skills that its employees need to do their jobs well. The Company promotes job satisfaction to retain key employees by providing them with attractive benefits and bonuses, and via job promotion, among others. The Company undergo continuous review and updating of its hiring and renumeration policies. It also conducts salary surveys yearly to assess the Company's competitiveness among its industry comparators.

# The Company's operations have significant liquidity and capital requirements and depend on the availability of adequate financing on reasonable terms, and if the Company is unable to borrow sufficient capital, it could have a significant negative effect on its business.

The Company's operations have significant liquidity and capital requirements. It requires significant cash to purchase sufficient inventory in advance of anticipated demand, and the Company have invested significant capital in its business and expect to continue to make similar investments in the future. The Company expects to continue to incur significant capital expenditures going forward, as it continues to expand its products network.

The Company sources its funding from a combination of cash flow from operations, working capital lines, and longterm debt. It may not be able to fund capital expenditures and working capital requirements solely from cash from its operating activities or existing cash or proceeds from the Offer, and the Company may not be able to obtain additional debt or equity financing. The Company may not be available as and when required. If the Company incur additional debt, it will result in increased debt service obligations and could result in additional operating and financing covenants, or liens on its assets, that will restrict its operations. Without required financing, the Company may not be able to continue its operations, hire, train, and retrain employees or respond to competitive pressures. The Company's ability to obtain additional funding will be subject to various factors, including general market conditions, its operating performance, the market's perception of its growth potential, lender sentiment, and its ability to incur additional debt in compliance with other contractual restrictions, revenue and cash flow from operations and its ability to manage costs and working capital successfully. Any inability to access favorable debt financing may adversely impact the Company if it experiences cash flow shortfalls in the future or wish to raise funds to take advantage of unanticipated opportunities or respond to changing business conditions or unanticipated competitive pressures. The Company's ability to obtain additional funding will be subject to various factors, including general market conditions, its operating performance, the market's perception of the Company's growth potential, lender sentiment, and the Company's ability to incur additional debt in compliance with other contractual restrictions, revenue, and cash flow from operations, and its ability to manage costs and working capital successfully. Any inability to access favorable debt financing may adversely impact the Company if it experiences cash flow shortfalls in the future or wish to raise funds to take advantage of unanticipated opportunities or respond to changing business conditions or unanticipated competitive pressures. In addition, the Company cannot assure that its future financing requirements would not involve equity issuances that would be dilutive to holders of its capital stock. There can be no assurance that necessary financing will be available in amounts or on terms acceptable to the Company, or at all.

If the Company fails to raise sufficient additional funds, it may be required to delay or abandon some of its planned future expenditures or aspects of its current operations, and its financial condition and results of operations may be materially and adversely affected.

To mitigate these risks, the Company relies on its continuous good relationship with banks and other credit institutions for favorable rates and terms. The Company also relies on its continuous good relationships with its principals and suppliers for acceptable prices and terms, and for renegotiations when needed. Finally, the Company constantly put its focus on profitability by managing its costs and investing on only profitable projects.

### The Company's margins may be affected by increases in its operating and other expenses.

The Company's operations may be subject to increases in operating and other expenses due to a number of factors including, but not limited to, any of the following:

- Increase in rent;
- Increases in repair and maintenance costs for the office and warehouses, and construction costs related to fitout of new warehouses;
- A change in laws, regulations or government policies which increases the cost of compliance with such laws regulations or policies;
- Increases in service costs;
- Increases in labor costs;
- Increases in the rate of inflation;
- Adverse changes in the cost of existing and future debt financing;
- Increases in insurance premiums;
- Increases in the cost of utilities;
- Increases in property taxes and other statutory charges; and
- Increases in distribution cost.

Any increase in the Company's operating and other expenses will have an impact on its cash flow. Due to the nature of its business, the Company's margins may be affected by increases in its operating and other expenses. The resulting buffer available to account for changes to costs is consequently small. If the Company does not generate revenue sufficient to meet its operating expenses and debt service and capital expenditure requirements, its business, results of operations, and financial condition could be materially and adversely affected. To mitigate this risk, the Company continuously strive to improve its margin efficiencies by controlling its operating costs and leveraging its strong relationships with its key partners and suppliers to control the Company's procurement costs.

# The Company's business is sensitive to changes in purchase and selling prices.

The Company's margins are sensitive to price increases in the products sold. Wherever practicable, the Company seeks to put in place supply contracts which ensure the supply of products for the period that it is anticipated to be offered and in such quantities as its forecasts require. There can be no assurance that the Company will be able to successfully contain the growth of its purchase prices. If these prices do rise, the Company may need to pass all or a portion of these additional costs on to its customers to maintain its gross profit margins. However, it may not be possible for the Company to significantly increase its prices to offset price increase, particularly if its main competitors maintain a lower price.

As competition in the market intensifies, any unilateral price increases may lead to declines in sales, loss of market share and other adverse consequences. Consequently, the Company may be significantly constrained in its pricing policy. In the event that the Company is unable to pass increases in prices charged by its suppliers on to its customers, its financial condition and results of operations may be materially and adversely affected.

To mitigate this risk, the Company constantly harp on the quality image of its principals as well as the advanced technical specifications of its medical equipment. Especially for devices that require high capital outlays, customers require quality of product and service (like warranties and other after sales services), as well as specific technical functionalities and advanced features. The Company also leverages on its competitive strengths and strategies to continue to maintain an elevated customer experience, efficient service, and reliable brand image.

# Volatility in the value of the Peso against the US dollar and other currencies could adversely affect the Group's businesses.

During the last decade, the Philippine economy has from time-to-time experienced volatility in the value of the Peso and limited availability of foreign exchange. In July 1997, the BSP announced that it would allow market forces to determine the value of the Peso. As a result, the value of the Peso underwent significant fluctuations between July 1997 and December 2004 and the Peso declined from approximately ₱29.00 to U.S. \$1.00 in July 1997 to ₱56.18 to U.S.\$1.00 by December 2004. In recent years, the Peso has generally appreciated, and the exchange rate (period average) was ₱42.47 in 2013, ₱44.40 in 2014, and ₱45.54 in 2015.

While the value of the Peso has recovered since 2010, its valuation may be adversely affected by certain events and circumstances such as the strengthening of the U.S. economy, the rise of the interest rates in the U.S. and other events affecting the global markets or the Philippines, causing investors to move their investment portfolios from the riskier emerging markets such as the Philippines. Consequently, an outflow of funds and capital from the Philippines may occur and may result in increasing volatility in the value of the Peso against the U.S. Dollar and other currencies As of December 31, 2022, according to BSP data, the Peso has depreciated by 10.53% to ₱56.120 per U.S.\$1.00 from ₱50.774 per U.S.\$1.00 at the end of 2022.

The revenues of the Group are predominantly denominated in Pesos while a small percentage is in foreign currency. The products are imported by the principals and the revenues of the Company are primarily in Philippine Pesos.

There can be no assurance that the Peso will not depreciate further against other currencies and that such depreciation will not have an adverse effect on the Philippine economy and on the Group's businesses.

### Any future changes in PFRS may affect the financial reporting of the Company.

PFRS continues to evolve as standards and interpretations are promulgated and come into effect. For example, PFRS 16 replaces the accounting requirements for leases under the old standard (PAS 17, Leases). The new standard requires all leases, except for short-term and low-value leases, of a lessee to be reported on the statement of financial position as an asset and liability. PFRS 16 became effective for annual periods beginning on or after January 1, 2019. The Company have adopted PFRS 16 retrospectively with the cumulative effect of initial application recognized on January 1, 2019, as permitted under the transitional provisions of the standard and therefore comparative information is not required to be restated. The adoption of PFRS 16 has resulted in changes in the accounting of the Company's lease transactions. Prior to 2019, lease payments in respect of warehouse facilities were treated as rent expense. Upon adoption of this standard, the present value of future lease payments throughout the expected lease period, including probably lease extensions, are recognized as lease liability and the corresponding right-of-use asset is recognized in view of the right obtained by the lessee to use the relevant facilities. Under the Company's statements of comprehensive income, amortization, and interest expense on lease liability are recognized in 2019 while rent expense was recognized in 2018 and 2017. To mitigate any potential risk to the Company, it shall ensure close coordination with its auditors and full compliance with relevant regulations.

# The Company is subject to the risk of litigation and other legal proceedings in the ordinary course of business.

Although the Company is not party to any material ongoing litigation, it may be adversely affected by complaints and litigation from customers or regulatory authorities resulting from product quality, illness, injury, or other safety concerns or other issues stemming from one or more products, their packaging or advertising. The Company requires its product suppliers to satisfy certain standards regarding the quality and specification of its products. Medilines currently does not have any product liability insurance. In the event of a product liability claim or product recall being required in circumstances where the financial consequences are not satisfied by a supplier, it may have a material adverse effect on the Company's financial performance. Any such litigation claims or complaints and any adverse publicity surrounding such allegations and/or actions could materially adversely affect the Company's business, reputation, financial condition, and/or operating results.

To mitigate this risk, the Company strives to maintain good relationship with customers, suppliers, contractors, regulators, and other parties it regularly deals with. The Company also endeavors to amicably discuss and resolve potential disputes, resort to alternative methods of dispute resolution, and exhaust all legal remedies available.

#### The Company is subject to various risks for which it may not be adequately insured.

The Company maintains comprehensive property and liability insurance that it considers to be insurance coverage customary in its industry. Its Stock Throughput Insurance, a cargo insurance, provides end-to-end cover for its stocks. Nonetheless, such insurance does not cover all risks associated with its business. Accidents and other events could potentially lead to interruptions of its operations or cause it to incur significant costs, all of which may not be fully covered by the Company's insurance policies. As Medilines expand its product offerings and operations, its inventory levels will increase, for which obtaining additional insurance coverage may be required. In addition, its insurance coverage is subject to various limitations and exclusions, retention amounts, and limits, and the Company does not maintain business interruption insurance or product liability insurance. Furthermore, if any of its insurance providers becomes insolvent, it may not be able to successfully claim payment from them. Moreover, the Company's insurance policies and terms of coverage will be available on commercially reasonable terms in the future. Any material increases in insurance rates, decrease in available coverage or any failure to maintain adequate insurance in the future could adversely affect our business, financial condition, and results of operations.

To mitigate this risk, the Company believes it has insurance coverage in-line with industry standards and requirements. The Company has various insurance policies Stock Throughput Policy on the imported inventory from plan and locally sourced stocks from declared warehouses up to its final destination. Stock Throughput Policies include coverage in cases of fire lightning, earthquake, typhoon, flood, vehicle impact, landslide, riot and strike, malicious damage, among others. Additional non-standard insurance policy such as Contractors All Risk and Erection All Risk Insurance are considered for projects with construction and installation activities. These insurance policies should provide optimal protection up to project completion. To manage the risk of failing to assert the Company's claim on insurance, a protocol will be set-up to properly monitor, document, assess, and report incidents that are covered by insurance policies in place.

#### The Company is highly dependent on business with government hospitals.

Majority of the Company's customers are government hospitals whose purchases are done through competitive public bidding. Revenues from sales to government hospitals accounted for approximately 93% of its revenues in 2022. The Company relies heavily on the bidding process which is subject to delays, changes in requirements, and standards, as well as changes in regulations. Public biddings provide very detailed specifications which the Company's products, thought in the same product line, may not meet. Due to the quality tier of the products the Company carries, it may not be able to provide competitive prices. There can be no assurance that it will win the future biddings or procurement projects which it may participate in.

New laws, rules or regulations, or revisions to existing laws, rules or regulations, could impose additional restrictions and requirements on the bidding process. As a result, the Company might not be able to win bids, and in the process, lose customers.

In a similar manner, the Company is also dependent to the business with the DOH which is the Company's single largest customer. The spending behavior of the department is subject to a multitude of factors which may either increase or decrease the size of its procurement of medical equipment that it lets third-party providers such as Medilines bid for.

The risk is naturally offset by the statutory structure of such bidding procedures as earlier stated that when the DOH does bit out requirements, funds are already required to be obligated by the government. This ensures that the pipeline of projects that Medilines bid for are already funded and that their respective funding could only be spent on the purpose specified by law.

To further mitigate this risk, the Company also diversifies its client base which shall be aided by the continued nationwide vaccination rollout which will help restart the economy. Because of this, the Company will be able to continue to achieve the optimum balance between government and private accounts, as medical institutions slowly reopen to other services. Currently, the Company is taking steps in expanding its business sin private accounts by

prioritizing established private hospitals or groups of hospitals that have a more solid financial position amidst the pandemic.

#### The Company is subject to customer credit risks and payment defaults by customers.

Exposure to customer credit risks and payment defaults by customers could have a material adverse effect on the Company's financial condition, results of operations, and liquidity. Majority of this risk involves smaller private entities, which includes hospitals and sub-dealers, whose operations and financial standing have higher vulnerability to economic shocks, financial crises, and other risks. Purchases of government hospitals have more secure payment provision as these are guided by the stipulations of RA 9184, otherwise known as the Government Procurement Reform Act, which states that an approved budget of the contract must exist prior to any public bidding.

The Company's trade receivables stood at P1,766 million and 1,477 million as of December 31, 2022, and December 31, 2021. The following table summarizes the portion of the trade and other receivables (excluding advances to suppliers and advances to employees, which are considered non-financial assets, and receivables from public entities, which are separately assessed below) that are past their due dates as of December 31, 2022, and December 31, 2021.

# December 31, 2022

		G	ross carrying		
		a	mount as at		
		D	ecember 31,		
	Expected loss 2022 (in million				
Days past due	rate	pesos)			oss allowance
0 -120	0.00%	₽	720,558,402	₽	-
121 - 180	0.00%		126,403,994		-
181 - 365	0.00%		152,020,025		-
Above 365	13.15%	532,319,472 34,217,038			34,217,038
		₽1	,531,301,893	₽	34,217,038

### December 31, 2021

	Gross carrying						
		amount as at					
		December 31,					
	Expected loss	20	021 (in million				
Days past due	rate		pesos)	Lo	oss allowance		
0 -120	0.00%	₽	794,488,808	₽	-		
121 - 180	0.00%		107,006,138		-		
181 - 365	0.00%		180,877,069		-		
Above 365	12.94%	255,063,580			33,017,152		
		₱1	,337,435,595	₽	33,017,152		

The Company mitigates this risk by prioritizing business with government accounts, whose payments are secured, and with established private hospitals or groups of hospitals that have more stable operations and financial position. The Company also have a strict process of accrediting new private customers and approval of credit terms. Every new private customer must submit a Credit Application Form with trade references from at least three (3) of their existing customers, and attached documents which include BIR 2303, License to Operate, Income Tax Return, and Department

of Trade and Industry Certificate of Registration. At the same time, the Company performs credit investigation through its premium subscription in CIBI Information, Inc., the Philippines' first and only credit reporting agency. The Credit Application Form, its attachments, and the findings from CIBI Information Inc., will then help the company reach a sound decision whether to approve the appropriate credit terms with each customer. Usually, new customers are approved only on cash on delivery terms, or terms consisting of a down payment and the balance payment in the form of post-dated checks. The Company reviews credit terms annually and provide more laxed terms to customers with longstanding relationships and consistent good standing.

### The Company is subject to the risk of defaulting on its loan obligations.

The Company has existing loan obligations. These are short term and working capital in nature which have a current match on the current asset. Events beyond the control of the Company, including prevailing economic, financial, and industry conditions may affect the ability of the Company to comply with covenants contained in its loan obligations. Any default by the Company on its existing debt covenants could adversely affect the business and the liquidity and financial condition of the Company. Any default by the Company may result to the possibility of the foreclosure of mortgages on the Company's properties securing the loan obligations.

To manage this risk, the Company develops, executes, and regularly reviews its borrowing or financing plans with its banking partners. In addition, the company also exercises prudent financial risk management by maintaining a current ratio or working capital ratio of above 1.00. As of December 31, 2022, the Company's current ratio is 2.00.

# The Company is subject to various laws and regulations, and any violations of applicable laws or regulations or charges to such laws and regulations could adversely affect its business and its results of operations.

The Company's business and operations are subject to a wide range of laws and regulations, including those relating to employment, working conditions, consumer protection, the environment, competition, trade, and intellectual property. The primary regulations applicable to its operations include standards regulating public bidding, packaging safety, construction, business permits, fire safety, and sanitation.

In addition, all construction and development plans are required to be filed with and approved by the local government unit concerned. The requirements of each local government unit may vary but in general, approval of such plans is conditional upon, among other things, the developer's financial, technical, and administrative capabilities and, where the warehouse site is leased, presentation of the lease contract or authority from the registered owner of the site authorizing the construction or fit-out of the warehouse. There can be no assurance that the Company will be able to obtain the relevant governmental approvals for its offices and warehouses or that when given, such approval will not be revoked. There can also be no assurance that the Company will continue to pass ongoing consumer safety and quality inspections in all of its warehouse locations.

New laws, rules or regulations, or revisions to existing laws, could impose additional restrictions and requirements on the Company's business and operations and could result in additional compliance costs, capital expenditures or other costs. As a result, the Company could experience disruptions to its operations and be unable to execute its business strategy, and its result of operations could be adversely affected. In addition, its ability to comply with applicable laws and regulations can be affected by a variety of factors, including the effectiveness of its compliance and risk management policies, the ability of its management to adequately monitor its operations and intentional or unintentional misconduct or errors of its officers, employees, affiliates, or other parties with whom it does business. If the Company fails to comply with applicable laws and regulations, it may be subject to investigations, fines, penalties, sanctions, and private litigation, and it could lose regulatory permissions or licenses necessary for its business or experience harm to its reputation.

The Company believes, to the best of its knowledge, that it has, at all relevant times, materially complied with all applicable laws, rules and regulations, and has established a strong compliance culture to ensure that all requirements, permits, and approvals are obtained in a timely manner.

# The Company may fail to fulfill the terms and conditions of licenses, permits, and other authorizations, or fail to renew them on expiration.

The Company is required to maintain licenses, permits, and other authorizations, including those relating to certain construction activities for new and existing warehouses, licenses to operate from the Food and Drug Administration ("FDA"), and are also required to obtain and renew various permits, including business permits and permits concerning, for example, health and safety, environmental standards and distribution standards. Its licenses, permits, and other authorizations contain various requirements that must be complied with to keep such licenses, permits, and other authorizations valid. If the Company fails to meet the terms and conditions of any of its licenses, permits or other authorizations necessary for its operations, these may be suspended or terminated, leading to temporary or potentially permanent closing of warehouses, suspension of construction activities or other adverse consequences. In addition, it cannot be certain that any given license, permit, or authorization will be deemed sufficient by the relevant governmental authorities to fully cover activities conducted in reliance on such license, permit, or authorization.

The Company regularly monitors its permits and approval to ensure that all are properly renewed and maintained. There can be no assurance that it will continue to be able to renew the necessary licenses, permits and other authorizations for its warehouses as necessary or that such licenses, permits, and other authorizations will not be revoked. If the Company is unable to obtain or renew them or are only able to do so on unfavorable terms, this could have an adverse effect on its business, financial condition, and results of operations.

# Continued compliance with, and any changes in, environmental laws and regulations may adversely affect the Company's results of operations and financial condition.

The Company is subject to various laws relating to environmental matters. Such laws provide that it may be made liable for the costs of removal of certain hazardous substances and clean-up of certain hazardous locations. The failure to remove or clean-up such substances or locations, if any, could adversely affect its operations on such sites and could potentially also result in claims against the owner by the claimants.

In addition, the Company cannot predict what environmental legislation or regulations will be enacted or amended in the future, how existing or future laws or regulations will be enforced, administered, or interpreted, or the amount of future expenditures that may be required to comply with these environmental laws or regulations or to respond to environmental claims. The introductions or inconsistent application of, or changes in, laws and regulations applicable to its business could have an adverse effect on business, financial condition, and results of operations.

To manage this risk, the Company maintains strong relationships with regulators and regularly communicate with them on any proposed changes to applicable regulations.

### The Company is part to a number of related party transactions.

Certain companies controlled by Mr. Virgilio B. Villar enter into significant commercial transactions with Medilines. The Company enters into a number of transactions with related parties, which primarily consists of (1) Asya Medika, Inc., a company that distributes medical products for the hospital's day-to-day operating room procedures, otherwise known as Life Support machines and consumables; and (2) Medpro Medical Suppliers, Inc., a company that sells medical supplies and disposables catering only to wholesalers. It is to be noted that Mr. Villar is only a beneficial owner of Medpro Medical Suppliers, Inc.

The Company's related party transactions are described in greater details under the notes to its financial statements. The Company's practice is to enter into contracts with these affiliated companies on commercial terms which are at least as favorable as the terms available to or from non-affiliated parties.

Such interdependence may mean that any material adverse changes in the operations or financial condition of the companies which are controlled by Mr. Virgilio B. Villar could adversely affect its results of operations.

Under Section 50 of the National Internal Revenue Code, in the case of two or more businesses owned or controlled directly or indirectly by the same interests, the BIR Commissioner is authorized to distribute, apportion, or allocate gross income or deductions between or among such businesses upon determination of the necessity to prevent evasion

of taxes or to clearly reflect the income of any such business. On January 23, 20213, the BIR issued Regulation No. 2-2013 on Transfer Pricing Regulations (the "Transfer Pricing Regulations") which adheres to the arm's length methodologies set out under the Organization for Economic Cooperation and Development Transfer Pricing Guidelines in addressing Base Erosion and Profit Shifting. The Transfer Pricing Regulations are applicable to crossborder and domestic transactions between related parties and associated enterprises. The Transfer Pricing Regulations defines related parties as two or more enterprises where one enterprise participates directly or indirectly in the management, control, or capital of the other; or if the same persons participate directly or indirectly in the management, control, or capital of the enterprises. The arm's length principle requires the transaction with a related party to be made under comparable conditions and circumstances as a transaction with an independent party such that if two related parties derive profits at levels above or below comparable market levels solely by reason of the special relationship between them, the profits will be deemed as non-arm's length. In such a case, the BIR pursuant to the BIR Commissioner's authority to distribute, apportion or allocate gross income or deductions between or among two or more businesses owned or controlled directly or indirectly by the same interests (if such is necessary in order to clearly reflect the income of such business), may make the necessary transfer pricing adjustments to the taxable profits of the related parties to ensure that taxpayers clearly reflect income attributable to controlled transactions and to prevent the avoidance of taxes with respect to such transactions. While the Company believes that it enters into transaction with related parties on an arm's length basis and documented pursuant to the Transfer Pricing Regulations, there can be no assurance that the BIR will confirm these transactions as arm's length on the basis of the Transfer Pricing Regulations and there can be no assurance that any transfer pricing adjustments by the BIR will not have a material adverse effect on its business, financial condition, or results of operations.

The Company can provide no assurance that its level of related party transactions will not have an adverse effect on its business or results of operations. To mitigate this risk, the Company has adopted a Related Party Transaction policy in line with corporate governance requirements applicable to publicly listed companies.

### The Company's business and operations are dependent upon key executives.

Medilines' key executives and members of management have greatly contributed to its success with their knowledge, business relationships, and expertise. If the Company is unable to fill any vacant key executive or management positions with qualified candidates, is business, operating efficiency, and financial performance may be adversely affected.

To mitigate this risk, Medilines has a succession planning program in place. The Company has been developing its middle management through continuous hiring and training and will continue to do so in order to prevent a potential void in any of its key positions.

# **RISKS RELATING TO THE PHILIPPINES**

# The Company's business activities and assets are based in the Philippines, therefore, any downturn in the Philippine economy could have a material adverse impact on its business, financial condition, result of operations, and prospects.

The Philippine has experienced periods of slow or negative growth, high inflation, significant devaluation of the Philippine Peso, and the imposition of exchange controls. We cannot assure prospective investors that one or more of these factors will not negatively impact the purchasing power of Philippine consumers. Demand for many of these factors will not negatively impact the purchasing power of Philippine consumers. Demand for many of the products carried by the Company is tied closely to domestic consumer purchasing power and disposable income levels. Any decrease in consumer purchasing power and disposable income levels could have a material adverse effect on the business, operations, and financial condition of the Company.

There is still some uncertainty as to the economic prognosis in the US and in Europe, as well as the global economy in general, which could cause economic conditions in the Philippines to deteriorate. Any future deterioration in economic conditions in the Philippines could materially and adversely affect the Company's financial position and results of operations, including the Company's ability to grow its business, and its ability to implement its business strategies. Changes in the conditions of the Philippine economy could materially and adversely affect the Company's business, financial condition or results of operations.

Any downturn in the Philippine economy may have a negative impact on consumer sentiment and general business conditions in the Philippines, which may materially reduce the revenues, profitability and cash flows of the Company.

# Political instability in the Philippines may have a negative effect on the Philippine economy and business environment which could have material adverse impact on the Company's business.

The Philippines has from time to time experienced political and military instability. In recent history, there has been political instability in the Philippines, including impeachment proceedings against two former presidents and the chief justice of the Supreme Court of the Philippines, hearings on graft and corruption issues against various government officials, and public and military protests arising from alleged misconduct by previous and current administrations. There can be no assurance that acts of political violence will not occur in the future and any such events could negatively impact the Philippine economy. An unstable political environment may negatively affect the general economic conditions and operating environment in the Philippines, which in turn could have a material adverse effect on the business, operations, and financial condition of the Company.

The Company may also be affected by changes in government policies in the Philippines. Such regulatory changes may include (but are not limited to) the introduction of new laws and regulations that could impact the Company's business.

There can be no assurance that the current or any new administration will continue to implement social and economic policies that promote a favorable and stable macroeconomic and business environment. Policy instabilities or fundamental change of policy directions, including those with respect to Philippine foreign policy, may lead to an increase in political or social uncertainty and the loss of investor confidence in the Philippines. Any potential instability could have an adverse effect on the Philippine economy, which may impact our business, prospects, financial condition and results of operations.

# Natural and other catastrophes, including severe weather conditions, may materially disrupt the Company's operations and financial conditions.

The Philippines has experienced several major natural catastrophes over the years, including typhoons, droughts, volcanic eruptions and earthquakes. There can be no assurance that the occurrence of such natural catastrophes will not materially disrupt our operations, and consequently, may adversely affect our business, financial condition and results of operations.

Further, we do not carry any insurance for certain catastrophic events, and there are certain losses for which we cannot obtain insurance at a reasonable cost or at all. We also do not carry any business interruption insurance. Any material uninsured loss could materially and adversely affect our business, financial condition and results of operations.

# Acts of terrorism could destabilize the country and could have a material adverse effect on the Company's assets and financial condition.

The Philippines has been subject to a number of terrorist attacks in the past several years. The Philippine army has been in conflict with various groups which have been identified as being responsible for kidnapping and terrorist activities in the Philippines as well as clashes with separatist groups. In addition, bombings have taken place in the Philippines, mainly in cities located in the southern part of the country.

An increase in the frequency, severity or geographic reach of these terrorist acts, violent crimes, bombings and similar events could have a material adverse effect on investment and confidence in, and the performance of, the Philippine economy. Any such destabilization could cause interruption to our business and materially and adversely affect our financial conditions, results of operations and prospects.

Continued conflicts between the Government and separatist groups could lead to further injuries or deaths by civilians and members of the Armed Forces of the Philippines, which could destabilize parts of the Philippines and adversely affect the Philippine economy. There can be no assurance that the Philippines will not be subject to further acts of terrorism or violent crimes in the future, which could have a material adverse effect on our business, financial condition, and results of operations.

# Territorial disputes with China and a number of Southeast Asian countries may disrupt the Philippine economy and business environment.

Competing and overlapping territorial claims by the Philippines, the PRC and several Southeast Asian nations (such as Vietnam, Brunei and Malaysia) over certain islands and features in the West Philippine Sea (South China Sea) have for decades been a source of tension and conflict.

The PRC claims historic rights to nearly all of the West Philippine Sea based on its so-called "nine-dash line" and in recent years dramatically expanded its military presence in the sea, which has raised tensions in the region among the claimant countries. In 2013, the Philippines became the first claimant country to file a case before the Permanent Court of Arbitration, the international arbitration tribunal based at the Hague, Netherlands to legally challenge claims of the PRC in the West Philippine Sea and to resolve the dispute under the principles of international law as provided for under the United Nations Convention on the Law of the Sea. In July 2016, the tribunal rendered a decision stating that the Philippines has exclusive sovereign rights over the West Philippine Sea (in the South China Sea) and that the "nine-dash line" claim of the PRC is invalid. The Government, under the current administration, has taken measures to de-escalate tensions concerning the territorial dispute with the PRC.

There is no guarantee that the territorial dispute between the Philippines and other countries, including the PRC, would end or that any existing tension will not escalate further, as the PRC has taken steps to exercise control over the disputed territory. In such event, the Philippine economy may be disrupted, and its business and financial standing may be adversely affected.

Any deterioration in the Philippine economy as a result of these or other factors may adversely affect the Company's operations. In particular, further disputes between the Philippines and other countries may lead to reciprocal trade restrictions or suspension of visa-free access and/or overseas Filipinos permits. Any such developments could materially and adversely affect the Company's business, financial condition and results of operations.

### Any decrease in the credit ratings of the Philippines may adversely affect the Company's business.

The Philippines is currently rated [investment grade] by major international credit rating agencies such as Moody's, Standard & Poor's and Fitch. In May 2020, the Philippines received its first credit rating outlook downgrade in 15 years after Fitch lowered the country's credit outlook to negative from stable due to the economic fallout from the COVID-19 pandemic. As of July 16, 2020, Moody's has affirmed the Philippines Baa2 rating with stable outlook. On January 10, 2021, Fitch affirmed the Philippines' long-term foreign-currency issuer default rating at BBB, noting that the outlook is stable. On July 12, 2021, however, Fitch revised the outlook of the Philippines to negative, although its long-term foreign-currency issuer default rating remained at BBB. The change in outlook was attributed to the potential scarring effects, and possible challenges associated with unwinding the exceptional policy response to the COVID-19 health crisis and restoring sound public finances as the pandemic recedes.

As of October 27, 2022, S&P maintained its BBB+ long-term credit rating for the Philippines with a stable outlook, and also affirmed its A-2 short-term credit rating for the Philippines. While Moody's and S&P retained the sovereign rating and stable outlook, no assurance can be given that these agencies will not in the future downgrade the credit ratings of the Government and, therefore, Philippine companies, including the Company. As a systemic risk, the Company cannot provide assurance of effective mitigation. Any such downgrade could have an adverse impact on the liquidity in the Philippine financial markets, the ability of the Government and Philippine companies, including the Company, to raise additional financing and the interest rates and other commercial terms at which such additional financing is available.

# LEGAL PROCEEDINGS

The Company is not involved in any material litigation, arbitration, or similar proceedings, and it is not aware of any such proceedings pending or threatened against it or any of its properties which are or might have material effect on the business or financial position of the Company.

# PART 2 – OPERATIONAL AND FINANCIAL INFORMATIONS

### MARKET FOR REGISTRANT'S COMMON EQUITY AND RELATED STOCKHOLDER MATTERS

### **Market Information**

The Company has outstanding 2,748,961,800 common shares. All common shares are listed and traded principally on the Philippine Stock Exchange, Inc ("PSE") as of December 31, 2022. The closing price on December 31, 2022, the last trading date of the year, is P0.69 per share.

The following are the quarterly high and low prices, as well as the closing price of the company's shares traded in the PSE:

	2021		2022			2023			
Quarter	High	Low	Close	High	Low	Close	High	Low	Close
1st	-	-	-	1.24	0.80	0.87	0.80	0.61	0.63
2nd	-	-	-	0.90	0.54	0.58	-	-	-
3rd	-	-	-	0.80	0.57	0.63	-	-	-
4th	1.70	1.20	1.29	0.87	0.60	0.69	-	-	-

The market capitalization of the Company as of June 5, 2023, was approximately ₱1,538,116,048.00 based on the closing price of ₱0.56 per share.

### Holders

The following table sets forth the stockholders of record of the Company as of December 31, 2022:

	Number of shares	%
Share holde r	Subscribed	Owne rship
Virgilio B. Villar	1,005,002,800.00	36.5455%
PCD Filipino	806,522,600.00	29.3281%
Two On, Inc.	600,000,000.00	21.8182%
Ma. Theresa V. Villar	319,996,000.00	11.6362%
PCD Non Filipino	11,463,400.00	0.4169%
Rene Golangco	7,000,000.00	0.2545%
Juan Trinidad Lim	10,000.00	0.0004%
Jennifer T. Ramos	2,000.00	0.0001%
Jesus san Luis Valencia	2,000.00	0.0001%
Maria Ptricia Dolor V. Yambing	400.00	0.0000%
Norman K. Macapagal	400.00	0.0000%
Fernando Sixto V. Segovia	400.00	0.0000%
Brian N. Edang	400.00	0.0000%
Gerardo J. Guerrero	400.00	0.0000%
Total	2,750,000,800.00	100.0000%

### **Dividends and Dividend Policy**

### Liquidation and Requirements

Under Philippine law, a corporation can only declare dividends to the extent that it has unrestricted retained earnings that represent the undistributed earnings of the corporation which have not been allocated for any managerial, contractual, or legal purpose and which are free for distribution to the shareholders as dividends. The amount of retained earnings available for declaration as dividends may be determined pursuant to regulations issued by the SEC.

The approval of the board of directors is generally sufficient to approve the distribution of dividends, except in the case of stock dividends which requires the approval of stockholders representing not less than two-thirds of the outstanding capital stock at a regular or special meeting duly called for the purpose.

The Revised Corporation Code of the Philippines generally requires a Philippine corporation with retained earnings in excess of 100% of its paid-in capital to declare and distribute as dividends the amount of such surplus. Notwithstanding this general requirement, a Philippine corporation may retain all or any portion of such surplus in the following cases: (i) when justified by definite expansion plans approved by the board of directors of the corporation; (ii) when the required consent of any financing institution or creditor to such distribution has not been secured; (iii) when retention is necessary under special circumstances, such as when there is a need for special reserves for probable contingencies; or (iv) when the non-distribution of dividends is consistent with the policy or requirement of a Government office.

### **Record Date and Payment Date**

Pursuant to existing SEC rules, any declaration of cash dividends must have a record date not less than 10 nor more than 30 days from the date of declaration. For stock dividends, the record date should not be less than 10 nor more than 30 days from the date of the shareholders' approval. In either case, the set record date is not to be less than 10 trading days from receipt by the PSE of the notice of declaration of dividend. In the event that a stock dividend is declared in connection with an increase in authorized capital stock, the corresponding record date is to be fixed by the SEC.

In relation to foreign shareholders, dividends payable may not be remitted using foreign exchange sourced from the Philippine banking system unless the investment was first registered with the BSP.

Pursuant to the "Amended Rules Governing Pre-emptive and other Subscription Rights and Declaration of Stock and Cash Dividends" of the SEC, all cash dividends and stock dividends declared by a company shall be remitted to PDTC for immediate distribution to participants not later than 18 trading days after the record date (the "Payment Date"); provided that in the case of stock dividends, the credit of the stock dividend shall be on the Payment Date which in no case shall be later than the stock dividends' listing date. If the stock dividend shall come from an increase in capital stock, all stock dividends shall be credited to PDTC for immediate distribution to its participants not later than 20 trading days from the record date set by the SEC, which in no case shall be later than the stock dividends' listing date.

# **Dividend Policy**

Pursuant to a board approval on 2 August 2021, the Company intend to maintain an annual dividend payment ratio of 10% to 30% of net income after tax for the preceding fiscal year, payable primarily in cash. However, the Board of Directors, in its discretion, may decide to declare dividends to be payable in property or shares. The declaration of dividends shall also be subject to the requirements of applicable laws and regulations, compliance with the Company's loan covenants and other circumstances which restrict the payment of dividends. The Board, may, at any time, modify such dividend payout ratio depending upon the results of operations and future projects and plans and other considerations.

Dividends shall be declared and paid out of the Company's unrestricted retained earnings which shall be payable in cash, property or sock to all shareholders on the basis of outstanding stock held by them. Unless otherwise required by law, the Board, at its sole discretion, shall determine the amount, type and date of payment of the dividends to the shareholders, taking into account various factors, including:

- The level of earnings, cash flow, return on equity and retained earnings;
- Results and financial condition at the end of the year in respect of which the dividend is to be paid and expected financial performance;
- The projected levels of capital expenditures and other investment programs;
- Restrictions on payments of dividends that may be imposed on the Company by any of its financing arrangements and current or prospective debt service requirements; and
- Such other factors as the Board deems appropriate.

# History of Dividend Payment

On December 26, 2019, the Company's Board of Directors declared stock dividends in the amount of ₱286.30 million for stockholders of record as of December 31, 2019. The stocks were distributed on December 31, 2019.

On June 30, 2021, the Company's Board of Directors declared cash dividends in the amount of ₱255.00 million payable to stockholders of record as of June 30, 2021. The cash dividends were partially paid on August 18, 2021.

On May 24, 2022, the Company's Board of Directors declared cash dividends in the amount of ₱16.96 million payable to stockholders of record as of June 7, 2022. The cash dividends were distributed on June 28, 2022.

On August 17, 2022, the Company's Board of Directors declared cash dividends in the amount of ₱8.48 million payable to stockholders of record as of September 1, 2022. The cash dividends were distributed on September 22, 2022.

The Company did not declare dividends in the years ended December 2018 and 2020.

# Recent Sales of Unregistered or Exempt Securities, including Recent Issuance of Securities Constituting an Exempt Transaction

On 27 July 2021, with the approval by the SEC of the increase in the Company's authorized capital stock from P400,000,000.00 dividend into 400,000 common shares with a par value of P1,000.00 per common share to P1,000,000,000.00 dividend into 4,000,000,000 common shares with par value of P0.25 per share. The Company issued 600,000,000 common shares to Two On, Inc. at par value equivalent to P150,000,000.00. Payment for such shares was made in cash.

#### Security Ownership of Certain Record and Beneficial Owners and Management

Security Ownership of Certain Record and Beneficial Owners of more than 5% of the Company's voting Securities as of December 31, 2022

Name Virilio B. Villar	Address 3rd Floor, Vistamall Hub, C.V. Starr Avenue, Pamplona Dos, Las Piñas	Name of Beneficial Owner and Relationship with Record Owner The record owner is the beneficial owner of the shares incidcated	<b>Citizenship</b> Filipino	No. of Common Shares Held 1,005,002,800	Total No. of Shares Held 1,005,002,800
Two On, Inc.	3rd Floor, Vistamall Hub, C.V. Starr Avenue, Pamplona Dos, Las Piñas	The record owner is the beneficial owner of the shares indicated	Filipino	600,000,000	600,000,000
Ma. Theresa V. Villar	3rd Floor, Vistamall Hub, C.V. Starr Avenue, Pamplona Dos, Las Piñas	The record owner is the beneficial owner of the shares indicated	Filipino	319,996,000	319,996,000
PNB Securities, Inc.	3rd flr. PNB Financial Center, Roxas Boulebvard, Pasay City, Metro Manila	The record owner is lodged under PCD Nominee Corporation	Filipino	182,050,000	182,050,000

Pursuant to its articles of incorporation amended on July 2, 2021, the Company has an authorized amount of capital stock of P1,000,000,000 divided into 4,000,000,000 common shares with a par value of P0.25 per share, which 2,750,000,800 common shares were issued as of the date of this report.

### **Objects and Purposes**

The Company has been organized primarily to establish, conduct, and maintain the business of trading and/or distribution by purchasing, acquiring, importing, marketing, trading, distributing, selling, exporting, or otherwise do business in all kinds of goods, products, merchandise, medicines, suppliers, compounds, machinery, equipment, apparatus, appliances, instruments, or other lawful objects of commerce of all kinds and description for medical, pharmaceutical, hospital, dental, laboratory, radiological, scientific, therapeutic, cosmetic, general and miscellaneous purposes, and engage in such activities as to accomplish the same including to act as representative or agent, upon consignment or indents orders in any other representative capacity or be under distributorship or other arrangement for natural or juridical persons and entities, whether domestic or foreign; and to perform all acts necessary for the furtherance of its primary purpose including, but without limitation to guarantee obligations of and act as surety for, the loans and obligations of its subsidiaries, affiliates or associates, and/or to secure the same by mortgage, pledge on any assets of the corporation as may be authorized by the corporation's Board of Directors provided the same is considered beneficial to the corporation, without operating as a lending or financing corporation.

The Company's purpose also includes the following:

1. To purchase, acquire, hold, sell, lease, exchange, mortgage or otherwise deal in real and personal property, and to build, acquire, lease, and/or mortgage buildings and offices as may be necessary or useful to carry out the objectives and purposes of the corporation;

- 2. To purchase, hold, sell, exchange, or transfer or otherwise deal in shares of its own capital stock, bonds, or other obligations from time to time to such an extent and in such manner and upon such terms as its Board of Directors shall determine, provided that the corporation shall not use any of its funds or property for the purchase of its own shares of capital when such use would cause any impairment of the capital of the corporation, and provided further, that shares of its own capital stock belonging to the corporation shall not be voted upon directly or indirectly;
- 3. To borrow or raise money for any of the purposes of the corporation, and from time to time to draw, make, accept, endorse, execute, and issue bonds, debentures, notes, drafts, acceptances, bills of exchange, warrants and other negotiable and non-negotiable instruments and evidences of indebtedness and other securities; and to secure the payment thereof and of the interest thereon by mortgage upon or pledge of, or conveyance or assignment in trust of, the whole or any part of the property and franchises of the corporation, real, personal, and mixed, tangible or intangible, and wheresoever situated, whether at the time owned or thereafter acquired; and to issue, negotiate, pledge or otherwise dispose of such bonds or other obligations of the corporation for its corporate purposes;
- 4. To invest and deal with money and properties of the corporation in such manner as may from time to time be considered wise or expedient for the advancement of its interest and to sell, dispose of, or transfer the business, properties and goodwill of the corporation or any part thereof for such consideration and under such terms as it shall see fit to accept;
- 5. To buy, acquire, invest, hold, sell, dispose or otherwise deal in stocks, bonds, notes, drafts, debentures, acceptances, bills of exchange, commercial papers, warrants or other negotiable securities of other companies, ad to possess and exercise in respect thereof all the rights, powers and privileges of ownership, including all voting powers of any stock so owned;
- 6. To enter into any lawful arrangement for sharing profits, union of interest, unitization or farm out agreement, reciprocal concession, or cooperation, with any corporation, association, partnership, syndicate, entity, person or governmental, municipal or public authority, domestic or foreign, in the carrying on of any business or transaction deemed necessary, convenient or incidental to carrying out any of the purpose of this corporation;
- 7. To acquire or to obtain from the Government of the Philippines or any other sovereign, state or authority, national local or otherwise, or any corporation, company, partnership or person such charter, franchise, concessions, licenses, contracts, grants, decrees, rights, privileges, patents, trademarks, licenses, exemption, works and business concerns and undertaking as may be necessary and conducive to any of the objects or purpose of the corporation;
- To conduct its business and maintain branch offices both within and outside the Philippines and any foreign countries and places and to purchase or otherwise acquire, hold, possess, convey, transfer or otherwise dispose of real and personal properties therein up to the extent that the same may be permissible under their respective laws;
- 9. To d or cause to be done any one or more of the acts and things herein set forth as its purpose, within or without the Philippines, and in any and all foreign countries, and to do everything necessary, conducive, desirable, or incidental to the accomplishment of the purposes or the exercise of any one or more of the purposes herein enumerated or which may be conveniently carried on in connection therewith, or which may be calculated directly or indirectly to enhance the value of or render profitable any business or property of the corporation or which shall at any time appear conducive to or expedient for the protection or benefit of the corporation; provided that nothing shall be done in connection with any of the above objects which is prohibited by any law of the Philippines now or hereafter in force;
- 10. To invest in other companies and enter into joint venture agreement with any company, partnership, persons or government entities, domestic or foreign, for the advancement of its interest in varying out its primary purposes;

- 11. To product, process, manufacture, but sell or otherwise deal in any and all commodities, wares, equipment, facilities, supplies and merchandise of whatever kind and nature which may be deemed desirable and are legal objects of commerce, expect the manufacture of food and cosmetics;
- 12. To carry out all or any part of the foregoing objects and purposes and to exercise any or all of the foregoing rights and powers, and to do any and all of the foregoing acts and things, as principal, factor, agent, contractor, or otherwise, either alone or through or in conjunction with or jointly with, any individual, association or corporation;
- 13. To do and perform all acts and things necessary or incidental to the accomplishment of the foregoing purposes or the exercise of any or all the powers of a corporation for the benefit of the corporation and its stockholders.

The foregoing clauses shall each construed as purposes, objects and powers, and it is hereby expressly provided that the foregoing enumeration of specific purposes, objects and powers shall not be held to limit or restrict in any manner the powers of the corporation, and that they are in furtherance of, and in addition to, and not in limitation of, the general powers conferred upon the corporation by the laws of the Philippines or otherwise; nor shall the enumeration of one thing to be deemed to exclude another, although it is of like nature, not expressed.

### Share Capital

A Philippine corporation may issue common or preferred shares, or such other classes of shares with such rights, privileges or restrictions as may be provided for in the articles of incorporation and by-laws of the corporation. Subject to the approval by the Philippines SEC, it may increase or decrease its authorized capital stock by amending its articles of incorporation, provided that the change is approved by a majority of the board of directors and by shareholders representing at least two-thirds of the outstanding capital stock of the corporation voting at a shareholders' meeting dully called for the purpose.

Under Philippine law, the shares of the corporation may either be with or without a par value. All of the Common Shares currently issued have a par value of P0.25 per share. In the case of par values shares, where a corporation issue shares at a price above par, whether for cash or otherwise, the amount by which the subscription price exceeds the par value is credited to an account designated as additional paid-in capital or paid-in surplus.

A corporation is empowered to acquire its own shares for legitimate corporate purpose, provided that the corporation has Unrestricted Retained Earnings or surplus profits sufficient to pay for the shares to be acquired. Examples of instances in which the corporation is empowered to purchase its own shares are; when the elimination of fractional shares arising out of share dividends is necessary or desirable, the purpose of shares of dissenting shareholders exercising their appraisal right, and the collection or compromise of an indebtedness arising out of an unpaid subscription. When a corporation repurchases its own shares, the shares become treasury shares, which may be resold at a price fixed by the Board of Directors of such corporation.

The Board is authorized to issue shares from treasury from time to time. Treasury shares may be issued to any person, corporation or association, whether or not a shareholder of the Company, including its officers or employees for such consideration in money as the Board may determine.

# Voting Right of Shares

Each common share is entitled to one vote. At each meeting of the shareholders, every stockholder entitled to vote on a particular question or matter involved shall be entitled to one vote for each share of stock standing in his name in the Company's books at the time of the closing of the transfer books for such meeting.

In accordance with Section 23 of the Revised Corporation Code of the Philippines, at each election of directors, every stockholder entitled to vote at such election shall have the right to vote, in person or by proxy, the number of shares owned by him as of the relevant record date for as many persons as there are directors to be elected and for whose election he has a right to vote, or to cumulate his votes by giving one candidate the number of votes equal to the

number of directors to be elected multiplied by the number his shares shall equal or by distributing such votes on the same principle among any number of candidates as the stockholder shall see fit.

The Company's common shares have full voting rights. However, the Revised Corporation Code provides that voting rights cannot be exercised with respect to shares declared by the Board of Directors as delinquent, treasury shares, or if the shareholder has elected to exercise his right of appraisal referred to below.

### Dividend Rights of Common Shares

We are allowed to declare dividends out of our unrestricted retained earnings at such times and in such percentages as may be determined by our Board of Directors. Such determination will take into consideration factors such as debt service requirements, the implementation of business plans, operating expenses, budgets, funding for new investments, appropriate reserves and working capital, among other things.

A cash dividend declaration does not require any further approval from the shareholders. A stock dividend declaration requires the further approval of shareholders holding or representing not less than two-thirds of our outstanding capital stock. The Revised Corporation Code defines the term "outstanding capital stock" to mean the "total shares of stock issued under binding subscription contracts to subscribers or stockholders, whether fully or partially paid, except treasury shares." Such shareholders' approval may be given at a general or special meeting duly called for such purpose.

### Rights of Shareholders to Assets of the Company

Each holder of a share is entitled to a pro rate share in the Company's assets available for distribution to the shareholders in the event of dissolution, liquidation and winding up.

### Pre-emptive Rights

Pursuant to the Company's Articles of Incorporation, our stockholders have no pre-emptive right to subscribe to any issue or disposition of shares of any class of the Company.

### Appraisal Rights

Under Philippine law, shareholders dissenting from the following corporate actions may demand payment of the fair value of their shares in certain circumstances:

- In case any amendment to the corporation's articles of incorporation has the effect of changing and restricting the rights of any stockholder or class of shares, or of authorizing preferences in any respect superior to those of outstanding shares of any class;
- In case of any sale, lease, exchange, transfer, mortgage, pledge or other disposition of all or substantially all of the corporate property or assets;
- In case of merger or consolidation;
- In case the corporation decides to invest its funds in another corporation or business for any purpose other than the primary purpose; and
- In case of extension or shortening of the term of corporate existence.

In these circumstances, the dissenting shareholder may require the corporation to purchase his shares at a fair value which, in default, is determined by three disinterested persons, one of whom shall be named by the stockholder, one by the corporation, and the third by the two thus chosen. The appraisal rights may be exercised by the dissenting stockholder by making a written demand within thirty (30) days after the date on which the vote was taken on the corporate action. The failure to make the demand within the period shall be deemed a waiver of the appraisal rights.

The payment to the dissenting stockholder of the fair value of his shares will only be available if the Company has unrestricted retained earnings to cover such purchase. From the time the shareholder makes a demand for payment until the Issuer purchases such shares, all rights accruing on the shares, including voting and dividend rights, shall be suspended, except the right of the shareholder to receive the fair value of the share.

# Derivative Rights

Under Philippine law, shareholders have the right to institute proceedings on behalf of the corporation in a derivative action in the even that the corporation itself is unable or unwilling to institute the necessary proceedings to rectify the wrongs committed against the corporation or to vindicate corporate rights as, for example, where the directors themselves are the malefactors.

### **Right of Inspection**

It is a recognized right of a shareholder to inspect the corporate books, records of all business transactions of the corporation and the minutes of any meeting of the Board and shareholders at reasonable hours on business days and man demand a copy of excerpts from such records or minutes at his or her expense. On the other hand, the corporation may refuse such inspection if the shareholder demanding to examine or copy the records of the corporation has improperly used any information secured through any prior examination or was not acting in good faith or for a legitimate purpose in making his demand.

### **Right to Financial Statements**

Another recognized right of a shareholder is the right to be furnished with the most recent financial statement of the corporation, which shall include a balance sheet as of the end of the last taxable year and a profit and loss statement for said taxable year, showing reasonable details its assets and liabilities and the results of its operations. At the meeting of shareholder, the board of directors is required to present to the shareholders a financial report of the operations of the corporation for the preceding year, which shall include financial statements duly signed and certified by an independent certified public accountant.

### Change in Control

There are no existing provisions in the Company's Articles of Incorporation of the By-Laws which will delay, defer or in any manner prevent changes in control of the Company.

### Shareholders' Meetings

### 1. Annual or Regular Shareholders' Meetings

All Philippine corporation are required to hold an annual meeting of shareholders for corporate purposes, one of which is the election of directors. The Company's by-laws provide for annual meetings on the first Monday of June of each year, and if a legal holiday, then on the day following.

### 2. Special Shareholders' Meeting

Special meetings of shareholders, for any purpose or purposes, may at any time be called by ether the President of the Company, upon the request by a majority of the Board of Directors to the President of the Company, or upon the written request of stockholders registered as the owners of at least 1/3 of the outstanding capital stock of the Company entitled to vote. Pursuant to Section 49 of the Revised Corporation Code, stockholders may propose the holdings of a special meeting and items to be included in the agenda.

Shareholders who, alone or together with other shareholders, hod at least 5.0% of the outstanding capital stock of a publicly listed company have the right to include items on the agenda prior to the regular/special stockholders' meeting.

Moreover, shareholders of a publicly listed company holding at least 10.0% or more of the outstanding capital stock may call for special stockholder's' meeting, subject to the guidelines set under Section 49 of the Revised Philippine Corporation Code, SEC Memorandum Circular No. 7 (series of 2021) ("SEC Circular No. 7"), and other relevant regulations. The shareholders calling for the special stockholders' meeting must have held the shares for a period of at least one year prior to the receipt by the Corporate Secretary of a written call for a special stockholders' meeting.

### 3. Notice of Shareholders' Meeting

Whenever shareholders are required or permitted to take any action at a meeting, a written notice of the meeting shall be given which shall state the place, date and time of the meeting, and the purpose or purposes for which the meeting is called. Notices for the meetings shall be sent by the Secretary by personal delivery, by mail or electronic message at least 21 days for regular meetings and seven business days for special meetings, or such other period as may be allowed by applicable regulation, prior to the date of the meeting to each stockholder of record at his last known address. The notice shall state the place, date and hour of the meeting, and the purpose or purposes for which the meeting is called. In case of special meetings, only matters stated in the notice can be the subject of motions or deliberations at such meeting. Notice of any meeting may be waived, expressly or impliedly, by any shareholder, in person or by proxy, before or after the meeting.

When the meeting of the shareholders is adjourned to another time or place, notice of the adjourned meeting need not be provided as long as the time and place to which the meeting is adjourned are announced at the meeting at which the adjournment is decided. At the reconvened meeting, any business may be transacted that might have been transacted on the original date of the meeting.

For a special stockholders' meeting called pursuant to SEC Circular No. 7, the Board shall issue the notice to convene the stockholder's meeting at least seven days prior to the proposed date of the special meeting after a determination that the objectives and conditions in the written call are consistent with the requirements of SEC Circular No. 7.

### 4. Quorum

Unless otherwise provided by law or an existing shareholders' agreement, shareholders who own or hold a majority of the outstanding capital shares must be present or represented in all regular or special meeting of shareholders in order to constitute a quorum, except in cases where the Revised Corporation Code provides a greater percentage vis-à-vis the total outstanding capital shares. If no quorum is constituted, the meeting shall be adjourned until shareholders who own or hold the requisite number of shares shall be present or represented.

# 5. Voting

The shareholders may vote at all meetings the corresponding number of shares registered in their respective names, either in person or by proxy duly appointed as discussed herein below.

### 6. Fixing Record Dates

For purposes of determining the stockholders entitled to notice of, or to vote or be voted at any meeting of stockholders or any adjournments thereof, or entitled to receive payment of any dividends or other distribution or allotment of any rights, or for the purpose of any other lawful action, or for making any other determination of stockholders, the Board of Directors may provide that the stock and transfer book be closed at least 21 days for regular meeting and seven days for special meetings before the scheduled date of meeting. In lieu of closing the stock and transfer books, the Board of Directors may fix in advance a date as the record date for any such determination of stockholders. A determination of stockholders of record entitled to notice of or to vote or be voted at a meeting of stockholders shall apply to any adjournment of meetings; provided, however, that the Board of Directors may fix a new record date for the adjourned meeting.

# 7. Proxies

Shareholders may vote at all meetings the number of shares registered in their respective names, either in person or by proxy. A proxy shall be in writing and duly presented to and received by the Corporate Secretary for inspection and recording within five business days prior to the scheduled meeting. Unless otherwise provided in the proxy, it shall be valid only for the meeting at which it has been presented to the Corporate Secretary. No proxy shall be valid and effective for a period longer than five years at any one time.

### 8. Issue of Shares

Subject to otherwise applicable limitations, the Company may issue additional shares to any individual for consideration deemed fair by its Board, provided said consideration shall not be less than the par value of the issued shares. No share certificates shall be issued to a subscriber until the full amount of the subscription together with interest and expenses (in case of delinquent Shares) has been paid and proof of payment of the applicable taxes shall have been submitted to the Company's Corporate Secretary. Under the PSE Rules, only fully paid shares may be listed on the PSE.

### 9. Transfer of Commons Shares

All the issued and outstanding shares of the Corporation will be in scripless form through the electronic bookentry system of the Corporation's stock transfer agent and lodged with the depository agent as required by the PSE. Legal title to uncertificated shares will be shown in an electronic register of shareholders which shall be maintained by the stock transfer agent of the Corporation.

Under Philippine law, transfer of the Shares is not required to be effected on the PSE, but any of exchange transfers will subject the transferor to a capital gains tax that may be significantly greater than the stock transfer tax applicable to transfers effected on an exchange. All transfers of Shares on the PSE must be effected through a licensed stockbroker in the Philippines.

### 10. Share Register

The Company's share register is maintained at its principal office of its stock transfer agent, PNB Trust.

### 11. Share Certificates

Certificates representing the Shares will be issued in such denominations as shareholders may request, except that certificate will not be issued for fractional shares. For Shareholders who wish to split their certificates, they may do so through application to our stock transfer agent.

### 12. Mandatory Tender Offer

Pursuant to the SRC and its implementing rules and regulations, it is mandatory for any person or group of person or group of persons acting in concert to make a tender offer to all the shareholders of the target corporation before the intended acquisition of:

- 35% of the outstanding voting shares or such outstanding voting shares that are sufficient to gain control of the board in a public company in one or more transactions within a period of 12 months; or
- Equity which would result in ownership of over 50% of the outstanding equity securities of a public company.

Pertaining to the first instance, when the securities tendered pursuant to such an offer exceed the number of shares that the acquiring person or group of persons is willing to acquire, the securities shall be purchased from each tendering shareholder on a pro rata basis according to the number of securities tendered by each security holder. In the event that the tender offer is oversubscribed, the aggregate amount of securities to be acquired at the close

of such tender offer shall be proportionately distributed to both the selling shareholders with whom the acquirer may have been in private negotiations with and the minority shareholders.

Pertaining to the second instance, the tender offer shall be made for all the outstanding voting shares. The sale of shares pursuant to the private transaction with the stockholders shall not be completed prior to the closing and completion of the tender offer.

Pertaining to the third instance, the acquirer shall be required to make a tender offer for all the outstanding equity securities to all remaining stockholders of the company at a price supported by a fairness opinion provided by an independent financial advisor or equivalent third party. The acquirer shall be required to accept all securities tendered.

Further, no mandatory tender is required in:

- Purchases of shares from unissued capital shares unless such purchases will result in 50% or more ownership of shares by the purchaser or such percentage that is sufficient to gain control of the Board;
- Purchases from an increase in the authorized capital shares of the target company;
- Purchases in connection with a foreclosure proceeding involving a pledge or security where the acquisition is made by a debtor or creditor;
- Purchases in connection with a privatization undertaken by the government of the Philippines;
- Purchases in connection with a privatization undertaken by the government of the Philippines;
- Purchases in connection with corporate rehabilitation under court supervision;
- Purchases through an open market at the prevailing market price; or
- Purchases resulting from a merger or consolidation.

## Fundamental Matters

The Revised Corporation Code provides that the following acts of the corporation require the approval of shareholders representing at least two-thirds (2/3) of the issued and outstanding capital stock of the corporation: (i) amendment of the articles of incorporation; (ii) removal of directors; (iii) sale, lease, exchange, mortgage, pledge or other disposition of all or substantially all of the assets of the corporation; (iv) investment of corporate funds in any other corporation or business or for any purpose other than the primary purpose for which the corporation was organized; (v) delegation to the board of directors of the power to amend or repeal by-laws or adopt new by-laws; (vi) merger or consolidation; (vii) an increase or decrease in capital stock; (viii) dissolution; (ix) extension or shortening of the corporate term; (x) creation or increase of bonded indebtedness; (xi) declaration of stock dividends; (xii) management contracts with related parties; and (xiii) ratification of contracts between the corporation and a director or officer.

Further, the approval of shareholders holding a majority of the outstanding capital shares of a Philippine corporation, including non-voting shares, is required for the adoption or amendment of the by-laws of such corporation.

## Accounting and Auditing Requirements

Philippine stock corporations are required to file copies of their annual financial statements with the SEC. in addition, public corporation are required to file quarterly financial statements (for the first three quarters) with the SEC. Those corporations whose shares are listed on the PSE are additionally required to file said quarterly and annual financial statements with the PSE. Shareholders are entitled to request copies of the most recent financial statements of the corporation which include a statement of financial position as of the end of the most recent tax year and a profit and

loss statement for that year. Shareholders are also entitled to inspect and examine the books and records that the corporation is required by law to maintain.

The Board is required to present to shareholders at every annual meeting a financial report of our operations for the preceding year. This report is required to include audited financial statements.

#### MANAGEMENT DISCUSSION AND RESULTS OF OPERATIONS

#### **Factor Affecting Results of Operations**

The Company's results of operations are affected by a variety of factors. Set out below is a discussion of the most significant factors that have affected the Company's results in the past, and which we expect to affect its results in the foreseeable future. Factors other than those discussed below could also have a significant impact on the Company's results and financial condition.

#### Philippine macroeconomic conditions and trends

The Philippines is one of the most dynamic economies in the East Asia Pacific region. With increasing urbanization, a growing middle class, and a large and young population, the Philippines' economy dynamism is rooted in strong consumer demand supported by a vibrant labor market and robust remittances. Business activities are buoyant with notable performance in the services sector including business process outsourcing, real estate, tourism and finance and insurance industries. However, real economic growth has been challenged in the preceding and current year due to the outbreak of the Covid-19 pandemic.

#### The COVID-19 Pandemic

COVID-19, an infectious disease that was first reported to have been transmitted to humans in late 2019, has spread globally over the course of 2020, and in March 2020 it was declared as a pandemic by the World Health Organization ("WHO"). As of June 30, 2021, there had been about 180 million confirmed cases in the world, as reported to the WHO.

With the declaration of a nationwide "State of Public Health Emergency: on May 08, 2020, the Government has taken measures in varying degrees across the country to contain the spread of the virus including a nationwide Lockdown and the mobilization of necessary resources to undertake critical, urgent and appropriate medical measures. One of the major resources mobilized by the government was the P275 billion "Bayanihan to Heal as One Act" (Bayanihan 1), from which the DOH has utilized P4.36 billion to procure medical equipment as of December 31, 2020.

The pandemic presented Medilines with opportunities to strengthen its valuable role as part of the healthcare industry. The Company is proud to the the frontline of the country's fight against COVID-19 through the urgent distribution of related devices. From March 2020 up to June 2021, four (4) CT scans and seven (7) mobile x-rays have been deployed, helping patients with early detection of possible complications due to COVID-19 and providing our frontliners with a better understanding of the patient's condition for proper treatment. 126 dialysis machines and 63 portable reverse osmosis machines have also been installed in Intensive Care Units (ICUs) as an estimate of 30% of patients hospitalized with COVID-19 develop moderate or severe kidney injury. These purchases make use of the government's emergency funds and other aid for COVID-19 relief; and these are on top of other purchases by customers considering the company's business as usual. Moreover, the pandemic has also highlighted the importance of health system resilience. The capacity of the health system in the country in terms of crisis preparedness and response, and its ability to delivery essential health services, were placed in the stoplight. Thus, investments in the health system to increase its capacity, including the much-needed modernization of hospitals across the country, became the priorities of the DOH in the short and medium-term.

#### Ability to effectively manage costs and expenses.

The Company's operations are streamlined. The Company has a lean team that includes select individuals with technical and clinical knowledge about its product lines. The Company focus its selling and marketing efforts on a select group of customers, specifically those who have budget for capital intensive projects and advanced medical

equipment. The Company works with its select principals who are world renowned market leaders in its chosen categories and have established names in the healthcare industry, worldwide. The principals manage the importation, processing of major regulatory requirements, marketing programs, shipment of products direct to customer, installation, training, preventive maintenance, and after sales service. Medilines does not need to invest in a full service and marketing team, costs of importation, huge warehouse space, and a show room, and can instead focus on lead generation, relationship building with customers, biddings, simple on-site product demonstrations, and over-all project coordination. The Company's warehouse only store consumables, accessories and other third-party items that are packaged with the equipment. These items are guided by a "no PO no purchase" policy to avoid excess stocks.

#### Competition

The medical industry in the Philippines is very competitive. The Company competes with various companies selling medical equipment falling under the same product categories that it offers based on factors such as price, quality, and brand recognition, or a combination of these factors. Moreover, the Company anticipates competition from new market entrants and joint partnerships between national and international operators, as well as with current and future players in the areas included in its expansion strategy.

In terms of the Company current product offerings and pricing, it has identified the industry's major players such as Fernando Medical Enterprises, Inc. (recently purchased by IDS Medical Systems Philippines, Inc.), Cosmo Medical Inc., Corbridge Philippines, 99 Commercial Inc., RTK Marketing Inc., Technomed International Inc., NPK Medical Trading Inc., Biosyn Healthcare Systems Inc., Himex Corporation, Shimadzu Philippine Corporation, Biosite Medical Instruments Inc., Medicotek Trading (United Imaging), Sunfu Solutions Inc., Felea Biomed Enterprises, and Variance Trading Corporation.

It is important to note that the abovementioned distributors are direct competitors of Medilines in varying degrees, according to the category of medical devices they carry, as not one of them distributes the exact same categories as Medilines does.

Nonetheless, the Company believes that they are well positioned to compete given its competitive advantages including, among others, the Company's good reputation in the industry and association with top quality products, its partnership with well-renowned leading brands in its categories, its years of relationship with major hospitals in the country, and a management team with a wealth of experience in its field.

#### Seasonality

The purchase of medical equipment does not have seasonality as it is driven mainly by available funding for new hospitals, facility expansions, and replacement of old machines or outdated technology.

## **CRIICAL ACCOUNTING POLICIES**

Critical accounting policies are those that are both (i) relevant to the presentation of the Company's financial condition and results of operations and (ii) require management's most difficult, subjective or complex judgements, often as a result of the need to make estimates about the effect of matters that are inherently uncertain. As the number of variables and assumptions affecting the possible future resolution of the uncertainties increase, those judgements become even more subjective and complex. In order to provide an understanding of how the Company's management forms its judgements about future events, including the variables and assumptions underlying its estimates, and the sensitivity of those judgements to different circumstances, the Company has identified significant accounting judgements, estimates and assumptions discussed in Note 3 of the Audited Financial Statements as of December 31, 2022.

The main items subject to estimates are assumptions by management include, among others, impairment of allowances of expected credit losses, impairment of trade and other receivables and due from related parties, determination of net realizable value of inventories, estimation of useful lives of property and equipment, and impairment of non-financial assets.

Effective January 1, 2019, the Company has adopted PFRS 16 (Leases) resulting in changes in the accounting of its leas transactions. Prior to 2019, lease payments in respect of its store and warehouse facilities were treated as rent

expense. Upon adoption of this standard, the present value of future lease payments throughout the expected lease period, including probable lease extensions, are recognized as lease liability and the corresponding right-of-use asset I recognized in view of the right obtained by the lessee to use the relevant facilities. Under the Company's statements of comprehensive income, amortization and interest expense on lease liability are recognized in 2019 while rent expense was recognized in 2018.

#### **RESULTS OF OPERATIONS**

#### **Statement of Comprehensive Income**

	2022	2021	2020 (as restated)	2019 (as restated)
	<b>₽'000*</b>	<b>₽'000*</b>	<b>₽'000*</b>	₽'000*
Revenue	1,964,800	1,585,028	1,466,659	1,334,081
Direct cost	1,581,474	1,252,867	1,222,987	1,136,023
Gross profit	383,326	332,161	243,672	198,058
Operating expenses	124,802	126,124	81,754	98,122
Operating profits	258,524	206,037	161,918	99,936
Other income (charges) - net	(1,624)	3,839	(14,684)	(6,208)
Profit before tax	256,900	209,876	147,234	93,728
Tax expense	64,929	40,244	44,170	27,085
Net pforit	191,972	169,632	103,064	66,643
Other comprehensive income (loss)	(59)	(1,627)	(297)	(373)
Total comprehensive income	191,913	168,005	102,767	66,270
Basic and diluted earnings per share	0.07	0.09	0.06	0.15
Notes:				

\*except for basic and diluted earnings per share.

#### For the year ended December 31, 2022, compared to the year ended December 31, 2021

	For the year	ended,	Horizontal		
	December	r 31,	analysis	Vertical Analysis	
	2022	2021		2022	2021
	In ₱ Thous	ands	% Change		
Revenue	1,964,800	1,585,028	24%	100%	100%
Direct cost	1,581,474	1,252,867	26%	80%	79%
Gross profit	383,326	332,161	15%	20%	21%
Operating expenses	124,802	126,124	-1%	6%	8%
Operating profits	258,524	206,037	25%	13%	13%
Other income (charges) - net	(1,624)	3,839	-142%	0%	0%
Profit before tax	256,900	209,876	22%	13%	13%
Tax expense	64,929	40,244	61%	3%	3%
Net pforit	191,972	169,632	13%	10%	11%

Revenues increased from ₱1,585 million for the year ended December 31, 2021, to ₱1,965 million for the full year ended December 31, 2022. The 24% increase in the revenues was primarily attributed to the increase in sales of Cancer Therapy machines.

Direct costs increased by 26% from ₱1,253 million for the year ended December 31, 2021, to ₱1,581 million for the year ended December 31, 2022. The increase in direct costs were inline with the increase in sales for the year ended December 31, 2022, and the slight increase in prices of the equipment sold.

Operating expenses decreased by 1% from  $\mathbb{P}126$  million for the year ended December 31, 2021, to  $\mathbb{P}125$  million for the year ended December 31, 2022, due to the proper management of costs during the year. There were also minimal operational costs due to the implementation of flexible workdays for employees who are not working on the field. Further, the opening of the new Company warehouse also saved the company from warehouse lease costs.

Other charges – net, were realized during the year ended December 31, 2022, due to foreign exchange loss. The foreign exchange loss was realized for the Cyclotron Projects that are out of not part of the Company's standard portfolio of products and Management does not recognize this charge has a reoccurring charge to operations.

Tax expense for the year ended December 31, 2022, is P65 million, an increase of 61% from P40 million in the year ended December 31,2021. The increase was due to the increase in sales realized during the fiscal year ended December 31, 2022.

As a result of the foregoing, the Company's net income increased by 13% from ₱170 million in the year ended December 31, 2021, to ₱192 million in the year ended December 31, 2022.

## For the year ended December 31, 2021, compared to the year ended December 31, 2020

	For the year	ended,	Horizontal		
_	December	r 31,	analysis	Vertical An	alysis
	2021	2020		2021	2020
	In ₱ Thous	ands	% Change		
Revenue	1,585,028	1,466,659	8%	100%	100%
Direct cost	1,252,867	1,222,987	2%	79%	83%
Gross profit	332,161	243,672	36%	21%	17%
Operating expenses	126,124	81,754	54%	8%	6%
Operating profits	206,037	161,918	27%	13%	11%
Other income (charges) - net	3,839	(14,684)	-126%	0%	-1%
Profit before tax	209,876	147,234	43%	13%	10%
Tax expense	40,244	44,170	-9%	3%	3%
Net pforit	169,632	103,064	65%	11%	7%

Revenues increased from ₱1,467 million for the year ended December 31, 2020, to ₱1,585 million for the full year ended December 31, 2021. The 8% increase in the account was primarily attributable to the increase in sales of Cancer Therapy machines.

Direct costs increased by 2% from ₱1,223 million for the year ended December 31, 2020, to ₱1,253 million for the year ended December 31, 2021, due to higher costs of inventory sold during the year.

Operating expenses increased by 54% from ₱82 million for the year ended December 31, 2020, to ₱126 million for the year ended December 31, 2021, due to the increases in salaries & wages, professional fees, freight & handling, and repairs & maintenance.

Other income – net increased by 126% from a charged – net of ₱15 million for the year ended December 31, 2020, to ₱4 million for the year ended December 31, 2021, due primarily to the increase in other income and interest income.

Tax expense for the year ended December 31, 2021, is P40 million, a decrease of 9% from P44 million in the year ended December 31, 2020. The decrease was due to the tax benefits received for the year ended December 31, 2021.

As a result of the foregoing, the Company's net income increased by 65% from ₱103 million in the year ended December 31, 2020, to ₱170 million in the year ended December 31, 2021.

#### For the year ended December 31, 2020, compared to year ended December 31, 2019

	For the year	ended,	Horizontal		
	December	r 31,	analysis	Vertical Analysis	
	2020	2019		2020	2019
	In ₱ Thous	ands	% Change		
Revenue	1,466,659	1,334,081	10%	100%	100%
Direct cost	1,222,987	1,136,023	8%	83%	85%
Gross profit	243,672	198,058	23%	17%	15%
Operating expenses	81,754	98,122	-17%	6%	7%
Operating profits	161,918	99,936	62%	11%	7%
Other income (charges) - net	(14,684)	(6,208)	137%	-1%	0%
Profit before tax	147,234	93,728	57%	10%	7%
Tax expense	44,170	27,085	63%	3%	2%
Net pforit	103,064	66,643	55%	7%	5%

Revenues increased from P1,334 million for the year ended December 31, 2019, to P1,467 million for the year ended December 31, 2020. The 10% increase in the account was primarily attributable to the urgent demand for computerized tomography (CT) scan, mobile x-rays and dialysis machines as these devices help detect and treat COVID-19 virus and other COVID-19 related complications.

Direct costs increased by 8% from ₱1,136 million for the year ended December 31, 2019, to ₱1,223 million for the year ended December 31, 2020, due to higher costs of inventory sold during the year.

Operating expenses decreased by 17% from ₱98 million for the year ended December 31, 2019, to ₱82 million for the year ended December 31, 2020, due to the decline in provision for expected credit losses, salaries and wages, and depreciation and amortization for the year.

Other charges – net increased by 136% from P6.2 million for the year ended December 31, 2019, to P14.7 million for the year ended December 31, 2020, due primarily to the higher interest expense and foreign exchange loss for the year.

Tax expense for the year ended December 31, 2020, is ₱44.2 million an increase of 63% from ₱27 million for the year ended December 31, 2019. This is due primarily to the higher taxable income recorded for the year.

As a result of the foregoing, the Company's net income increased by 55% from P67 million in the year ended December 31, 2019, to P103 million in the year ended December 31, 2020.

## FINANCIAL CONDITION

		2022		2021		2020	(-	2019
		<u> </u>		In thou	16 and	₽	(a:	s restated)
Current assets				In thou	15 anu	1		
Cash	₽	102,718	₽	930,811	₽	62,450	₽	63,351
Trade and other receivables - net		1,766,170		1,477,307		1,620,393		1,699,406
Contract assets		1,768,036		1,195,263		961,588		-
Inventories - net		76,924		120,422		230,727		40,714
Prepayments and other current assets		109,144		90,917		27,749		10,877
		3,822,992		3,814,720		2,902,907		1,814,348
Noncurrent assets								
Property and equipment - net		183,253		155,443		165,976		49,594
Right-of-use asset - net		-		1,171		5,802		7,736
Guarantee deposits		17,464		12,172		2,016		2,017
Deferred tax assets		2,366		2,366		9,380		7,911
		203,083		171,152		183,174		67,258
Total assets	₽	4,026,075	₽	3,985,872	₽	3,086,081	₽	1,881,606
		2022		2021		2020		2019
							(a	s restated)
Current liabilities								
Trade and other payables	₽	1,702,808	₽	1,367,947	₽	1,167,862	₽	798,316
Loans and other borrowings		181,634		578,522		1,119,980		292,975
Lease liabilities		-		1,342		1,929		-
Income tax payable		31,283		-		37,289		20,197
Contract liabilities		-		21,074		3,606		95,755
		1,915,725		1,968,885		2,330,666		1,207,243
Noncurrent liabilities								
Loans and other borrowings		-		69,183		90,711		111,465
Deposit for future stock subscription		-		-		-		-
Lease liability		-		-		4,159		6,088
Retirement benefit obligation		3,918		7,026		4,343		3,373
		3,918		76,209		99,213		120,926
Total liabilities		1,919,643		2,045,094		2,429,879		1,328,169
Equity								
Capital stock		687,500		687,500		400,000		400,000
Treasury shares		(813)		-		-		-
Additional paid-in capital		1,084,071		1,084,071		-		-
Retined earnings		337,969		171,442		256,810		153,748
Deposit for future subscription		-		,				
Revaluation reserves		(2,295)		(2,235)		(608)		(311)
		2,106,432		1,940,778		656,202		553,437
Total liabilities and equity	₽	4,026,075	₽	3,985,872	₽	3,086,081	₽	1,881,606

#### As at December 31, 2022 compared to as at December 31, 2021

			Horizontal Analysis	Vertical	Analysis
	December 31, 2022	December 31, 2021		December 31, 2022	December 31, 2021
	In ₱ Th	ousands	% Change	% of	Total
Total Current assets	3,822,992	3,814,720	0%	95%	96%
Total Noncurrent assets	203,083	171,152	19%	5%	4%
Total Assets	4,026,075	3,985,872	1%	100%	100%
Total Current liabilities	1,915,725	1,968,885	-3%	48%	49%
Total Noncurrent liabilities	3,918	76,209	-95%	0%	2%
Total Liabilities	1,919,643	2,045,094	-6%	48%	51%
Equity	2,106,432	1,940,778	9%	52%	49%
Total Liabilities and Equity	4,026,075	3,985,872	1%	100%	100%

Total asset as of December 31, 2021, were ₱3,986 million compared to ₱4,026 million as of December 31, 2022, or a 1% increase. This was due to the following:

- Cash decreased by 89% from ₱931 million as of December 31, 2021, to ₱103 million in December 31, 2022.
- Trade and other receivables increased by 20% from ₱1,477 million as of December 31, 2021, to ₱1,766 million in December 31, 2022, due to revenue recognition based on project percentage of completion that is not yet collected.
- Contract assets increased by 48% from ₱1,477 million as of December 31, 2021, to ₱1,768 million as of December 31, 2022, due to revenue recognition based on project percentage of completion that is not yet billed.
- Property and equipment increased by 18% from ₱155 million as of December 31, 2021, to ₱183 million as of December 31, 2022.

Total liabilities as of December 31, 2022, were ₱1,919 million compared to ₱2,045 million as of December 31, 2021, or a 6% decrease. This was due to the following:

- Loans and other borrowings decreased by 69% from ₱578 million as of December 31, 2021, to ₱181 million as of December 31, 2022.
- Lease liability decreased by 44% from ₱7 million as of December 31, 221 to ₱4 million as of December 31, 2022.

Total stockholders' equity increased by 9% from ₱1,940 million as of December 31, 2021, to ₱2,106 million as of December 31, 2022, due to the addition in retained earnings.

#### As at December 31, 2021, compared to as at December 31, 2020

			Horizontal Analysis	Vertical	Analysis
	December 31, 2021	December 31, 2020		December 31, 2021	December 31, 2020
	In ₱ Th	ousands	% Change	% of	Total
Total Current assets	3,814,720	2,902,907	31%	96%	94%
Total Noncurrent assets	171,152	183,174	-7%	4%	6%
Total Assets	3,985,872	3,086,081	29%	100%	100%
Total Current liabilities	1,968,885	2,330,666	-16%	49%	76%
Total Noncurrent liabilities	76,209	99,213	-23%	2%	3%
Total Liabilities	2,045,094	2,429,879	-16%	51%	79%
Equity	1,940,778	656,202	196%	49%	21%
Total Liabilities and Equity	3,985,872	3,086,081	29%	100%	100%

Total assets as of December 31, 2020, were ₱3,086 million compared to ₱3,976 million as of December 31, 2021, or a 29% increase. This was due to the following:

- Cash increased by 1,390% from ₱62 million as of December 31, 2020, to ₱931 million as of December 31, 2021.
- Contract assets increased by 24% from ₱961 million as of December 31, 2020, to ₱1,195 million as of December 31, 2021, due to revenue recognition based on percentage of completion that is not yet billed.
- Prepayments and other current assets increased by 228% from ₱28 million as of December 31, 2020, to ₱91 million as of December 31, 2021, due to the increase in excess input tax credit.
- Guarantee deposits increased by 17% from ₱2 million as of December 31, 2020, to ₱2.4 million as of December 31, 2021.
- Deferred tax assets increased by 30% from ₱9 million as of December 31, 2020, to ₱12 million as of December 31, 2021

Total liabilities as of December 31, 2020, were P2,430 million compared to P2,045 million as of December 31, 2021, or a 16% decrease. This was due to the following:

- Current loans and other borrowings decreased by 48% from ₱1,120 million as of December 31, 2020, to ₱579 million as of December 31, 2021, due to the repayment of Trust Receipts and Notes Payables.
- Income tax payable decreased by 100% from ₱37 million as of December 31, 2020, to ₱0 as of December 31, 2021.
- Noncurrent loans and other borrowings decreased by 24% from ₱91 million as of December 31, 2020, to ₱69 million as of December 31, 2021, due to the repayment of Trust Receipts and Notes Payables.
- Lease liability as of December 31, 2021, is at zero compared to ₱4 million as of December 31, 2020.

Total stockholders' equity increased by 196% from ₱656 million as of December 31, 2020, to ₱1,941 million as of December 31, 2021, due to the addition in retained earnings and the increase in capital stock and additional paid-in capital contributed by the Company's December 7, 2021 initial public offering.

#### As at December 31, 2020, compared to as at December 31, 2019

			Horizontal Analysis	Vertical	Analysis
	December 31, 2020	December 31, 2019		December 31, 2020	December 31, 2019
	In ₱ Th	ousands	% Change	% of	Total
Total Current assets	2,902,907	1,814,348	60%	94%	96%
Total Noncurrent assets	183,174	67,258	172%	6%	4%
Total Assets	3,086,081	1,881,606	64%	100%	100%
Total Current liabilities	2,330,666	1,207,243	93%	76%	64%
Total Noncurrent liabilities	99,213	120,926	-18%	3%	6%
Total Liabilities	2,429,879	1,328,169	83%	79%	71%
Equity	656,202	553,437	19%	21%	29%
Total Liabilities and Equity	3,086,081	1,881,606	64%	100%	100%

Total assets as of December 31, 2019, were ₱1,881 million compared to ₱3,086 million as of December 31, 2020, or a 64% increase. This was due to the following:

- Receivables decreased by 5% from ₱1,699 million as of December 31, 2019, to ₱1,620 million as of December 31, 2020, due to the lower non-trade receivables for the year.
- Contract assets increased by 100% from nil as of December 31, 2019, to ₱961 million as of December 31, 2020, due to the revenue recognition based on percentage of project completion.
- Inventories increased by 467% from ₱40 million as of December 31, 2019, to ₱230 million as of December 31, 2020, due to the higher purchases made for the year.
- Prepayments and other current assets increased by 155% from ₱11 million as of December 31, 2019, to ₱28 million as of December 31, 2020, due primarily to the increase in the excess of input tax.
- Property and equipment increased by 235% from ₱50 million as of December 31, 2019, to ₱166 million as of December 31, 2020, due to the higher acquisition of property and equipment.
- Right-of-use asset decreased by 25% from ₱8 million as of December 31, 2019, to ₱6 million as of December 31, 2020, due to depreciation for the year.
- Deferred tax asset increased by 19% from ₱8 million as of December 31, 2019, to ₱9 million as of December 31, 2020, due to the recognition of deferred tax assets for unrealized foreign exchange loss-net and right of use asset and lease liabilities net.

Total liabilities as of December 31, 2019, were P1,328 million compared to P2,430 million as of December 31, 2020, or an 83% increase. This was due to the following:

- Trade and other payables increased by 47% from ₱798 million as of December 31, 2019, to ₱1,170 million as of December 31, 2020, due to the increase in trade payable and deferred output VAT for the year.
- Loans and other borrowings increased by 199% from ₱404 million as of December 31, 2019, to ₱1,211 million as of December 31, 2020, due primarily to the increase in trust receipts.
- Income tax payable increased by 85% from ₱20 million as of December 31, 2019, to ₱37 million as of December 31, 2020, due to the higher tax payable for the year.

- Contract liabilities decreased by 96% from ₱96 million as of December 31, 2019, to ₱4 million as of December 31, 2020, due to recognition for the year.
- Lease liabilities decreased by 32% from ₱6 million as of December 31, 2019, to ₱4 million as of December 31, 2020, due to payments for the year.
- Retirement benefit obligation increased by 29% from ₱3 million as of December 31, 2019, to ₱4 million as of December 31, 2020, due to actuarial adjustments.

Total stockholders' equity increased by 19% from ₱553 million as of December 31, 2019, to ₱656 million as of December 31, 2020, due to the earnings recorded for the year.

## **KEY PERFORMANCE INDICATORS**

The Company has set out below certain performance indicators that it employs in period-to-period analysis and comparison of financial data:

	For the years ended December 31,				
	2022	2021	2020	2019	
Revenues (₱ thousands)	1,964,800	1,585,028	1,466,659	1,334,081	
Revenue growth (%)	24%	8%	10%	14%	
Gross profit margin (%)	20%	21%	17%	15%	
Net profit (₱ thousands)	191,972	169,632	103,064	66,643	
Net profit margin (%)	10%	11%	7%	5%	
Net profit margin (%)	10%	11%	7%	5%	

Note:

1) Gross profit margin is Gross Profit over Revenues

2) Net profit margin is Net profits over Revenues

#### LIQUIDITY AND CAPITAL RESOURCES

## **Cash Flows**

	2022	2021	2020	2019 (as restated)
In Php Thousands				
Net cash from (used in) operating activities	(298,875)	288,747	(674,026)	(30,673)
Net cash from (used in) investing activities	(35,953)	31,468	(125,333)	(13,596)
Net cash from (used in) financing activities	(493,685)	548,109	799,493	75,152
Effect of exchange rate changes on cash	419	37	(1,035)	(107)
Net increase (decrease) in cash	(828,094)	868,361	(901)	30,776
Cash at beginning of year / period	930,811	62,450	63,351	32,575
Cash at end of year / period	102,717	930,811	62,450	63,351

#### **Contractual Obligations and Commitments**

The following table summarizes the Company's contractual obligations and commitments as of December 31, 2022:

	Total	2022	2023 to 2027	Over 5 years
		(in ₱ th	ousands)	
Loans and other borrowings	188,377	188,377	-	-
Trade and other payables	1,485,928	1,485,928	-	-
Total	1,674,305	1,674,305	-	-

#### Indebtedness

The Company had outstanding loan and other borrowings of ₱404 million, ₱1,211 million, ₱646 million, and ₱188 million as of December 2019, 2020, 2021, and 2022, respectively.

#### **Off-Balance Sheet Arrangements**

As of December 31, 2022, there were no off-balance sheet arrangements or obligations that were likely to have a current or future effect on the Company's financial condition, revenues or expenses, results of operations, liquidity, capital expenditures or capital resources that is material to investors.

## QUANTITATIVE AND QUALITATIVE DISCLOSURE OF MARKET RISK

The Company is exposed to various types of market risks in the ordinary course of business, including interest rate risk, liquidity risk, and credit risk.

#### Interest Rate Risk

The Company is exposed to changes in market interest rates through its cash in banks, which are subject to variable interest rates. All other financial assets and financial liabilities are either non-interest-bearing or subject to fixed interest rates.

## Liquidity Risk

The Company manages its liquidity needs by carefully monitoring scheduled debt servicing payments for long-term financial liabilities as well as cash outflows due in a day-to-day business. Liquidity needs are monitored in various time bands, on a day-to-day and week-to-week basis, as well as on the basis of a rolling 30-day projection. Long-term liquidity needs for a six-month and one-year period are identified monthly.

The Company maintains cash to meet its Equity requirements for up to 60-day periods. Excess cash are invested in time deposits and short-term marketable securities.

## Credit Risk

Credit risk is the risk that the counterparty may fail to discharge an obligation to the Company. The Company is exposed to this risk for various financial instruments arising from selling goods and services to customers and placing deposits with banks.

The Company continuously monitors defaults of customers and other counterparties identified either individually or by group and incorporate this information into this credit risk controls. The Company's policy is to deal only with creditworthy counterparties.

## FINANCIAL STATEMENTS

Please see accompanying 2022 Audited Financial Statements (2022 AFS)

## INDPENDENT AUDITORS

The financial statements of the Company as of and for the year ended December 31, 2022, and 2021, were audited by Punongbayan & Araullo (Grant Thornton), independent auditors, as stated in their report attached to this Annual Report.

Punongbayan & Araullo has acted as the Company's external auditor since December 7, 2020. Mr. James Joseph Benjamin J. Araullo is the current audit partner for the Company and has served as such since December 7, 2020. The Company has not had any material disagreements on accounting and financial disclosures with its current external auditor for the same periods or any subsequent interim period.

Punongbayan & Araullo, has neither shareholdings in the Company nor any right, whether legally enforceable or not, to nominate persons or to subscribe for the securities of the Company. Punongbayan & Araullo will not receive any direct or indirect interest in the Company or its securities (including options, warrants or rights thereto) pursuant to or in connection with the Offer. The foregoing is in accordance with the Code of Ethics for Professional Accountants in the Philippines set by the Board of Accountancy and approved by the Professional Regulation Commission.

The following table sets out the aggregate fees paid to Punongbayan & Araullo for professional services rendered in respect of the audit of the Company's historical financial statements, excluding out-of-pocket expense incidental to such services an excluding fees directly related to the Offer:

	2022	2021
Audit and Audit	920,000	800,000
Related Fees (in ₱)		

The Company did not engage the services of the External Auditors and has not paid other fees, except as stated above.

#### PART 3 – CONTROL AND COMPENSATION INFORMATION

The Company's overall management and supervision are undertaken by the Board. The Company's executive officers and management team cooperate with the Board by preparing appropriate information and documents concerning the business operations, financial condition, and results of operations for its review. Currently, the Board consists of seven members, of which four are independent directors. All the directors named below were elected at the special meeting of the stockholders of the Company held on 2 August 2021. All directors will hold office until their successors have been duly elected and qualified.

The following table sets forth the Board of Directors of the Company:

Name	Age	Position	Citizenship
Virgilio Villar	67	Chairman of the Board	Filipino
Ma. Theresa V. Villar	66	Director	Filipino
Maria Patricia Dolor V. Yambing	40	Director	Filipino
Norman K. Macapagal	68	Independent Director	Filipino
Fernando Sixto V. Segovia	62	Independent Director	Filipino
Brian N. Edang	44	Independent Director	Filipino
Gerardo J. Guerrero	70	Independent Director	Filipino

The following table sets forth the Company's key executive and corporate officers (Senior Management)

Name	Age	Position	Citizenship
Maria Patricia Dolor V. Yambing	40	President and CEO	Filipino
Maria Carmela D. Ochoa	43	CFO	Filipino
Daniel C. Zulueta	60	Corporate Secretary	Filipino
Luis Melquiades P. Garcia III	33	Treasurer and Investor Relations Officer	Filipino

The following states the business experience of the Company's incumbent directors and officers for the last five (5) years:

#### Virgilio B. Villar, Chairman of the Board

Mr. Villar, 67, took over management of Medilines in 2008 and successfully managed it over the years to become one of the top distributors of medical devices in the Philippines. He was President and CEO of Medilines from 2008 to 2020. Pivotal to his success in the medical industry was his 21 years of experience as Managing Director of B. Braun Medical Supplies, Inc., a German multinational healthcare company in the Philippines. Before moving to the medical devices and equipment industry, Mr. Villar held sales and marketing position in various multinational companies including Unilever and Scott Paper Philippines. Mr. Villar graduated from the University of the Philippines with a degree in Bachelor of Science in Industrial Engineering and a degree in Master of Business Administration. He also took Advanced Management Studies in Cologne, Germany.

#### Theresa V. Villar, Director

Mrs. Villar, 66, joined Medilines as Human Resource Consultant in 2022. The culmination of hear wealth of experience in Human Resources was her 17 years in San Miguel Corporation, where she was VP from 1995 to 1998. Prior to this, she was Human Resources Training Manager for various companies including Western Minolco, Fuji Xerox, and National Food Authority. Mrs. Villar graduated from the University of the Philippines with a degree in Bachelor of Science in Psychology.

#### Maria Patricia Dolor V. Yambing, Director, President and CEO

Mrs. Yambing, 40, is a graduate of Ateneo de Manila University with a degree in Bachelor of Science in Management in 2004. She took her Double-Degree Asia MBA Program in National University of Singapore and in Fudan University in Shanghai from 2013 to 2015. She became the Business Unit Head of Asya Medika, Inc. from 2015 to 2020, before

joining Medilines as President and CEO. She held marketing positions in various multinational companies including Microsoft, Kimberly Clark, and Sara Lee.

## Fernando Sixto V. Segovia, Independent Director

Mr. Segovia, 62, is a Managing Director at ADP Pharma Corporation. He has held several directorship and head executive positions in various healthcare companies, including Pascual Total health, Exeltis Pharma, Novartis Healthcare, InterMed Marketing Philippines, Bristol Myers Squibb, and Pfizer Philippines. He was the President and majority owner of Seville Pharmaceuticals Incorporated. He is a took his Master of Business Administration Senior Executive Program in Ateneo de Manila. He graduated from San Beda College with a degree in Bachelor of Science in Management.

#### Norman K. Macapagal, Independent Director

Mr. Macapagal, 67, is the President of EEI Limited Incorporated. He is also a board trustee in Philippine Constructors' Association and member of the JCI Senate Philippines. He is a candidate for Master of Business Administration in Ateneo de Manila Graduate School and has a degree in Bachelor of Science in Industrial Engineering from University of the Philippines.

#### Brian N. Edang, Independent Director

Mr. Edang 43, is a Certified Public Accountant. He graduated cum laude with a Bachelor of Science in Accountancy from the University of St. La Salle in Bacolod. He is currently the Chief Financial Officer & Head of Investor Relations of Vista Land & Lifescapes, Inc. he is also Treasurer and Director of the following companies: Vista Residences Incorporated, Brittany Corporation, Crown Asia Properties Incorporated, Communities Philippines Incorporated, and Camella Homes Incorporated. Prior to joining the group, he was with SGV & Co. (EY Philippines) as an external auditor from 1999 to 2004. He is the Head Investor Relations of Vista Land from 2007 up to present, as well as their Chief Financial Officer since November 2018. Mr. Edang is a Member of the Philippine Institute of Certified Public Accountants (PICPA) and the Financial Executives Institute of the Philippines (FINEX).

#### Gerardo J. Guerrero, *Independent Director*

Mr. Guerrero, 70, is the General Manager and a director of Medpro Medical Suppliers Incorporated. He has held more than 29 years of top executive positions in various healthcare companies including Asya Medika Incorporated, Tyco Healthcare, and B. Braun Medical Supplies Incorporated. He is a graduate of the Financial Management Module of the Management Development Program in Asian Institute of Management. He has a degree in A.B. Political Science from Ateneo de Manila University.

#### Maria Carmela D. Ochoa, CFO

Mrs. Ochoa, 44, is a Certified Public Accountant. She took her Masters in Business Administration at De La Salle University Manila. Prior to joining the Company, she held senior finance and auditor positions for 18 years with various companies, which include SGV, San Miguel Corporation, Bayan Telecommunications, Inc., ABS-CBN Broad Casting Corporation, and VDT-3 Services Inc. Mrs. Ochoa is a member of the Philippine Institute of Certified Public Accountants (PICPA).

#### Daniel C. Zulueta, Corporate Secretary

Mr. Zulueta, 60, graduated form the Far Eastern University with a degree in Bachelor of Arts in Economics and a degree in Bachelor of Science in Commerce, receiving the highest honors in both degrees. Prior to joining the Company, he held positions in Sales, Product Management, and Business Development for 23 years. He is also the General Manager of the Company.

#### Luis Melquiades P. Garcia III, Treasurer and Investor Relations Officer

Mr. Garcia, 33, took his Masters of Business Administration from the Asian Institute of Management and a degree in Business Administration majoring in Financial Management from Far Eastern University. Prior to joining the Company, he held positions as Finance Manager and Mergers and Acquisition Analyst in various companies. He is also the Finance Manager of Medilines.

# INVOLVEMENT IN CERTAIN LEGAL PROCEEDINGS OF DIRECTORS AND SENIOR MANAGEMENT

To the best of its knowledge, none of the above-named directors or executive officers has been subject to the following:

- Any bankruptcy petition filed by or against any business of which such person was a general partner or executive officer either at the time of the bankruptcy within two years prior to that time;
- any conviction by final judgement, including the nature of the offense, in a criminal proceeding, domestic or foreign, or being subject to a pending criminal proceeding, domestic or foreign, excluding traffic violations and other minor offenses;
- any order, judgement or decree, not subsequently reverse, suspend or vacated, of any court of competent jurisdiction, domestic or foreign, permanently or temporary enjoining, barring, suspending or otherwise limiting his or her involvement in any type of business, securities, commodities, or banking activities; or
- found by a domestic or foreign court of competent jurisdiction (in a civil action), the SEC or comparable foreign body, or a domestic or foreign exchange or other organized trading market or self-regulatory organization, to have violated a securities or commodities law or regulation.

#### FAMILY RELATIONSHIPS

Mr. Virgilio B. Villar and Mrs. Maria Theresa V. Villar, both directors, are spouses. Mrs. Maria Patricia Dolor V. Yambing is a Director, President and CEO, and is the daughter of Mr. Virgilio B. Villar and Maria Theresa V. Villar. Other than the foregoing, there are no family relationships either by consanguinity or affinity up to the fourth civil degree among the directors, executive officers, and shareholders.

#### **BOARD COMMITTEES**

Specific responsibilities of the Board are delegated to the Audit Committee and Corporate Governance Committees.

#### Audit Committee

The Audit Committee shall enhance the Board's oversight capability over the company's financial reporting, internal control system, internal and external audit processes, and compliance with applicable laws and regulations. It shall be responsible for the setting up of the Internal Audit Department and for the appointment of the Internal Auditor as well as the independent external auditor who shall both report directly to the Audit Committee. It shall monitor and evaluate the adequacy and effectiveness of the internal control system. Further, the Audit Committee shall have explicit authority to investigate any matter within its terms of reference, full access to and cooperation by management and full discretion to invite any director or executive officer to attend meetings, and adequate resources to enable it to effectively discharge its functions.

The committee shall consist of at least three appropriately qualified non-executive directors, at least two (2) of whom shall be independent directors, including the committee's chairperson. Preferably, all of the members of the committee must have relevant background, knowledge, skills, and/or experience in the areas of accounting, auditing, or related financial management expertise or experience. The chairman of the Audit Committee should not be the chairman of the Board or of any other committees.

The Audit Committee also has the duty and responsibility to assist the Board of Directors in the performance of the functions of a Related Party Transactions Committee and Board Risk Oversight Committee.

The committee is chaired by Brian N. Edang and has Mr. Virgilio B. Villar and Fernando Sixto Segovia as members.

#### **Corporate Governance Committee**

The Corporate Governance Committee has the duty and responsibility to assist the Board of Directors in the performance of its corporate governance responsibilities, including the functions of a nomination and remuneration committee.

It should be composed of at least three members, at least two (2) of whom shall be independent directors including the chairman of the committee.

The committee is chaired by Fernando Sixto V. Segovia and has Patricia Yambing and Brian Edang as members.

## COMPLIANCE WITH CORPORATE GOVERNANCE PRACTICES

The Board has adopted the Manual on Corporate Governance ("Manual"), which institutionalizes the principles of good corporate governance in the entire organization. We believe that it is a necessary component of sound strategic business management, hence, we undertake efforts to create awareness within the organization.

The Manual provides that it is the Board that has the primary responsibility for the governance of the corporation. In addition to setting the policies for the accomplishment of corporate objectives, it has the duty to provide an independent check on the Management. The Board is mandated to attend its regular and special meetings in person or through teleconferencing.

In adopting the Manual, we understand the responsibilities of the Board and its members, in governing the conduct of the business of the Company, the Board Committees, in focusing on specific board functions to aid in the optimal performance of its roles and responsibilities, and the officers, in ensuring adherence to corporate principles and best practices.

## EXECUTIVE COMPENSATION

The following are the Company's president and four most highly compensated executive offers for the year ended December 31, 2022:

Rank	x Name Position		
1 <sup>st</sup>	Ma. Patricia V. Yambing	Director, President, and CEO	
2 <sup>nd</sup>	Daniel C. Zulueta	General Manager	
3 <sup>rd</sup>	Luigi E. Gamboa	Business Unit Head	
4 <sup>th</sup>	Margarita D. Villarico	Chief Financial Officer	
5 <sup>th</sup>	Maria Carina S. Santillan	Supply Chain Manager	

The following table identifies and summarizes the aggregate compensation (actual and expected) of the Company's President and the four most highly compensated executive officers of the Company in 2022, 2021, 2020, and 2019:

Year	Salaries and Wages (in Php)	Bonus (In Php)	Total (In Php)
2022	19,126,683	1,311,188	20,437,871
2021	11,449,462	2,207,273	13,656,735
2020	8,634,117	733,682	9,367,799

## STANDARD ARRAGEMENTS

There are no standard arrangements pursuant to which the Board of Directors are compensated, or are to be compensated, directly or indirectly, for any services provided as a director.

## EMPLOYMENT CONTRACT BETWEEN THE COMPANY AND SENIOR MANAGEMENT OFFICERS

There are no special employment contracts between the company and Senior Management.

## WARRANTS AND OPTIONS HELD BY THE SENIOR MANAGEMENT OFFICERS AND DIRECTORS

There are no outstanding warrants or options held by Senior Management, and all officers and directors as a group.

## **Contextual Information**

Company Details	
Name of the Organization	Medilines Distributors, Inc. (hereinafter referred to as "Medilines" or
	the "Company")
Location of Headquarters	3 <sup>rd</sup> Floor, Vistamall Hub, C.V. Starr Avenue, Pamplona Dos, Las Piñas
	City
Location of Operations	The Company is currently located in the following location/s:
	Metro Manila
Report Boundary: Legal	Subsidiaries:
entities (e.g., subsidiaries) included in this report*	None
Business Model, including Primary Activities, Brands, Products, and Services	Medilines Distributors, Inc., incorporated on July 12, 2002, is an essential distributor of critical medical equipment to public and private healthcare facilities across the Philippines – products such as linear accelerators for cancer treatment, dialysis machines for treatment of kidney diseases, and imaging machines such as CT scans, x-rays, and MRI's, from world leading principals such as B. Braun (Germany), Siemens Healthineers (Germany), and Varian (USA). The Company's portfolio primarily caters to the leading categories of specialized medicine in the Philippines. These categories, in turn, address some of the top causes of mortality among Filipinos – cardiovascular diseases, cancer, chronic obstructive pulmonary disease, diabetes, pneumonia, and tuberculosis. The Company is focused on three core categories: diagnostics imaging, dialysis, and cancer therapy. These three categories were carefully selected over year of experience to ensure that the company sustains growth over the long term. With the offering of world class products
	in these categories, the Company have gained the trust of customers
Reporting Period	in both the private and public health sectors. January 1, 2022 – December 31, 2022
Highest Ranking Person	Ma. Patricia Dolor V. Yambing – President and CEO
responsible for this report	

## Materiality Process

Explain how you applied the materiality principle (or the materiality process) in identifying your material topics.

Medilines is committed to identifying its stakeholders in order to fully engage them towards the economic, social, and environmental wellbeing of the Company and its surrounding communities.

The Medilines management team will be conducting a series of discussions to identify and understand the needs of the Company's stakeholders, which would include its investors, employees, business partners, government agencies, and the community the Company is operating in. These discussions will present a bigger picture of how the Company's operations would impact each stakeholder and how the Company is making improvements to meet these financial and non-financial needs. The Company will be utilizing the UN Sustainable Development Goals (UNSDG) as framework in order to identify the impact of the Company's operations to the environment, economy, and society.

## **ECONOMIC**

Economic Performance

Direct Economic Value Generated and Distributed

Disclos	ure	Amount	Units
Direct economic value generated (revenue)		1,964,800,406	Php
Direct economic value distributed:			
a.	Operating costs	124,802,000	Php
b.	Employee wages and benefits	42,945,779	Php
с.	Payments to suppliers, other operating costs	1,581,474,295	Php
d.	Dividends given to stockholders and interest	25,444,725	Php
	payments to loan providers		
e.	Taxes given to government	64,928,534	Php
f.	Investments to community (e.g., donations, CSR)	-	Php

Medilines' Impact	Stakeholders Affected
Medilines Distributors, Inc is an essential distributor of critical medical equipment to public and private healthcare facilities across the Philippines. It is the first pureplay public healthcare distributor company. The Company's portfolio primarily caters to the leading categories of specialized medicine in the Philippines – diagnostic imaging, dialysis, and cancer therapy. These categories, in turn, address some of the top causes of mortality among Filipinos namely: cardiovascular diseases, cancer, chronic obstructive pulmonary disease, diabetes, pneumonia, and tuberculosis.	Investors, Principals/Business Partners, Customers, Employees.
Since 2002, Medilines has been consistent in growing its business. For the years ended December 31, 2019 to December 31, 2022, the Company's consolidated revenues grew from ₱1,334 million to ₱1,965 million which translates to a CAGR of 14%. Net income likewise recorded strong growth, climbing from ₱66 million to ₱192 million during the same period which translates to a CAGR of 42%.	
The Company's employees receive competitive benefits and incentives in addition to their salary. Such benefits includes a retirement plan which are unfunded and non-contributory that is covered by the Company.	
Medilines is confident in their ability to consistently deliver outstanding results provided its almost 20 years commitment and dedication in providing the world class healthcare facilities to Filipinos.	
What are the Risk/s Identified?	Which stakeholders are affected?

The company's future growth and development are dependent, in part, on its ability to expand its offerings, implementing growth strategies, demand for its products and services, and its reliance on a limited number of third-party suppliers for merchandise and medical devices, among others. These risks may pose threat or material impact to cash flow and margins.	Investors, Principals/Business Partners, Customers, Employees.	
Management Approach to Risks		
Aside from the Company's experience in the medical equipment field for almost 20 years, the Company also looks at placing the right people in place for its growth plans. The Company's products would always remain relevant as it is in an industry where there will be a patient needing of proper healthcare. In order to provide quality healthcare, the Company always surveys new developments in terms of healthcare equipment and is always open to accommodate new suppliers in its portfolio. What are the Opportunity/ies Identified? Medilines plans to expand on its medical consumables business which provides faster turnover and		
higher margins.		
Management Approach to Opportunities Medilines aims to deliver world class healthcare and value to all of its stakeholders by continuing its mission of improving the lives of all Filipinos by introducing quality life-saving innovations to the Philippine market, providing its customers top medical devices, creating harmonious relationships with world renowned innovators, and being the trusted partner of healthcare institutions and professionals.	Investors, Principals/Business Partners, Customers, Employees.	

## Climate-related risks and opportunities

GO	VERNANCE	
a.	Describe the Board's oversight of climate- related risks and opportunities	The Board of Directors is responsible in identifying key risk areas and performance indicators and monitor then with due diligence to enable the corporation to anticipate and prepare for possible threats to Medilines' operational and financial viability. Furthermore, the Board oversees that a sound enterprise risk management (ERM) framework is in place to effectively identify, monitor, assess, and manage key business risks.
b.	Describe management's role in assessing and managing climate- related risks and opportunities	The Management, through the leadership of the Chief Financial Officer (CFO), provides accurate reports regarding insurances in place and creates a proper assessment report to the Board Members of any climate-related risks and opportunities identified in the operations.
STR	ATEGY	
a.	Describe the climate- related risks and opportunities the organization has identified over the short, medium, and long term	Medilines covers climate-related risks under "Risks Relating to the Philippines" under its Annual Report. There can be no assurance that the occurrence of such natural catastrophes will not materially disrupt the Company's operations, and consequently, may adversely affect its business, financial condition and results of operations.

		Currently, the company may look into carrying insurance for certain catastrophic events in order to be adequately covered in case of such catastrophes.
RIS	SK MANAGEMENT	
a.	Describe the organization's processes for identifying and assessing climate-related risks	The Board of Directors, together with the Company's management, holds discussions and meetings to identify potential climate-related events and the risks they pose for the Company. Through these, the management is also able to identify the appropriate risk-mitigation measures to ensure that the Company continues to achieve its strategic business objectives.
b.	Describe the organization's processes for managing climate- related risks	In terms of its inventories, the Company purchases several inventory insurances to help protect the company from risks relating to inventory management.
		The Company is looking into acquiring additional insurances to adequately cover it in case of natural calamities.
с.	Describe how processes for identifying, assessing, and managing climate- related risks are integrated into the organization's overall risk management	Climate-related risks are accounted for and considered in all risk- events identified within the Company's Enterprise Risk Management Framework. The identification, planning, implementation, monitoring, and evaluation of all climate-related risks are specifically governed within the Company's Annual report under "Risks Related to the Philippines".
Me	etrics and Targets	
		gets used to assess and manage relevant climate-related risks and
ор	portunities where such infor	mation is material
a) b)	Disclose the metrics used by the organization to assess climate-related risks and opportunities in line with its strategy and risk management process Describe the targets used by the organization to manage climate-related risks and opportunities	Medilines recognizes that natural or other catastrophes, including severe weather conditions, may materially disrupt its operations and financial condition. While it has no specific metrics and targets to assess and manage climate-related risks and opportunities, Medilines continually adopts a sound risk management that will make the most of the business opportunities and reduce adverse results of risks.
	and performance against targets	

## **Procurement Practices**

Proportion of spending on local suppliers

Disclosure	Quantity	Units
Percentage of procurement budget used to significant locations	92	%
of operations that is spend on local suppliers		

Medilines' Impact	Stakeholder	s Affected
Medilines' supplies are from the local offices of multinational	Investors,	Principals/Business
medical device companies, who import these to the Philippines.	Partners,	Customers,
The Company's top suppliers include its major principals B. Braun	Employees.	
Avitum Philippines, Siemens Healthcare Philippines, and Varian		
Medical Systems Philippines. Siemens Healthcare (Germany) is one		
of the top medical imaging companies in the world, with over 120		
years of experience in the medical field and 18,500 patents globally.		
B. Braun (Germany) is one of the world's leading providers of		
extracorporeal blood treatment and have been a reliable partner		
and provider of renal care products and services in the Philippines		
since 1989, when its Avitum division began its dialysis center		
operations. Varian (USA) has a pioneering history of advancing		
radiotherapy, radiosurgery, and many other vital cancer-fighting		
tools since 1937.		
The Company's principal suppliers are selected based on several		
key factors which include (1) the company or brand's fit to our		
strategy, (2) the size of the demand for their products in the		
Philippine market, (3) the principal's image and reputation in the		
healthcare industry, (4) the agreed upon authorized areas of		
distribution, and (5) the support they guarantee to give to		
Medilines including regulatory, importation, marketing, training,		
installation support, after sales service, and ideal payment terms.		
Management Approach to Impacts		
Medilines manages its inventory in several ways First procurement	is usually trid	gered by purchase

Medilines manages its inventory in several ways. First, procurement is usually triggered by purchase orders. The company abides by the rules of "No P.O., No Purchase" under normal circumstances. Second, an Inventory Review is conducted every month where inventory shelf life and aging are discussed to form actions plans. Action plans include inventory keeping, moveout, donation, sale, or scrapping. Third, the Company conducts a monthly internal inventory count and a semi-annual wall-to-wall inventory count with auditors and accounting officers. Fourth, the Company conducts quality checks and run tests upon receipt of the items. Fifth, the central business IT system, Microsoft Dynamics 365 Business Central, digitally records and monitors the Company's inventory management processes. Finally, the Company have several inventory insurances in place that help protect the Company from further risks. The Company has shock throughput insurance, which covers transfer and storage of goods.

Risks to Medilines	Stakeholders Affected		
The Company relies on third-party distributors and suppliers, and other third-party logistics providers for the delivery of the Company's products. The Company only has limited control over the timing of deliveries and the security of its products while they are being transported. A disruption within its logistics or supply chain network could have adverse effect on the Company's ability to distribute and maintain inventory.	Investors, Principals/Business Partners, Customers, Employees.		
Management Approach to Risks			
The Company regularly monitors its inventory levels and consider order lead time in the replenishment of its inventories to mitigate the risk of product unavailability. The Company also seeks to address this			

risk with its selection policy for suppliers which includes consideration of the supplier's location, brand reputation, capacity to supply, ability to deliver on time, and compliance with its requirements.

Opportunities	Stakeholders Affected	
The Company is looking to expand its product network by	Investors, Principals/Business	
broadening its product offering. It is also planning to maintain its	Partners, Customers,	
relationship with its Principals who are well known for their quality	Employees.	
and service.		

Management Approach to Opportunities

The Company keep its doors open to other principals, whether directly competing or complementary with its existing product lines, or from an entirely different healthcare category altogether. Further, the Company still maintains and continues to strengthen the good relationship it has with its existing suppliers.

## Anti-corruption

Training on Anti-corruption Policies and Procedures

Disclosure	Quantity	Units
Percentage of employees to whom the organization's anti-	100	%
corruption policies and procedures have been communicated to		
Percentage of business partners to whom the organization's	100	%
anti-corruption policies and procedures have been		
communicated to		
Percentage of directors and management that have received	100	%
anti-corruption training		
Percentage of employees that have received anti-corruption	100	%
training		

## Incidents of Corruption

Disclosure	Quantity	Units
Number of incidents in which directors were removed or	0	#
disciplined for corruption		
Number of incidents in which employees were dismissed or	0	#
disciplined for corruption		
Number of incidents when contracts with business partners	0	#
were terminated due to incidents of corruption		

Medilines' Impact	Stakeholders Affected
Medilines aims to cultivate a workplace with honesty and	Employees, Business Partners,
transparency, hence the Company prohibits employees and	Investors
other members of the group to engage in the acts of bribery,	
kickbacks, and any form of compensation to Government	

officials and employees, political parties, and/or business partners. The Company provides anti-corruption training upon its onboarding and the Company annually monitors conduct to prevent the occurrence of corruption.	
Directors and officers annually undergo corporate governance seminars which are facilitated by SEC accredited facilitators.	
Finally, the Company constantly engages with its Business Partners regarding their business performances, during which they are assessed of their compliance with the Company's anti- corruption policies.	

## Management Approach to Impacts

Transparency, accountability, and compliance is essential to corporate governance. These acts as a deterrent to mismanagement of corporate assets. Therefore, it is critical that all material information about the corporation be publicly and timely disclosed in compliance with regulatory policies. Such information include earnings results, asset acquisition or disposition, off-balance-sheet transactions, related party transactions, and both direct and indirect remuneration of Board and Management Members.

The Board is expected to disclose material information dealings. It shall cause the filing of all required information through the appropriate mechanisms for listed companies and submissions to the Commission for the interest of its stockholders and other stakeholders.

According to its Code of Business Ethics, Medilines implements the following:

## Whistle-Blowing Policy

This policy has been established to ensure that all cases of suspected wrongdoing are reported and managed in a timely and appropriate manner. Any director, officer, manager, or employee may discuss or disclose in writing any concern on potential violation of the laws as well as the Company's policies and procedure. Any report covered by this policy may be made to the Human Resource Department or to the President of the Company.

## **Financial Transparency**

All financial, accounting, regulatory, governance, and other reports, submissions, disclosures and records of the Company shall properly and accurately reflect the transactions in required detail, and in accordance with the Company's standard accounting practices and procedures, applicable government regulations, and the its system of internal controls and audit protocols. It is the responsibility of all employees in finance and accounting-related functions, and those with management and stewardship responsibilities, to promote, foster and support a culture of integrity, transparency, accountability, and honesty in reporting.

The Company is still on the process of drafting additional policies that would make sure that its employees, managers, officers, and Board Members would adhere to the highest standards of ethical business and good corporate governance.

**Risk to Medilines** 

Medilines is in the business of distributing critical medical equipment to public and private healthcare facilities across the Philippines, the Company's procurement and distributing transactions may be subject to issues of fairness and transparency.	Employees, Suppliers		
Management Approach to Risks			
Medilines' Board members have the responsibility in ensuring that there is a group-wide policy and system overseeing related part transactions (RPTs) and other unusual or infrequently occurring transactions, particularly those which pass certain thresholds of materiality.			
The Board members is also responsible for formulating and implementing policies and procedures that would ensure the integrity and transparency of related party transactions between and among the corporation and its partners, joint ventures, associates, affiliates, major stockholders, offices, and directors, including their spouses, children and dependent siblings and parents, and of interlocking director relationships by members of the Board.			
Medilines has a policy for Conflict of Interest which states:			
<ul> <li>Employees may not engage in activities which could conflict with the Company's business and could interfere with the fulfillment of the employee's job responsibilities, which at all times, must be performed in the Company's best interests; and</li> <li>Employees may not use their position with the company, or company's information or assets from their personal gain or for their family members, whether directly or indirectly, or for the improper benefit of others.</li> </ul>			
Opportunities	Stakeholders Affected		
Medilines ensures that its policies assure the confidentiality and security of information, transparency in the Company's internal workings, and the proper management of operations and Company assets.	Employees, Suppliers, Business Partners, Investors, Customers, Management		
Management Approach to Opportunities			
Medilines strictly abides by its Code of Conduct & Ethics and as such has already taken steps to ensure that its anti-corruption policies are communicated to its stakeholders. Moreover, the Company aims to develop policies that will detect and prevent corruption within the Company.			
acteres ponees that win acteer and prevent contraption within the	, company,		

## **ENVIRONMENTAL**

## **Resource Management**

## Energy consumption within the organization:

Disclosure	Quantity	Units
Energy consumption (renewable sources)	Not available	GJ
Energy consumption (gasoline)	Not available	GJ
Energy consumption (LPG)	Not available	GJ
Energy consumption (diesel)	Not available	GJ
Energy consumption (electricity)	Not available	kWh

\*The company will start to measure its energy consumption for 2022

## Reduction of energy consumption

Disclosure	Quantity	Units
Energy consumption (renewable sources)	Not available	GJ
Energy consumption (gasoline)	Not available	GJ
Energy consumption (LPG)	Not available	GJ
Energy consumption (diesel)	Not available	GJ
Energy consumption (electricity)	Not available	kWh

\*The company will start to measure its energy consumption for 2022

\*\*There is no comparable data available, the baseline year is 2022

Medilines' Impact	Stakeholders Affected		
The Company currently leases its warehouses where its inventories are	Employees, Customers,		
stored. The facility that consumes the most electricity is the cold	Communities		
storage. The cold storage maintains a sub zero temperature that is			
required for supplies such as Dialysis consumables.			
Management Approach to Impacts			
Medilines ensures efficient use of energy. The Company makes sures that	t its energy consumption levels		
are just enough to maintain proper operations of its business.			
Unnecessary use of energy is further reduced by setting up maintenance	schedules of equipment, such		
as air conditioning, to ensure that these equipment are still energy efficient.			
Risk to Medilines	Stakeholders Affected		
Power interruptions due to natural catastrophes or lacking in power	Employees, Shareholders,		
supply could pose some risk on the Company's operations.	Customers		
Management Approach to Risks			
Medilines has set of procedures to make sure that operations are contin	ued despite power		
interruptions. In its leased warehouses, it makes sure that preventive maintenance of its generator			
sets are conducted regularly and are in good working condition. For its office operations, the			
Company has set of cloud servers where company files could be accessed remotely. The server has a			
power generator in place to make sure that it is working even without power. These safeguards will			
ensure that the Company will continue its operations despite power outages.			

The Company make sure that it keeps up with the lates technology in	Employees, Service		
terms of office equipment to ensure that its office equipment would	Providers, and Customers		
lessen its electricity consumption.			
Management Approach to Opportunities			
Optimizing the use of its office equipment helps ensure energy efficient operations.			

## Water consumption within the organization

Disclosure	Quantity	Units
Water withdrawal	Not	Cubic meters
	available	
Water consumption	Not	Cubic meters
	available	
Water recycled and reused	Not	Cubic meters
	available	

\*The company will start to measure its energy consumption for 2022

\*\*There is no comparable data available, the baseline year is 2022

Impact, Risks, Opportunities, and Management Approach	Stakeholders Affected
Medilines' office operations is the only significant contributor to the consumption of water resources in the company. The Company's offices and warehouses use water for employee drinking, restroom, area sanitation.	Employees, Management
The Company still aims to conserve as much water as it can by implementing in-house policies such as ensuring that faucets are turned off when not in use and regular plumbing maintenance. Employees are also encouraged to avoid necessary use of water resources in office premises.	
Medilines' will continue such measures to make sure that there is an efficient use of water resources.	

## Ecosystems and biodiversity (whether in upland/watershed or coastal/marine)

Disclosure	Quantity	Units
Operational sites owned, leased, managed in, or adjacent to, protected	Not applicable	
areas and areas of high biodiversity value outside protected areas		
Habitats protected or restored	Not applicable	
IUCN Red List species and national conservation list species with habitats	Not applicable	
in areas affected by operations		

The company does not operate within or adjacent to biodiversity-rich areas.

While this topic is deemed not material to the business of the Company, Medilines still continues to manage its energy, water, and wastes to prevent any negative impacts to the environment. As of the date of this report, the Company does not operate within or adjacent to biodiversity-rich areas.

## Environmental impact management

Air Emissions

<u>GHG</u>

Disclosure	Quantity	Units
Direct (Scope 1) GHG Emissions	Not available	Tonnes
		CO2e
Energy indirect (Scope 2) GHG Emissions	Not available	Tonnes
		CO2e
Emissions of ozone-depleting substances (ODS)	Not available	Tonnes

\*The company will start measuring its emissions starting 2022

As of December 31, 2022, the Company has no available monitoring of air emissions such as nitrous oxides (NOx), sulfur oxides (SOx), and particulate matter (PM). However, the Company still continues to track its energy usage and manages them accordingly.

Medilines' Impact, Risk, and Opportunities	Stakeholders Affected
Medilines utilizes its 4 delivery trucks for the transportation of its	Employees, Customers
supplies and equipment to its customers. These delivery trucks are	
also the Company's main source of air pollutants coming from its	
operations.	
The Company optimizes the use of its delivery trucks through proper	
inventory planning and streamlining delivery schedules. These efforts	
aim to reduce the intensity of emission produced by the constant use	
of its delivery trucks for transportation.	
Management Approach to Impacts, Risks, and Op	portunities
Medilines ensures efficient use of energy resources through proper s	scheduling of its deliveries and
maintenance of its vehicles. The same scheduling and maintenand	ce is being observed with its
equipment such as chillers, air-conditioning, and other fixtures that use	electricity. The Company makes
sures that these equipment are still efficient in using energy and are al	ways in top shape for everyday
operations.	
· ·	
Risks to Medilines	Stakeholders Affected
Risks to Medilines Power interruptions due to natural catastrophes such as typhoons and	Employees, Customers,
Risks to Medilines Power interruptions due to natural catastrophes such as typhoons and extreme flooding would be detrimental to Medilines operations and	
<b>Risks to Medilines</b> Power interruptions due to natural catastrophes such as typhoons and extreme flooding would be detrimental to Medilines operations and could have adverse effects on its financial performance.	Employees, Customers,
Risks to Medilines         Power interruptions due to natural catastrophes such as typhoons and extreme flooding would be detrimental to Medilines operations and could have adverse effects on its financial performance.         Management Approach to Risks	Employees, Customers, Suppliers, Investors
Risks to Medilines         Power interruptions due to natural catastrophes such as typhoons and extreme flooding would be detrimental to Medilines operations and could have adverse effects on its financial performance.         Management Approach to Risks         The Company carries insurance coverage in-line with industry standar	Employees, Customers, Suppliers, Investors ds and requirements to ensure
Risks to Medilines         Power interruptions due to natural catastrophes such as typhoons and extreme flooding would be detrimental to Medilines operations and could have adverse effects on its financial performance.         Management Approach to Risks         The Company carries insurance coverage in-line with industry standar that the impact of such catastrophes would not have adverse effects on	Employees, Customers, Suppliers, Investors ds and requirements to ensure n its operations.
Risks to Medilines         Power interruptions due to natural catastrophes such as typhoons and extreme flooding would be detrimental to Medilines operations and could have adverse effects on its financial performance.         Management Approach to Risks         The Company carries insurance coverage in-line with industry standar that the impact of such catastrophes would not have adverse effects on Opportunities	Employees, Customers, Suppliers, Investors ds and requirements to ensure n its operations. Stakeholders Affected
Risks to Medilines         Power interruptions due to natural catastrophes such as typhoons and extreme flooding would be detrimental to Medilines operations and could have adverse effects on its financial performance.         Management Approach to Risks         The Company carries insurance coverage in-line with industry standar that the impact of such catastrophes would not have adverse effects on Opportunities         Medilines keeps up with the latest best practices in the utilization and	Employees, Customers, Suppliers, Investors ds and requirements to ensure n its operations.
Risks to Medilines         Power interruptions due to natural catastrophes such as typhoons and extreme flooding would be detrimental to Medilines operations and could have adverse effects on its financial performance.         Management Approach to Risks         The Company carries insurance coverage in-line with industry standar that the impact of such catastrophes would not have adverse effects on opportunities         Medilines keeps up with the latest best practices in the utilization and maximization of its equipment and delivery trucks.	Employees, Customers, Suppliers, Investors ds and requirements to ensure n its operations. Stakeholders Affected Employees, Customers
Risks to Medilines         Power interruptions due to natural catastrophes such as typhoons and extreme flooding would be detrimental to Medilines operations and could have adverse effects on its financial performance.         Management Approach to Risks         The Company carries insurance coverage in-line with industry standar that the impact of such catastrophes would not have adverse effects on Opportunities         Medilines keeps up with the latest best practices in the utilization and maximization of its equipment and delivery trucks.         Management Approach to Opportunities	Employees, Customers, Suppliers, Investors ds and requirements to ensure n its operations. Stakeholders Affected Employees, Customers s
Risks to Medilines         Power interruptions due to natural catastrophes such as typhoons and extreme flooding would be detrimental to Medilines operations and could have adverse effects on its financial performance.         Management Approach to Risks         The Company carries insurance coverage in-line with industry standar that the impact of such catastrophes would not have adverse effects on Opportunities         Medilines keeps up with the latest best practices in the utilization and maximization of its equipment and delivery trucks.         Management Approach to Opportunitie         Medilines takes advantage of new methods and practices in monitor	Employees, Customers, Suppliers, Investors ds and requirements to ensure n its operations. Stakeholders Affected Employees, Customers s
Risks to Medilines         Power interruptions due to natural catastrophes such as typhoons and extreme flooding would be detrimental to Medilines operations and could have adverse effects on its financial performance.         Management Approach to Risks         The Company carries insurance coverage in-line with industry standar that the impact of such catastrophes would not have adverse effects on Opportunities         Medilines keeps up with the latest best practices in the utilization and maximization of its equipment and delivery trucks.         Management Approach to Opportunities	Employees, Customers, Suppliers, Investors ds and requirements to ensure n its operations. Stakeholders Affected Employees, Customers s

For delivery trucks, Medilines uses a system that would organize the routing of deliveries to make sure that cargo would be efficiently delivered. While office equipment are being managed and monitored by a centralized system to ensure that energy consumption remains at a manageable level.

## Water Consumption within the organization

Disclosure	Quantity	Units
Water withdrawal	Not available	Cubic meters
Water consumption	Not available	Cubic meters
Water recycled and reused	Not available	Cubic meters

Impact, Risks, Opportunities, and Management Approach	Stakeholders Affected
Medilines operations is not water intensive. However, the Company still acknowledge that water is a natural resource that should be conserved and efficiently used.	Employees
To ensure efficiency in the consumption of water, Medilines makes sure that its toilet and other sanitation areas are maintained as to meet regulatory standards.	

## **Environmental Compliance**

## Non-compliance with Environmental Laws and Regulations

Disclosure	Quantity	Units
Total amount of monetary fines for non-compliance with environmental laws and/or regulations	Not available	Php
No. of non-monetary sanctions for non-compliance with environmental laws and/r regulations	Not available	#
No. of cases resolved through dispute resolution mechanism	Not available	#

	Medilines' Impact	Stakeholders Affected
Medilines is in full compliance with national and local environmental laws.		Employees, Customers
	Management Approach to Impacts	
	nes operations is subject to various environmental regulations. T	he Company makes sures that
it is op	erating within the scope of the following:	
1.	Philippine Environmental Impact Statement System	
2.	The Clean Water Act	
3.	The Water Code	
4.	The Clean Air Act	
5.	Republic Act No. 6969	
6.	Republic Act No. 9003	
7.	Presidential Decree No. 856	

Stakeholders Affected			
Employees, Customers,			
Investors			
Management Approach to Risks			
egulations. The Company			
continues to ensure that all required requirements, permits, and approvals are obtained in a timely			

Permits and approvals are monitored on a regular basis to ensure they are renewed and maintained properly. Regular communication with relevant regulators also enables the Company to monitor regulatory changes and unsure it can comply with new regulatory requirements on a timely basis.

## SOCIAL

## Employee Management, Employee Hiring, and Benefits Employee data

Disclosure	Quantity	Units
Total number of employees	47	#
Number of female employees	18	#
Number of male employees	29	#
Attrition rate	2	%
Ration of lowest paid employee against minimum wage	2	х

## **Employee benefits**

List of Benefits	Y/N	% of female	% of male
		employees who	employees who
		availed for the	availed for the
		year	year
SSS	Y	53%	53%
PhilHealth	Y	51%	47%
Pag-ibig	Y	56%	53%
Parental leaves	Y	16%	12%
Vacation leaves	Y	77%	38%
Sick leaves	Y	58%	52%
Medical benefits (aside from PhilHealth)	Y	58%	61%
Housing assistance (aside from Pag-ibig)	Ν	N/A	N/A
Retirement fund (aside from SSS)	Y	0%	0%
Further education support	Ν	N/A	N/A
Company stock options	Ν	N/A	N/A
Telecommuting	Y	85%	52%
Flexible-working Hours	Y	92%	97%
Rice Subsidy	Ν	N/A	N/A
Meal Allowance	Y	92%	93%

## **Diversity and Equal Opportunity**

Disclosure	Quantity	Units
% of female workers in the workforce	47	%
% of male workers in the workforce	53	%
Number of employees from indigenous communities and/or vulnerable	0	#
sector*		

\*Vulnerable sector includes, elderly, person with disabilities, vulnerable women, refugees, migrants, internally displaced persons, people living with HIV and other diseases, solo parents, and the poor or the base of the pyramid (BOP; Class D and E).

## **Medilines' Impact**

The government restrictions brought upon the COVID-19 pandemic has made the hiring process more difficult and complicated. The Company had to maneuver to a more digitized process in order limit

face to face contact. This meant that the Company should adapt its operations to a hybrid set-up where employees would have working days done at home instead of reporting to the office. Another challenge was to find the right candidate who can remotely do their tasks without compromising efficiency, quality, and productivity.

The Pandemic also made abrupt shift in work patters and altered the way certain processes and transactions are carried out. The Company needed to adapt to these changes and would have to be creative in identifying how tasks could be adapted for remote work. Communication became a critical factor in defining expected work outputs, instructions, and it has been a way to ensure that the Company's operations would not be hindered.

## **Management Approach to Impacts**

From the Company's roots, Medilines has always fostered a workplace culture where the skills, talents, and hard work of employees are valued. In addition, the Company promotes inclusion in the workplace and practices nondiscrimination may these be in religion, political affiliation, gender, and the like.

The Company also employs competitive compensation packages and retirement benefits, with the goal of increasing employee engagement and retention. The Company also offers medical benefits, bonuses, and opportunity to travel abroad or out of town.

## **Opportunities**

The Company is slowly growing and expanding its product offerings. As a result, the Company continues to look for ways to get capable talents that would drive the Company's growth.

## **Employee Training and Development**

Opportunities	Quantity	Units
Total training hours	592	Hours
a) Female employees	226	Hours
b) Male employees	365	Hours
Average Training hours	12.6	Hours
a) Female employees	12.6	Hours
b) Male employees	12.6	Hours

## Labor-Management Relations

Disclosure	Quantity	Units
% of employees covered with Collective Bargaining	0	%
Agreements		
Number of consultations conducted with	N/A	#
employees concerning employee-related policies		

## Workplace Conditions, Labor Standards, and Human Rights

## Occupational Health and Safety

Disclosure	Quantity	Units
Safe Man-hours	2,416	Man-hours
No. of work-related injuries	3	#
No. of work-related fatalities	0	#
No. of work-related ill-health	0	#
No. of safety drills	4	#

## Labor Laws and Human Rights

Disclosure	Quantity	Units
No. of legal actions or employee grievances involving forced or child labor	0	#

Do you have policies that explicitly disallows violations of labor laws and human rights (e.g., harassment, bullying) in the workplace?

Торіс	Y/N	If Yes, Cite reference in the Company Policy
Forced labor	N	N/A
Child labor	N	N/A
Human Rights	Y	It is the commitment of Medilines to ensure a safe and healthy workplace for all employees, and to promote their development and welfare. It is likewise committed in nurturing their individual capabilities and in uplifting their lives. This is embedded in the Company's policy for Health, Safety and Welfare of Employees.

## Supply Chain Management

Торіс	Reference in the Company Policy
Forced Labor	Medilines requires suppliers to provide
Child Labor	information on its manpower that are verified
Human Rights	through background checks.
Bribery and Corruption	

## **Customer Management**

## **Customer Satisfaction**

Disclosure	Score	Did a third party conduct the customer satisfaction study? (Y/N)
Customer Satisfaction	N/A	No

The Company has yet to conduct customer satisfaction surveys to its customers. However, there as of the reporting date, there were no complaints or grievances coming from the customers of Medilines.

## Health and Safety

Disclosure	Quantity	Units
No. of substantiated complaints on product or service health and safety	0	#
No. of complaints addressed	N/A	#

## Marketing and Labelling

Disclosure	Quantity	Units
No. of substantiated complaints on marketing and labelling	0	#
No. of complaints addressed	N/A	#

## Customer privacy

Disclosure	Quantity	Units
No. of substantiated complaints on customer	0	#
privacy		
No. of complaints addressed	0	#

## Data Security

Disclosure	Quantity	Units
No. of data breaches, including leaks, thefts, and losses of data	0	#
Percentage of data breaches in which personally identified information (PII) was subject to data breach	0	%
No. of customers affected by data breaches	0	#

## Medilines' Impact

Medilines makes sure that all its integrated systems are up to date. The Company utilizes Microsoft Dynamics 365 Business Central for its sales, credit and collection, and inventory processes. These systems also make sure that the Company's operations are working efficiently, especially in inventory management.

## **Risks and Management Approach**

One of the challenges of Medilines is the delivery of its inventory. Due to the restrictions imposed during the COVID-19 pandemic surge, the Company developed its in-house delivery monitoring system to make sure that deliveries are efficiently operationalized and that there will be no late delivery to customers.

The system batches all deliveries to customers taking in to account their order size, location, and delivery date. In addition, the Company also employs its warehouse manpower to check and make sure that these deliveries are done in the most efficient manner and on time.

## UN SUSTAINABLE DEVELOPMENT GOALS

## Product or Service Contribution to UN SDGs

Key products and services and its contribution to sustainable development.

Key Products and Services	Societal Value/Contribution to UN SDGs	Potential Negative Impact of Contribution	Management Approach to Negative Impact
Cancer Therapy Diagnostic Imaging Dialysis	8 DECENTIVINGRAND RECONDUIC GROWTH RECONDUIC GROWTH RECONDUIC SHOWTH RECONDUIC S	Medilines' products are focused on diagnosing and treat some of the top causes of death in the Philippines. Due to the demand of the products, these may prove to be difficult to access for other people, especially in rural areas of the country.	Medilines has always been in the forefront of providing world-class healthcare to the Filipino people. We choose to provide these top-of-the-line healthcare equipment to Public Institutions, which comprises 88% of our customer portfolio. With this, we aid in providing most Filipinos with the healthcare that they need. Given that our customers are also mostly Public Institutions, these institutions will charge very little to none in providing these healthcare services.

#### SIGNATURES

VIRGILIO B. VILLAR Chairman

MARIA CA ELA D. OCHOA FO

MARIA PATRICIA DOLOR V. YAMBING

President and CEO

**ZULUETA** DANIEL Corporate Secretary

LUIS MELQUIADES P. GARCIA III Treasurer and Investor Relations Officer

SUBSCRIBED AND SWORN TO before me this

2 7 APR 2023

, the following persons exhibiting me their

Name	ID	Date of Issue	Place of Issue
Virgilio B. Villar			
Maria Patricia Dolor V. Yambing			
Maria Carmela D. Ochoa			
Daniel C. Zulueta			
Luis Melouiades P. Garcia III			

Doc. No. : Page No. : Book No. : Series of : NOTARY PUBLIC ROLL NO. 70942

ATTY: SHERLUCK JUN C. VILLEGAS Notary Public for Makati Sity Appt. No. M-274 unit: Dec. 81, 2024 Unit 3C LTA Building, 118 Perea St. Legaspi Village, Makati City Roll No. 70942 IBP No. 180225 / 11-22-2022 / Pasig City PTR No. 9553991 / 01-17-2023 / Makati City MCLE Compliance No. Vil-0020869/April 14, 2025 eFPS Home - eFiling and Payment System



Bureau of Internal Revenue Republic of the Philippines



#### REPUBLIC OF THE PHILIPPINES DEPARTMENT OF FINANCE BUREAU OF INTERNAL REVENUE

# FILING REFERENCE NO.

ΓIN	: 219-075-614-000
Name	: MEDILINES DISTRIBUTORS INCORPORATED
RDO	: 53A
Form Type	: 1702
Reference No.	: 462300053406224
Amount Payable Over Remittance)	: 31,260,120.00
Accounting Type	: C - Calendar
For Tax Period	: 12/31/2022
Date Filed	: 04/17/2023
Тах Туре	: IT

**Preceed to Payment** 

BIR Main | eFPS Login | User Menu | Help ]

	11			15	
RR8-B	2	8	APR	2023	UTH NCR
ANNA	MAR	IE B DE:	MONTE 006498	CILLO INIT	TIAL:

.

Payment Detail Inquiry



Republika ng Pilipinas Kagawaran ng Pananalapi Kawanihan ng Rentas Internas

## **eFPS** Payment Details

TIN: 219 - 075 - 614 - 000Name: MEDILINES DISTRIBUTORS INCORPORATEDTax Period: 12/31/2022Reference Number: 462300053406224Tax Type: IT - Annual Income Tax Return (REGULAR)

Payment Transa	ction N	umber	: 234070900				
Date			: 04/17/2023				
Cash Amount Paid			: 31,260,120.00				
Bank			: 002000 - BPI				
Origin	Bank Code	Amount	Number	Date	Status	Message	CBR BCS No.
Pending Online Confirmation	002000	31,260,120.00	-		Unknown	60 - Details of Payment were redirected to the corresponding Bank, Please verify with your Bank.	56818
Batch Confirmation	002000	31,260,120.00	ELY04172023704588367	04/17/2023	Authorized	0 - Successful	56818
Batch Acknowiedgment	002000	31,260,120.00	ELY04172023704588367	04/17/2023	Authorized	0 - Successful	56818

## Total Payments (Successful/Unsuccessful): 31,260,120.00 Total Payments (Successful): 31,260,120.00

Print

Close





Medilines Distributors, Incorporated 3rd Flr. Vistamall Hub, C.V. Starr Ave., Pamplona Dos, Las Piñas City, Philippines Tel No. (632) 8519-1373 Fax No. (632) 8519-2012

#### STATEMENT OF MANAGEMENT'S RESPONSIBILITY

#### FOR ANNUAL INCOME TAX RETURN

The management of **MEDILINES DISTRIBUTORS, INCORPORATED** (the Company) is responsible for all information and representations contained in the Annual Income Tax Return for the year ended **December 31, 2022.** Management is likewise responsible for all information and representations contained in the financial statements accompanying the (Annual Income Tax Return or Annual Information Return) covering the same reporting period. Furthermore, the Management is responsible for all information and representations contained in all the other tax returns filed for the reporting period, including, but not limited, to the value added tax and/or percentage tax returns, withholding tax returns, documentary stamp tax returns, and any and all other tax returns.

In this regard, the Management affirms that the attached audited financial statements for the year ended December 31, 2022, and the accompanying Annual Income Tax Return are in accordance with the books and records of **MEDILINES DISTRIBUTORS**, **INCORPORATED** are complete and correct in all material respects. Management likewise affirms that:

(a) the Annual Income Tax Return has been prepared in accordance with the provisions of the National Internal Revenue Code, as amended, and pertinent tax regulations and other issuances of the Department of Finance and the Bureau of Internal Revenue;

(b) any disparity of figures in the submitted reports arising from the preparation of financial statements pursuant to financial accounting standards and the preparation of the income tax return pursuant to tax accounting rules has been reported as reconciling items and maintained in the company's books and records in accordance with the requirements of Revenue Regulations No. 8-2007 and other relevant issuances;

(c) **MEDILINES DISTRIBUTORS, INCORPORATED** has filed all applicable day fetures reports and statements required to be filed under Philippines tax laws for the reporting period, and all taxes and other impositions shown thereon to be due and payable have been paid for the reporting period, except those contested in good faith.

MARIA PATRIC OR V. YAMBING

Signed this 27th day of April 2023.

2 8 APR 2023 C SOUTH à ANNA MARIE B. MONTECILLO CODE: 006498 INITIAL:

LUIS MÉLQUIÁDES GARCIA III Treasurer



Medilines Distributors, Inc. 3<sup>rd</sup> Floor, Vistamall Hub, C.V. Starr Avenue, Pamplona Dos Las Piñas City Tel No. (632) 634-9132 Fax No. (632) 634-3752

#### STATEMENT OF MANAGEMENT'S RESPONSIBILITY FOR FINANCIAL STATEMENTS

The management of **MEDILINES DISTRIBUTORS INCORPORATED** (the Company) is responsible for the preparation and fair presentation of the financial statements, including the schedules attached therein, for the years ended December 31, 2022, 2021, and 2020, in accordance with the prescribed financial reporting framework indicated therein, and for such internal control as management determines it necessary to enable the preparation of financial statements, whether due to fraud or error.

In preparing the financial statements, management is responsible for assessing the Company's ability to continue as a going concern, disclosing as applicable, matters related to going concern and using the going concern basis of accounting unless management either intends to liquidate the Company or to cease operations, or has no realistic alternative to do so.

The Board of Directors is responsible for overseeing the Company's financial reporting process.

The Board of Directors reviews and approves the financial statements, including the schedules attached therein, and submits the same to the stockholders.

Punongbayan & Araullo, the independent auditors appointed by the stockholders, has audited the financial statements of the Bank in accordance with the Philippine Standards on Auditing, and in their its report to the stockholders, has expressed their opinion on the fairness of presentation upon completion of such audit.

2.7 APR 2023

IRGILIO B. VILLAR Chairman of the Board

MARIA CARM LA D. OCHOA Chief H inancial Officer

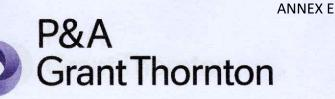
SUBSCRIBED AND SWORN to before me this

MARIA PATRICIA DOLOR V. YAMBING President and Chief Executive Officer

LUIS MELQUIADES P. GARCIA III Treasurer and Investor Relations Officer

, the following persons exhibiting me their

Name	ID		Date of Issue	Place of Issue
Virgilio B. Villar				
Maria Patricia Dolor V. Yambing				
Maria Carmela D. Ochoa				
Luis Melquiades P. Garcia III				
and the second s	BUREAU OF INTERNAL		A	
JUN STRANG	RECEIV	ED JAAM	/	/
Doc. No. : 184 SUCK JUN		2023 IN	IN	_/
Page No. + VS	2 8 APR		10	X
Book No. : II	N-O 2	ATTY	RLUCK JUN C	VILLEGAS
Series of 2023 NOTARY	PUBLICRCGC2DE: 006498	a metalogical L/L	ry Public for Mak	ati ofty
ROLL NO.		Appl No	. M-274 until Dec LTA Building, 118	Perea St
13	10042 182	Unit SC	aspi Village, Maki	ati City
1. Fi	153		Roll No. 7094	2
11 million		IBP No. 18	0225/11-22-20	22 / Pasig City
MARCITY, I	PHIL	DTP Nr	3991/01-17-20	23 / Makati City
	864.	MCLE Compli	ance No. VII-0020	869/April 14, 2025



# FOR SEC FILING

Financial Statements and Independent Auditors' Report

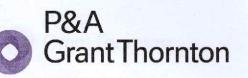
# **Medilines Distributors Incorporated**

# December 31, 2022, 2021 and 2020

Seals for Opinion

F	REL	EIV		7ª
m l	0.0	APR	2023	ž
88	28	AFR	2020	
œ	MARIE			10

Kep Andt Malers





#### Punongbayan & Araullo

20th Floor, Tower 1 The Enterprise Center 6766 Ayala Avenue 1200 Makati City Philippines

T +63 2 8988 2288

The Board of Directors Medilines Distributors Incorporated 3<sup>rd</sup> floor, Vistamall Hub, C.V. Starr Avenue Pamplona Dos, Las Piñas City

#### **Report on the Audit of the Financial Statements**

Report of Independent Auditors



#### Opinion

We have audited the financial statements of Medilines Distributors Incorporated (the Company), which comprise the statements of financial position as at December 31, 2022 and 2021, and the statements of comprehensive income, statements of changes in equity and statements of cash flows for each of the three years in the period ended December 31, 2022, and notes to the financial statements, including a summary of significant accounting policies.


In our opinion, the accompanying financial statements present fairly, in all material respects, the financial position of the Company as at December 31, 2022 and 2021, and its financial performance and its cash flows for each of the three years in the period ended December 31, 2022 in accordance with Philippine Financial Reporting Standards (PFRS).

#### **Basis for Opinion**

We conducted our audits in accordance with Philippine Standards on Auditing (PSA). Our responsibilities under those standards are further described in the *Auditors' Responsibilities* for the Audit of the Financial Statements section of our report. We are independent of the Company in accordance with the Code of Ethics for Professional Accountants in the Philippines (Code of Ethics) together with the ethical requirements that are relevant to our audits of the financial statements in the Philippines, and we have fulfilled our other ethical responsibilities in accordance with these requirements and the Code of Ethics. We believe that the audit evidence we have obtained is sufficient and appropriate to provide a basis for our opinion.

#### **Key Audit Matters**

Key audit matters are those matters that, in our professional judgment, were of most significance in our audit of the financial statements of the current period. These matters were addressed in the context of our audit of the financial statements as a whole, and in forming our opinion thereon, and we do not provide a separate opinion on these matters.



# Revenue Recognition for Sale of Medical Equipment and Installation of Medical Facilities and Medical Equipment

#### Description of the Matter

The Company recognizes revenue only when (or as) the performance obligation to transfer control of the promised goods or services is satisfied. The transfer of control can occur over time or at a point in time. For the year ended December 31, 2022, the Company's revenue from the sale of medical equipment amounted to P876.9 million and revenues from the installation of medical facilities and medical equipment amounted to P1,087.9 million. Moreover, these revenues include revenue from several government agencies amounting to P1,824.7 million. Since the revenues are significant and susceptible to fraud or error that could cause material misstatements to the financial statements and are significantly arising from transactions with government agencies, we consider this as a key audit matter.

In addition, recognition of revenues from the installation of medical facilities and medical equipment, which is recognized over time, requires significant judgments and estimates, which include determining when a contract will qualify for revenue recognition, and measuring the percentage of completion of projects which defines the amount of revenue to be recognized. These areas were significant to our audit as an error in application of judgments and estimates could cause a material misstatement in the financial statements.

The Company's disclosures about its revenue recognition policy and disaggregation of D revenues are disclosed in Notes 2 and 14, respectively.

How the Matter was Addressed in the Audit

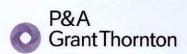


i) Sale of Medical Equipment

Our audit procedures to address the risk of material misstatement relating to revenue recognition on sale of medical equipment, which was considered to be a significant risk, included the following:

- updating our understanding of the Company's revenue recognition policy and procedures by reviewing revenue arrangements and revenue transaction processes;
- performing walkthrough and testing the operating effectiveness of internal controls related to the Company's sales and receipts processes, which include inquiry and observation, and examination of supporting documents, on a sampling basis, of revenue transactions during the year;
- evaluating appropriateness of the Company's revenue recognition policy and application in accordance with PFRS 15, Revenue from Contracts with Customers;
- testing sales invoices, delivery receipts, and other related supporting documents, on a sample basis, of revenue transactions throughout the current period to determine whether transactions occurred;
- performing sales cut-off testing, including, among others, examining sales and delivery transactions near period end, and analyzing and reviewing sales returns, credit memos and other adjustments subsequent to period end to determine whether revenues are appropriately recognized in the proper period;

- 2 -



confirming receivables, on a sample basis, using positive confirmations, performing
alternative procedures for non-responding customers, reporting unresolved differences to
appropriate client personnel and projecting errors to the population, to ascertain the testing
precision achieved, which further validates the accuracy of revenue recognized by the
Company; and,

- 3 -


 performing detailed analysis of revenue segments and related key ratios such as, but not limited to, current year's components of revenues (e.g., by customer and by location) as a percentage of total revenues and analysis of current and prior year's monthly revenue trends.

## ii) Installation of Medical Facilities and Medical Equipment

Our audit procedures to address the risk of material misstatement relating to revenue recognition on installation of medical facilities and medical equipment, which was considered to be a significant risk, included the following:

- updating our understanding of the revenue recognition policy and procedures regarding revenues from installation of medical facilities and medical equipment, together with the significant business processes of the Company related to these policies;
- determining whether the parties to the contract have approved the contract in writing and that the significant terms and conditions of the transaction were appropriately identified in the contract to evaluate the appropriateness of the Company's revenue recognition policy and application in accordance with PFRS 15;
- reviewing the reasonableness of the stage of completion of all projects by analyzing the cost incurred to date as a proportion of the total estimated and budgeted costs to confirm that sales recognized properly reflects the percentage of completion;
- recomputing the revenues recognized for the year based on the percentage of completion
  calculated using costs incurred as of date over total estimated contract cost and tracing the
  revenues and costs recognized to the accounting records to ascertain that the amounts
  recorded agree with the supporting schedules;
- performing physical inspection of selected projects under development to assess if the completion based on costs is consistent with the physical completion of the project; and,
- ascertaining the qualification of projects engineers who prepared the budgets and reviewed the actual performance of completed projects with reference of their budgeted costs.

#### Other Information



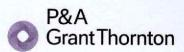
NCR

OUTH

Management is responsible for the other information. The other information comprises the origination included in the Company's Securities and Exchange Commission (SEC)6498 INITIAL: Form 20-IS (Definitive Information Statement) and SEC Form 17-A, and Annual Report for the year ended December 31, 2022, but does not include the financial statements and our auditors' report thereon. The SEC Form 20-IS (Definitive Information Statement 20-IS (Definitive Information Statement), SEC Form 17-A and Annual Report for the year ended December 31, 2022, but does not include the financial statement, SEC Form 17-A and Annual Report for the year ended December 31, 2022 are expected to be made available to us after the date of this auditors' report.

Our opinion on the financial statements does not cover the other information and we will not express any form of assurance conclusion thereon.

In connection with our audits of the financial statements, our responsibility is to read the other information identified above when it becomes available and, in doing so, consider whether the other information is materially inconsistent with the financial statements or our knowledge obtained in the audits, or otherwise appears to be materially misstated.



#### Responsibilities of Management and Those Charged with Governance for the **Financial Statements**

- 4 -

Management is responsible for the preparation and fair presentation of the financial statements in accordance with PFRS, and for such internal control as management determines is necessary to enable the preparation of financial statements that are free from material misstatement, whether due to fraud or error.

In preparing the financial statements, management is responsible for assessing the Company's ability to continue as a going concern, disclosing, as applicable, matters related to going concern and using the going concern basis of accounting unless management either intends to liquidate the Company or to cease operations, or has no realistic alternative but to do so.

Those charged with governance are responsible for overseeing the Company's financial reporting process.

## Auditors' Responsibilities for the Audit of the Financial Statements

Our objectives are to obtain reasonable assurance about whether the financial statements as a whole are free from material misstatement, whether due to fraud or error, and to issue an auditors' report that includes our opinion. Reasonable assurance is a high level of assurance, but is not a guarantee that an audit conducted in accordance with PSA will always detect a material misstatement when it exists. Misstatements can arise from fraud or error and are considered material if, individually or in the aggregate, they could reasonably be expected to influence the economic decisions of users taken on the basis of these financial statements.

As part of an audit in accordance with PSA, we exercise professional judgment and maintain professional skepticism throughout the audit. We also:

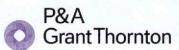
. Identify and assess the risks of material misstatement of the financial statements, whether due to fraud or error, design and perform audit procedures responsive to those risks, and obtain audit evidence that is sufficient and appropriate to provide a basis for our opinion. The risk of not detecting a material misstatement resulting from fraud is higher than for one resulting from error, as fraud may involve collusion, forgery, intentional omissions VED misrepresentations, or the override of internal control. 3

NCR

SOUTH

INITIAL:

- Obtain an understanding of internal control relevant to the audit in order to design audit . procedures that are appropriate in the circumstances, but not for the purpose of expressing an opinion on the effectiveness of the Company's internal control. RCO CODE: 006498
- Evaluate the appropriateness of accounting policies used and the reasonableness of accounting estimates and related disclosures made by management.
- Conclude on the appropriateness of management's use of the going concern basis of . accounting and, based on the audit evidence obtained, whether a material uncertainty exists related to events or conditions that may cast significant doubt on the Company's ability to continue as a going concern. If we conclude that a material uncertainty exists, we are required to draw attention in our auditors' report to the related disclosures in the financial statements or, if such disclosures are inadequate, to modify our opinion. Our conclusions are based on the audit evidence obtained up to the date of our auditors' report. However, future events or conditions may cause the Company to cease to continue as a going concern.



• Evaluate the overall presentation, structure and content of the financial statements, including the disclosures, and whether the financial statements represent the underlying transactions and events in a manner that achieves fair presentation.

- 5 -

We communicate with those charged with governance regarding, among other matters, the planned scope and timing of the audit and significant audit findings, including any significant deficiencies in internal control that we identify during our audit.

We also provide those charged with governance with a statement that we have complied with relevant ethical requirements regarding independence, and communicate with them all relationships and other matters that may reasonably be thought to bear on our independence, and where applicable, related safeguards.

From the matters communicated with those charged with governance, we determine those matters that were of most significance in the audit of the financial statements of the current period and are therefore the key audit matters. We describe these matters in our auditors' report unless law or regulation precludes public disclosure about the matter or when, extremely rare circumstances, we determine that a matter should not be communicated in our report because the adverse consequences of doing so would reasonably be expected to outweigh the public interest benefits of such communication.

## **Report on Other Legal and Regulatory Requirements**

Our audits were conducted for the purpose of forming an opinion on the basic financial statements taken as a whole. The supplementary information for the year ended December 31, 2022 required by the Bureau of Internal Revenue as disclosed in Note 27 to the financial statements is presented for purposes of additional analysis and is not a required part of the basic financial statements prepared in accordance with PFRS. Such supplementary information is the responsibility of management. The supplementary information has been subjected to the auditing procedures applied in the audit of the basic financial statements and, in our opinion, is fairly stated in all material respects in relation to the basic financial statements taken as a whole.

The engagement partner on the audits resulting in this independent auditors' report is James Joseph Benjamin J. Araullo.

## PUNONGBAYAN & ARAULLO

BUREAU OF INTERNAL PEVENUE REC 194 EIVED ŝ SOUTH NCR RP.8. APR 2023 28 ANNA MARIE B. MONTECILI.O RCO CODE: 006498 INITIAL:

By: James Joseph Benjamin J. Araullo Partner

> CPA Reg. No. 0111202 TIN 212-755-957 PTR No. 9566625, January 3, 2023, Makati City SEC Group A Accreditation Partner - No. 111202-SEC (until financial period 2026) Firm - No. 0002 (until Dec. 31, 2024) BIR AN 08-002511-039-2021 (until Nov. 9, 2024) Firm's BOA/PRC Cert. of Reg. No. 0002 (until Aug. 27, 2024)

#### MEDILINES DISTRIBUTORS INCORPORATED STATEMENTS OF FINANCIAL POSITION DECEMBER 31, 2022 AND 2021 (Amounts in Philippine Pesos)

	Notes	2022	2021
ASSETS			
CURRENT ASSETS			
Cash	5	P 102,717,511	P 930,811,224
Trade and other receivables - net	6	1,766,169,848	1,477,306,724
Contract assets	14	1,768,036,154	1,195,263,315
Inventories - net	7	76,924,962	120,421,869
Prepayments and other current assets	8	109,120,442	90,917,073
Total Current Assets		3,822,968,917	3,814,720,205
NON-CURRENT ASSETS			
Property, plant and equipment - net	9	183,253,784	155,442,563
Deferred tax assets - net	18	17,464,463	12,172,301
Guarantee deposits		2,366,122	2,366,122
Right-of-use asset - net	10	14 <u>440.86</u> • • • • • • • • • • • • • • • • • • •	1,171,430
Total Non-current Assets		203,084,369	171,152,416
TOTAL ASSETS		P (4;026;053;286NTER)	AI BEVENILE 502 985,872,621
		RECEI	VED ARAME
LIABILITIES AND EQUITY		2 8 AP	0000 171
CURRENT LIABILITIES			
Trade and other payables	11	P 1,702,808,598. MO	NTECILLO367,946,585

LIABILITIES AND EQUITY			28 A	PR ZUZ	3 INTHI
CURRENT LIABILITIES			021		201
Trade and other payables	11	Р	1,792,808,598. M	ONTECILL	)
Loans and other borrowings	12		F181,634,310 00	6498	INITIAL: 578,521,722
Lease liability	10		-	-	1,341,992
Contract liabilities	14		and the state of the second		21,073,994
Income tax payable			31,260,120		
Total Current Liabilities			1,915,702,820		1,968,884,293
NON-CURRENT LIABILITIES					
Loans and other borrowings	12				69,183,561
Retirement benefit obligation	17		3,918,206	17-24	7,027,099
Total Non-current Liabilities		1	3,918,206		76,210,660
Total Liabilities			1,919,621,026		2,045,094,953
EQUITY					
Capital stock	20		687,500,200		687,500,200
Treasury shares	20	(	813,240)		
Additional paid-in capital	20		1,084,071,109		1,084,071,109
Revaluation reserves	17	(	2,294,559)	(	2,235,260
Retained earnings	20		337,968,750		171,441,619
Total Equity			2,106,432,260		1,940,777,668
TOTAL LIABILITIES AND EQUITY		Р	4,026,053,286	Р	3,985,872,621

#### MEDILINES DISTRIBUTORS INCORPORATED STATEMENTS OF COMPREHENSIVE INCOME FOR THE YEARS ENDED DECEMBER 31, 2022, 2021 AND 2020 (Amounts in Philippine Pesos)

	Notes	7.5	2022	_	2021		2020
REVENUES	14, 19	Р	1,964,800,406	Р	1,585,028,417	Р	1,466,659,212
DIRECT COSTS	15		1,581,474,295		1,252,867,427		1,222,987,488
GROSS PROFIT			383,326,111		332,160,990		243,671,724
<b>OPERATING EXPENSES</b> General and administrative expenses Expected credit losses	15 6		123,602,114 1,199,886		107,773,710 18,350,560		81,386,226 368,225
			124,802,000		126,124,270		81,754,451
OPERATING PROFIT			258,524,111		206,036,720		161,917,273
OTHER INCOME (CHARGES) - Net	16	(	1,623,721)		3,838,944	(	14,683,947)
PROFIT BEFORE TAX			256,900,390		209,875,664		147,233,326
TAX EXPENSE	18		64,928,534	11	40,244,164	_	44,169,774
NET PROFIT			191,971,856		169,631,500		103,063,552
OTHER COMPREHENSIVE LOSS Item that will not be reclassified to profit or lo Remeasurement loss on post-employment		,					
defined benefit obligation Tax income	17 18	(	79,066) 19,767	(	2,112,049 ) 484,598	(	424,142 ) 127,243
тах исоте	18	·	59,299)		1,627,451)	,	296,899)
		· · · · ·		(	1,027,431	·	(0,099)
TOTAL COMPREHENSIVE INCOME		P	191,912,557	P	168,004,049	P	102,766,653
EARNINGS PER SHARE							
Basic and diluted	21	Р	0.07	P	EAU OF INTER Q. OPENE	me Pa	0.06
		E-statements		ANTA P		6 BUSC	3
					ECEIVEI	AXE (	
	See Note:	s to Fina	ncial Statements.	8-87X	8 APR 20	23	OUTH NCR
					RIE B. MONTECILL DDE: 006498		S

#### MEDILINES DISTRIBUTORS INCORPORATED STATEMENTS OF CHANGES IN EQUITY FOR THE YEARS ENDED DECEMBER 31, 2022, 2021 AND 2020 (Amounts in Philippine Pesos)

		Capital Stock (see Note 20)	1	Additional Paid in Capital (see Note 20)	and the second s	Treasury Shares (see Note 20)		Revaluation Reserves (see Note 17)		tained Earnings (see Note 20)		Total
Balance at January 1, 2022 Reacquisition of shares Cash dividends Total comprehensive income (loss) for the year	P	687,500,200 - - -	P	1,084,071,109 - - -	P (	- 813,240 )	(P (	2,235,260 ) - - 59,299 )	P (	171,441,619 - 25,444,725 ) 191,971,856	Р ( (	1,940,777,668 813,240 ) 25,444,725 ) 191,912,557
Balance at December 31, 2022	<u>P</u>	687,500,200	<u>P</u>	- 1,084,071,109	( <u>P</u>	813,240)	( <u>P</u>	2,294,559)	<u>P</u>	337,968,750	P	2,106,432,260
Balance at January 1, 2021 Issuance of shares Cash dividends Total comprehensive income (loss) for the year	P	400,000,000 287,500,200 - -	p	- 1,084,071,109 - -	P	Ē	(P	607,809) - - 1,627,451)	P (	256,810,119 - 255,000,000 ) 169,631,500	Р (	656,202,310 1,371,571,309 255,000,000 ) 168,004,049
Balance at December 31, 2021	<u>P</u>	687,500,200	<u>P</u>	1,084,071,109	<u>p</u>	-	( <u>P</u>	2,235,260)	<u>P</u>	171,441,619	<u>P</u>	1,940,777,668
Balance at January 1, 2020 Total comprehensive income (loss) for the year	P	400,000,000	Р		P 	<u>.</u>	(P (	310,910 ) 296,899 )	P	153,746,567 103,063,552	Р	553,435,657 102,766,653
Balance at December 31, 2020	Р	400,000,000	<u>P</u>	85381.08	P		( <u>P</u>	607,809)	Р	256,810,119	Р	656,202,310



See Notes to Financial Statements.

#### MEDILINES DISTRIBUTORS INCORPORATED STATEMENTS OF CASH FLOWS FOR THE YEARS ENDED DECEMBER 31, 2022, 2021 AND 2020 (Amounts in Philippine Pesos)

	Notes		2022		2021	-	2020
CASH FLOWS FROM OPERATING ACTIVITES							
Profit before tax		Р	256,900,390	Р	209,875,664	Р	147.233.326
Adjustments for:							
Unrealized foreign exchange losses (gains) - net			22,828,782	(	37,142)		3,457,047
Depreciation and amortization	9, 10		9,553,745	``	10,142,188		10,884,336
Interest expense	10, 12		9,209,726		47,402,126		31,051,679
Provision for expected credit losses	6		1,199,886		18,350,560		368,225
Interest income	5	(	245,858)	(	159,603)	(	224,737
Gain on sale of property and quipment	9	ì	240,290)	ì	28,894,879)		
Loss on lease modification	10				1,166,872		
Operating profit before working capital changes	19 19 19 19 19 19 19 19 19 19 19 19 19 1		299,206,381		257,845,786	-	192,769,876
Decrease (increase) in trade and other receivables		1	290,063,010 )		124,736,005		78,644,637
Increase in contract assets		ì	572,772,839)	(	233,675,744)	1	961,587,571
Decrease (increase) in inventories			43,496,907		111,790,071	ì	190,012,656
Increase in prepayments and other current assets		1	18,203,369)	1	63,167,761)	;	16,872,392
Increase in trade and other payables			311,613,588	1	200,084,466	1	373,881,015
Increase (decrease) in contract liabilities		1	21,073,994)		17,468,265	1	92,445,992
		2	3,187,959)		571,932	(	970,432
Increase (decrease) in post-employment defined benefit obligat	don					,-	
Cash generated from (used in) operations			250,984,295)	,	415,653,020	5	614,652,651
Income taxes paid		5	38,891,637)	;	79,815,614)	5	31,051,679
Interest paid		(	9,195,718)	(	47,224,754)	(	28,546,525
Interest received			196,686		134,022		224,737
Net Cash From (Used In) Operating Activities		(	298,874,964)	-	288,746,674	(	674,026,118
CASH FLOWS FROM INVESTING ACTIVITIES							
Acquisitions of property and equipment	9	(	36,468,240)	(	18,896,812)	(	127,489,314
Proceeds from sale of property and equipment	9		514,994		50,714,288		2,156,697
Payment of refundable deposits				(	349,300)		
Net Cash From (Used In) Investing Activities		(	35,953,246)		31,468,176	(	125,332,617)
CASH FLOWS FROM FINANCING ACTIVITIES							
Repayments of interest-bearing loans and borrowings	12, 13	(	943,863,531)	(	1,651,477,782)	(	375,359,229
Proceeds from interest-bearing loans and borrowings	12, 13		477,792,558		1,088,492,536		1,181,609,532
Cash dividends paid	13, 20	(	25,444,725)	(	255,000,000)	1	4,567,500
Payments of lease liability	10, 13	i	1,356,000)	ì	5,476,731)	i	2,189,691
Purchase of treasury shares	13, 20	ì	813,240)		-		-
Net proceeds from issuance of share capital	20	-	-		1,371,571,309		-
Net Cash From (Used In) Financing Activities		(	493,684,938)		548,109,332		799,493,112
Effect of Exchange Rate Changes on Cash			419,435		37,142	(	1,035,147)
NET INCREASE (DECREASE) IN CASH		(	828,093,713 )		868,361,324	(	900,770 )
CASH AT BEGINNING OF YEAR			930,811,224		62,449,900		63,350,670

Supplemental Information on Non-cash Financing and Investing Activities:

- se result 21 a Bock Antin Sec 20230). No similar 1) In 2021, the number of issued and outstanding shares of the Company increased by 1,599,600,000 shares transaction occurred in 2022 and 2020.
- 2) In 2021, the Company reclassified certain property and equipment to inventory amounting to P1,484,911 (see Note ) In Scientific Transaction occurred in 2022. RCO CODE: 006498 and 2020.

3) In 2021, the Company and its lessor agreed to modify the terms of the lease agreement. The modification includes the retroactive revision of the lease terms from April 16, 2022 to April 15, 2022. The modification also includes increase in monthly rental payments of P339,000 from P182,474. Total loss recognized as a result of the lease modification amounted to P1,166,872 and is presented as part of Other Income (Charges) - net in the 2021 statement of comprehensive income (see Note 16).

RECEIVED

m

196

INITIAL:

## MEDILINES DISTRIBUTORS INCORPORATED NOTES TO FINANCIAL STATEMENTS DECEMBER 31, 2022, 2021 AND 2020 (Amounts in Philippine Pesos)

#### 1. GENERAL INFORMATION

#### 1.1 Corporate Information

Medilines Distributors Incorporated (the Company) was incorporated in the Philippines and registered with the Securities and Exchange Commission (SEC) on July 12, 2002. The Company's primary purpose is to establish, conduct and maintain business of trading and/or distribution by purchasing, acquiring, importing, marketing, trading, distributing, selling, exporting or otherwise do business in all kinds of goods, products, merchandise, medicines, supplies, compounds, machinery, equipment, apparatus, appliances, instruments, or other lawful objects of radiological, scientific, therapeutic, cosmetic, general and miscellaneous purposes and engage in such activities as to accomplish the same including to act as representative or agent, upon consignment or indents orders in any other representative capacity or be under distributorship or other arrangement for natural and juridical persons and entities, whether domestic or foreign.

The Company's shares were listed in the Philippine Stock Exchange (PSE) on December 7, 2021 and were traded under the ticker MEDIC (see Note 20.1).

The registered office of the Company, which is also its principal place of business, is located at 3<sup>rd</sup> floor, Vistamall Hub, C.V. Starr Avenue, Pamplona Dos, Las Piñas City. The Company also has its warehouse facility, which is located at 54 E Rodriguez Jr. Ave., Backing F. Pike St., Bagong Ilog, Pasig City.

#### 1.2 Continuing Impact of COVID-19 Pandemic on Company's Business

In December 2019, a novel strain of coronavirus, COVID-19, was reported to have surfaced in China. The World health Organization has declared the outbreak as a public health emergency of international concern. The COVID-19 pandemic started to become widespread in the Philippines in early March 2020. This caused government to declare a state of public health emergency in the country followed by the implementation of enhanced quarantine and social distancing measures and restrictions within the Luzon area with other cities and provinces in the country. These measures taken by the government to contain the virus have affected the economic conditions and the wompany obusiness operations.

In 2022 and 2021, the following are the impact of the COVID 19 pand with to the Company's business:

- Price increase and shortage of stocks for COVID-19-related diagnostic equilibrient such as mobile x-rays, among others;
- Increase in shipment charges and fluctuations in delivery schedule depending on varying countries' protocols;

- Delays in collection resulting from delays in project implementation and project installations due to on-site work suspensions implemented by the Inter-agency Task Force for the Management of Emerging Infectious Diseases;
- Decline in marketing and other operational costs due to the adaptations of flexible working arrangements such as work-from-home option for office-based personnel;
- Disruption on the supply chain of materials, facilities and other products which in turn caused delays in imports through the effect of travel restrictions, quarantines, closure of factories and facilities; and,
- Increase in the volatility or cause disruption of global financial markets and affected the Company's capabilities of accessing funding resources on favorable or acceptable terms.

In response to these matters, the Company has taken the following actions:

- Continuous coordination with principal partners and suppliers in order to support the government's initiative to enhance the country's healthcare facilities.
- Negotiations and volume commitment with principals to secure stocks allocation.
- Payment collection as the primary focus of Company efforts, with sales only secondary.
- Cost-cutting measures to preserve cash, including priority payments of high interest debt, negotiation of payment terms with suppliers, consolidation of deliveries to reduce shipping charges, among others.
- Utilization of Sales Force Efficiency Software Program and other web-based medium to enhance internal communication and coordination, and to conduct virtual product training.

As a result of the measures in place to adapt to and address pandemic-related issues in 2022, the Company continued to see stable operations and increasingly positive results as the economy recovers. Overall net impact is an increase in net profit of 13% compared to that of 2021.

Management will continue to take actions to continually improve the operations as the need arises. Based on the foregoing improvements, management projects that the Company would continue to report positive results of operations and would remain liquid to meet current obligations as they fall due. Accordingly, management has not determined material uncertainty that may cast significant doubt on the Company's ability to continue as a going concern due to the effects of the pandemic.

## 1.3 Approval of Financial Statements

The financial statements of the Company as of and for the year ended December 31, 2022 (including the comparative financial statements as of December 31, 2021 and for the years ended December 31, 2021 and 2020) were authorized for issue by the Company's Board of Directors (BOD) on April 24, 2023.

## 2. SUMMARY OF SIGNIFICANT ACCOUNTING POLICIES

The significant accounting policies that have been used in the preparation of these financial statements are summarized below and in the succeeding pages. These policies have been consistently applied to all the years presented, unless otherwise stated.

## 2.1 Basis of Preparation of Financial Statements

#### (a) Statement of Compliance with Philippine Financial Reporting Standards

The financial statements of the Company have been prepared in accordance with Philippine Financial Reporting Standards (PFRS). PFRS are adopted by the Financial Reporting Standards Council (FRSC) from the pronouncements issued by the International Accounting Standards Board and approved by the Philippine Board of Accountancy.

The financial statements have been prepared using the measurement bases specified by PFRS for each type of asset, liability, income and expense. The measurement bases are more fully described in the accounting policies that follow.

## (b) Presentation of Financial Statements

The financial statements are presented in accordance with Philippine Accounting Standard (PAS) 1, *Presentation of Financial Statements*. The Company presents all items of income and expenses in a single statement of comprehensive income.

The Company presents a third statement of financial position as of the beginning of the preceding period when it applies an accounting policy retrospectively, or makes a retrospective restatement or reclassification of items that has a material effect on the information in the statement of financial position at the beginning of the preceding period. The related notes to the third statement of financial position are not required to be disclosed.

#### (c) Functional and Presentation Currency

These financial statements are presented in Philippine pesos, the Company's functional and presentation currency, and all values represent absolute amounts except when otherwise indicated.

Items included in the financial statements of the Company are measured using its functional currency. Functional currency is the currency of the primary economic environment in which the Company operates.

#### 2.2 Adoption of Amended PFRS

#### (a) Effective in 2022 that are Relevant to the Company

The Company adopted for the first time the following amendments and annual improvements to PFRS, which are mandatorily effective for annual periods beginning on or after January 1, 2022:

PAS 16 (Amendments) :	Property, Plant and Equipment – Proceeds Before Intended Use
PAS 37 (Amendments) :	Provisions, Contingent Liabilities and Contingent Assets – Onerous Contracts – Cost of Fulfilling a Contract
Annual Improvements to	
PFRS (2018-2020 Cycle)	
PFRS 9 (Amendments) :	Financial Instruments – Fees in the '10 percent' Test for Derecognition of Liabilities
PFRS 16 (Amendments):	Leases – Lease Incentives

Discussed below and in the succeeding page is the relevant information about these pronouncements.

- (i) PAS 16 (Amendments), Property, Plant and Equipment Proceeds Before Intended Use. The amendments prohibit deducting from the cost of an item of property, plant and equipment any proceeds from selling items produced while bringing that asset to the location and condition necessary for it to be capable of operating in the manner intended by management. Instead, an entity recognizes the proceeds from selling such items, and the cost of producing those items, in profit or loss. The application of these amendments had no significant impact on the Company's financial statements as there were no sales of such items produced by property, plant and equipment made before being available for use on or after the beginning of the earliest period presented.
- (ii) PAS 37 (Amendments), Provisions, Contingent Liabilities and Contingent Assets – Onerous Contracts – Cost of Fulfilling a Contract. The amendments specify that when assessing whether a contract is onerous or loss-making, an entity needs to include costs that relate directly to a contract to provide goods or services. Costs that relate directly to a contract include both incremental costs of fulfilling that contract (e.g., direct labor and materials) or an allocation of other costs that relate directly to fulfilling contracts e.g., the allocation of the depreciation charge for an item of property, plant and equipment used in fulfilling the contract). The amendments resulted in a revision in the Company's policy to include both incremental costs and an allocation of other costs when determining whether a contract was onerous. The amendments apply prospectively to contracts existing at the date when the amendments are first applied. Management assessed that there is no significant impact on the Company's financial statements as a result of the change since none of the existing contracts as of January 1, 2022 would be identified as onerous after applying the amendments.

- (iii) Annual Improvements to PFRS 2018-2020 Cycle. Among the improvements, the following amendments which do not have significant impact and which are effective from January 1, 2022, are relevant to the Company's financial statements:
  - PFRS 9 (Amendments), *Financial Instruments Fees in the '10 per cent' Test for Derecognition of Liabilities.* The amendments clarify the fees that an entity includes when assessing whether the terms of a new or modified financial liability are substantially different from the terms of the original financial liability. These fees include only those paid or received between the borrower and the lender, including fees paid or received by either the borrower or lender on the other's behalf.
  - Illustrative Examples Accompanying PFRS 16, *Leases Lease Incentives*. The amendments remove potential for confusion regarding lease incentives by deleting from Illustrative Example 13 the reimbursement relating to leasehold improvements as it had not been explained clearly enough as to whether the reimbursement would meet the definition of a lease incentive in accordance with PFRS 16.
- (b) Effective in 2022 that is not Relevant to the Company

Among the amendments and annual improvements to PFRS which are mandatorily effective for annual periods beginning on or after January 1, 2022, the following are not relevant to the Company's financial statements:

- (i) PFRS 3 (Amendments), Business Combinations Reference to the Conceptual Framework
- (ii) Annual Improvements to PFRS 2018-2020 Cycle:
  - PFRS 1, First-time Adoption of Philippine Financial Reporting Standards Subsidiary as a First-time Adopter
  - PAS 41, Agriculture Taxation in Fair Value Measurements
- (c) Effective Subsequent to 2022 but not Adopted Early

There are amendments to existing standards effective for annual periods subsequent to 2022, which are adopted by the FRSC. Management will adopt the following relevant pronouncements in accordance with their transitional provisions; and none of these are expected to have significant impact on the Company's financial statements:

- (i) PAS 1 (Amendments), *Presentation of Financial Statements Classification of Liabilities as Current or Non-current* (effective from January 1, 2023)
- (ii) PAS 1 and PFRS Practice Statement 2 (Amendments), *Presentation of Financial Statements Disclosure of Accounting Policies* (effective from January 1, 2023)
- (iii) PAS 8 (Amendments), Accounting Estimates Definition of Accounting Estimates (effective from January 1, 2023)

(iv) PAS 12 (Amendments), *Income Taxes – Deferred Tax Related to Assets and Liabilities Arising from a Single Transaction* (effective from January 1, 2023)

## 2.3 Current versus Non-current Classification

The Company presents assets and liabilities in the statement of financial position based on current or non-current classification. An asset is current when it is:

- expected to be realized or intended to be sold or consumed in normal operating cycle;
- held primarily for the purpose of trading;
- expected to be realized within twelve months after the reporting period; or,
- cash or cash equivalent unless restricted from being exchanged or used to settle a liability for at least twelve months after the reporting period.

All other assets are classified as non-current.

A liability is current when:

- it is expected to be settled in normal operating cycle;
- it is held primarily for the purpose of trading;
- it is due to be settled within twelve months after the reporting period; or,
- there is no unconditional right to defer the settlement of the liability for at least twelve months after the reporting period.

The Company classifies all other liabilities as non-current.

Deferred tax assets and liabilities are classified as non-current assets and liabilities.

## 2.4 Financial Instruments

Financial assets and financial liabilities are recognized when the Company becomes a party to the contractual terms of the financial instrument.

(a) Financial Assets

For purposes of classifying financial assets, an instrument is considered as an equity instrument if it is non-derivative and meets the definition of equity for the issuer in accordance with the criteria of PAS 32, *Financial Instruments – Presentation*. All other non-derivative financial instruments are treated as debt instruments.

(i) Classification, Measurement and Reclassification of Financial Assets

The classification and measurement of financial assets are measured at amortized cost if both of the following conditions are met:

• the asset is held within the Company's business model whose objective is to hold financial assets in order to collect contractual cash flows ("hold to collect"); and,

• the contractual terms of the instrument give rise, on specified dates, to cash flows that are solely payments of principal and interest (SPPI) on the principal amount outstanding.

Except for trade receivables that do not contain a significant financing component and are measured at the transaction price in accordance with PFRS 15, *Revenue from Contracts with Customers*, all financial assets meeting these criteria are measured initially at fair value plus transaction costs. These are subsequently measured at amortized cost using the effective interest method, less any allowance for expected credit losses (ECL).

The Company's financial assets measured at amortized cost are presented in the statement of financial position as Cash, Trade and Other Receivables (excluding advances to suppliers and advances to employees), and Guarantee Deposits, Rental and Other Deposits, and Bid and Construction Bonds (presented as part of Prepayments and Other Current account in the statement of financial position).

For purposes of cash flows reporting and presentation, cash generally include cash on hand, demand deposits and savings deposits which are subject to insignificant risk of changes in value.

Interest income earned is recognized as part of Other Income (Charges) account in the statement of comprehensive income.

#### (ii) Impairment of Financial Assets

At the end of the reporting period, the Company assesses its ECL on a forward-looking basis associated with its financial assets carried at amortized cost. The measurement of ECL involves consideration of a broader range of information in assessing credit risk and measuring expected credit losses, including past events, current conditions, reasonable and supportable forecasts that affect collectability of the future cash flows of the financial assets.

For trade and other receivables, the Company recognizes lifetime ECL when there has been a significant increase in credit risk on a financial asset since initial recognition. Lifetime ECL represents the expected credit loss that will result from all possible default events over the expected life of a financial asset, irrespective of the timing of the default. However, if the credit risk on a financial asset has not increased significantly since initial recognition, the Company measures and provides for credit losses that are expected to result from default events that are possible within 12 months after the end of the reporting period.

The Company determines whether there has been a significant increase in credit risk for financial asset since initial recognition by comparing the risk of default occurring over the expected life of the financial asset between the reporting date and the date of the initial recognition. In making this assessment, the Company considers both quantitative and qualitative information that may indicate an actual or expected deterioration of the credit quality of the financial assets. The key elements used in the calculation of ECL are as follows:

- *Probability of default (PD)* It is an estimate of likelihood of a counterparty defaulting at its financial obligation over a given time horizon, either over the next 12 months or the remaining lifetime of the obligation.
- Loss given default (LGD) It is an estimate of loss arising in case where a default occurs at a given time. It is based on the difference between the contractual cash flows of a financial instrument due from a counterparty and those that the Company would expect to receive, including the realization of any collateral or effect of any credit enhancement.
- *Exposure at default (EAD)* It represents the gross carrying amount of the financial instruments in the event of default which pertains to its amortized cost.

The Company recognizes an impairment loss in profit or loss for all financial instruments subjected to impairment assessment with a corresponding adjustment to their carrying amount through a loss allowance account.

(iii) Derecognition of Financial Assets

The financial assets (or where applicable, a part of a financial asset or part of a group of financial assets) are derecognized when the contractual rights to receive cash flows from the financial instruments expire, or when the financial assets and all substantial risks and rewards of ownership have been transferred to another party. If the Company neither transfers nor retains substantially all the risks and rewards of ownership and continues to control the transferred asset, the Company recognizes its retained interest in the asset and an associated liability for amounts it may have to pay. If the Company retains substantially all the risks and rewards of ownership of a transferred financial asset, the Company continues to recognize the financial asset and also recognizes a collateralized borrowing for the proceeds received.

#### (b) Financial Liabilities

Financial liabilities, which include loans and other borrowings, lease liability and trade and other payables (excluding tax-related payables) are recognized when the Company becomes a party to the contractual terms of the instrument.

All interest-related charges incurred on financial liability are recognized as an expense in profit or loss under Finance Costs in the statement of comprehensive income.

Loans and other borrowings are raised for support of short-term and long-term funding of operations. These are recognized initially at their fair values and subsequently measured at amortized cost, using effective interest method for maturities beyond one year, less settlement payments. Finance charges, including premiums payable on settlement or redemption and direct issue costs, are charged to profit or loss on an accrual basis using the effective interest method and are added to the carrying amount of the instrument to the extent that these are not settled in the period in which they arise.

Trade and other payables (excluding tax-related payables) are recognized initially at their fair values and subsequently measured at amortized cost, using effective interest method for maturities beyond one year, less settlement payments.

Dividend distributions to shareholders are recognized as financial liabilities upon declaration by the Company.

Financial liabilities are derecognized from the statement of financial position only when the obligations are extinguished either through discharge, cancellation or expiration. Financial liabilities are also derecognized when its terms are modified and the cash flows of the modified liability are substantially different, in which case a new financial liability based on the modified terms is recognized at fair value. The difference between the carrying amount of the financial liability derecognized and the consideration paid or payable is recognized in profit or loss.

## (c) Offsetting Financial Instruments

Financial assets and financial liabilities are offset and the resulting net amount, considered as a single financial asset or financial liability, is reported in the statement of financial position when the Company currently has legally enforceable right to set-off the recognized amounts and there is an intention to settle on a net basis, or realize the asset and settle the liability simultaneously. The right of set-off must be available at the end of the reporting period, that is, it is not contingent on future events. It must also be enforceable in the normal course of business, in the event of default, and in the event of insolvency or bankruptcy; and must be legally enforceable for both entity and all counterparties to the financial instruments.

## 2.5 Inventories

Inventories are valued at the lower of cost and net realizable value (NRV). Cost is determined using the first-in, first-out method. The cost of inventories includes all costs directly attributable to acquisitions, such as the purchase price, import duties and other taxes that are not subsequently recoverable from taxing authorities.

NRV is the estimated selling price in the ordinary course of business, less the estimated costs of completion and the estimated costs necessary to make the sale. Allowance is made for, where necessary, obsolete, slow-moving and defective inventories.

## 2.6 Prepayments and Other Assets

Prepayments and other current assets pertain to other resources controlled by the Company as a result of past events. They are initially recognized at cost in the financial statements when it is probable that the future economic benefits will flow to the Company and the asset has a cost or value that can be measured reliably. These are subsequently changed to profit or loss as utilized or reclassified to another asset account, if capitalizable.

An asset's carrying amount is written down immediately to its recoverable amount if the asset's carrying amount is greater than its estimated recoverable amount (see Note 2.12).

## 2.7 Property, Plant and Equipment

The Company's property and equipment, except land, are stated at cost less accumulated depreciation and any accumulated impairment losses. Land is measured at cost less any accumulated impairment losses.

The cost of an asset comprises its purchase price and directly attributable costs of bringing the asset to working condition for its intended use. Expenditures for additions, major improvements and renewals are capitalized only when it is probable that future economic benefits associated to the item will flow to the Company and the cost of the item can be measured reliably. The carrying amount of the replaced part is derecognized. All other expenditures for repairs and maintenance are charged to expense as incurred.

Depreciation is computed using the straight-line method over the following estimated useful lives:

Office condominium unit	25 years
Transportation equipment	5 years
Warehouse equipment	1-5 years
Demo units	1-5 years
Furniture and fixtures	1-3 years
Computer equipment	1-3 years
Building – warehouse	25 years

Leasehold improvements are amortized over the terms of the related leases or the useful lives of the improvements of two years, whichever is shorter.

Construction-in-progress represents a warehouse under construction and is stated at cost. This includes the costs of construction and other direct costs. The account is not depreciated until such a time that the assets are completed and available for use.

An asset's carrying amount is written down immediately to its recoverable amount if the asset's carrying amount is greater than its estimated recoverable amount (see Note 2.12).

The residual values, estimated useful lives and method of depreciation of property and equipment are reviewed, and adjusted if appropriate, at the end of each reporting period.

An item of property and equipment, including the related accumulated depreciation and impairment losses, is derecognized upon disposal or when no future economic benefits are expected to arise from the continued use of the asset. Any gain or loss arising from derecognition of the asset (calculated as the difference between the net disposal proceeds and the carrying amount of the item) is included in profit or loss in the year the item is derecognized.

## 2.8 Provisions and Contingencies

Provisions are recognized when present obligations will probably lead to an outflow of economic resources and they can be estimated reliably even if the timing or amount of the outflow may still be uncertain. A present obligation arises from the presence of a legal or constructive obligation that has resulted from past events.

Provisions are measured at the estimated expenditure required to settle the present obligation, based on the most reliable evidence available at the end of the reporting period, including the risks and uncertainties associated with the present obligation. Where there are a number of similar obligations, the likelihood that an outflow will be required in settlement is determined by considering the class of obligations as a whole. When time value of money is material, long-term provisions are discounted to their present values using a pretax rate that reflects market assessments and the risks specific to the obligation. The increase in the provision due to the passage of time is recognized as an interest expense. Provisions are reviewed at the end of each reporting period and adjusted to reflect the current best estimate.

In those cases where the possible outflow of economic resources as a result of present obligations is considered improbable or remote, or the amount to be provided for cannot be measured reliably, no liability is recognized in the financial statements. Similarly, possible inflows of economic benefits to the Company that do not yet meet the recognition criteria of an asset are considered contingent assets; hence, are not recognized in the financial statements. On the other hand, any reimbursement that the Company can be virtually certain to collect from a third party with respect to the obligation is recognized as a separate asset not exceeding the amount of the related provision.

## 2.9 Revenue and Expense Recognition

Revenue arises mainly from the sale, and installation of medical equipment.

To determine whether to recognize revenue, the Company follows a five-step process:

- (1) identifying the contract with a customer;
- (2) identifying the performance obligation;
- (3) determining the transaction price;
- (4) allocating the transaction price to the performance obligations; and,
- (5) recognizing revenue when/as performance obligations are satisfied.

The Company determines whether a contract with customer exists by evaluating whether the following gating criteria are present:

- *(i)* the parties to the contract have approved the contract either in writing, orally or in accordance with other customary business practices;
- (*ii*) each party's rights regarding the goods or services to be transferred or performed can be identified;
- *(iii)* the payment terms for the goods or services to be transferred or performed can be identified;
- *(iv)* the contract has commercial substance (i.e., the risk, timing or amount of the future cash flows is expected to change as a result of the contract); and,
- (v) collection of the consideration in exchange of the goods and services is probable.

Revenue is recognized only when (or as) the Company satisfies a performance obligation by transferring control of the promised goods or services to a customer. The transfer of control can occur over time or at a point in time.

A performance obligation is satisfied at a point in time unless it meets one of the following criteria, in which case it is satisfied over time:

*(i)* the customer simultaneously receives and consumes the benefits provided by the Company's performance as the Company performs;

- *(ii)* the Company's performance creates or enhances an asset that the customer controls as the asset is created or enhanced; and,
- (*iii*) the Company's performance does not create an asset with an alternative use to the Company and the entity has an enforceable right to payment for performance completed to date.

The transaction price allocated to performance obligations satisfied at a point in time is recognized as revenue when control of the goods or services transfers to the customer.

If the performance obligation is satisfied over time, the transaction price allocated to that performance obligation is recognized as revenue as the performance obligation is satisfied.

The Company also assesses its revenue agreements against the specific criteria enumerated below in order to determine if it is acting as principal or agent. Both the legal form and the substance of the agreement are considered to determine each party's respective roles in the agreement. Revenue is recorded at gross when acting as a principal while only net revenues are considered if only an agency service exists. In addition, the following specific recognition criteria must also be met before revenue is recognized:

- (a) Sale of medical equipment Revenue is recognized when or as the Company transfers control of the assets at a point in time to the customer. Invoices for goods transferred are due upon receipt by the customer.
- *(b) Installation of medical facilities and medical equipment* Revenue from installation of medical facilities and medical equipment is recognized over time and is based on a percentage-of-completion method.
- (c) Distribution income Revenue from warehousing and logistics services is recognized over time and is equivalent to a percentage of the counterparty's net sales.

The Company presents a contract asset when it performs by transferring control of medical equipment or performing installation services to a customer before the customer pays consideration or before payment is due. A contract asset is the Company's right to consideration in exchange for goods or services that the Company has transferred to a customer. Contract assets are subjected to impairment in the same manner as how the Company assesses impairment of its financial assets.

The Company presents a contract liability when a customer pays the consideration, or a Company has the right to an amount of consideration that is unconditional (i.e., a receivable), before the Company transfers integrated circuits or performs installation service to the customer. A contract liability is the Company's obligation to transfer goods or services to a customer for which the Company has received consideration (or an amount of consideration is due) from the customer.

In obtaining customer contracts, the Company incurs incremental costs. As the expected amortization period of these costs, if capitalized, would be less than one year, the Company uses the practical expedient in PFRS 15 and expenses such costs as incurred. The Company also incurs costs in fulfilling contracts with customers. However, as those costs are within the scope of other financial reporting standards, the Company accounts for those costs in accordance with accounting policies related to those financial reporting standards.

Cost and expenses are recognized in profit or loss upon utilization of goods or services or at the date they are incurred. All finance costs are reported in profit or loss on an accrual basis, except capitalized borrowing costs which are included as part of the cost of the related qualifying asset.

## 2.10 Leases

(a) Company as a Lessee

For any new contracts entered into, the Company considers whether a contract is, or contains, a lease. A lease is defined as a contract, or part of a contract, that conveys the right to use an asset (the underlying asset) for a period of time in exchange for consideration.

To apply this definition, the Company assesses whether the contract meets three key evaluations which are whether:

- the contract contains an identified asset, which is either explicitly identified in the contract or implicitly specified by being identified at the time the asset is made available to the Company;
- the Company has the right to obtain substantially all of the economic benefits from use of the identified asset throughout the period of use, considering its rights within the defined scope of the contract; and,
- the Company has the right to direct the use of the identified asset throughout the period of use. The Company assess whether it has the right to direct 'how and for what purpose' the asset is used throughout the period of use.

At lease commencement date, the Company recognizes a right-of-use asset and a lease liability in the statement of financial position. The right-of-use asset is measured at cost, which is made up of the initial measurement of the lease liability, any initial direct costs incurred by the Company, an estimate of any costs to dismantle and remove the asset at the end of the lease, and any lease payments made in advance of the lease commencement date (net of any incentives received).

Subsequently, the Company depreciates the right-of-use asset on a straight-line basis from the lease commencement date to the earlier of the end of the useful life of the right-of-use asset or the end of the lease term. The Company also assesses the right-of-use asset for impairment when such indicators exist (see Note 2.12).

On the other hand, the Company measures the lease liability at the present value of the lease payments unpaid at the commencement date, discounted using the interest rate implicit in the lease if that rate is readily available or the Company's incremental borrowing rate. Lease payments include fixed payments (including in-substance fixed) less lease incentives receivable, if any, variable lease payments based on an index or rate, amounts expected to be payable under a residual value guarantee, and payments arising from options (either renewal or termination) reasonably certain to be exercised. Subsequent to initial measurement, the liability will be reduced for payments made and increased for interest. It is remeasured to reflect any reassessment or modification, or if there are changes in in-substance fixed payments. When the lease liability is remeasured, the corresponding adjustment is reflected in the right-of-use asset, or profit and loss if the right-of-use asset is already reduced to zero.

The Company has elected to account for short-term leases and leases of low-value assets using the practical expedients. Instead of recognizing a right-of-use asset and lease liability, the payments in relation to these are recognized as an expense in profit or loss on a straight-line basis over the lease term.

On the statement of financial position, right-of-use assets and lease liabilities have been presented separately from all other assets and liabilities, respectively.

(b) Company as a Lessor

Leases which do not transfer to the lessee substantially all the risks and benefits of ownership of the asset are classified as operating leases. Lease income from operating leases is recognized as part of Other Income (Charges) – net in profit or loss on a straight-line basis over the lease term.

## 2.11 Foreign Currency Transactions and Translation

The accounting records of the Company are maintained in Philippine pesos. Foreign currency transactions during the year are translated into the functional currency at exchange rates which approximate those prevailing on transaction dates.

Foreign currency gains and losses resulting from the settlement of such transactions and from the translation at year-end exchange rates of monetary assets and liabilities denominated in foreign currencies are recognized in profit or loss.

#### 2.12 Impairment of Non-financial Assets

The Company's property and equipment, right-of-use asset and other non-financial assets are subject to impairment testing. All other individual assets are tested for impairment whenever events or changes in circumstances indicate that the carrying amount of those assets may not be recoverable.

Similarly, at each reporting date, inventories are assessed for impairment by comparing the carrying amount of each item of inventory (or group of similar items) with its net realizable value. If an item of inventory (or group of similar items) is impaired, its carrying amount is reduced to its net realizable value and an impairment loss is recognized immediately in profit or loss in the statement of comprehensive income.

For purposes of assessing impairment, assets are grouped at the lowest levels for which there are separately identifiable cash flows (cash-generating units). As a result, assets are tested for impairment either individually or at the cash-generating unit level. Impairment loss is recognized in profit or loss for the amount by which the asset's or cash-generating unit's carrying amount exceeds its recoverable amounts, which is the higher of its fair value less costs to sell and its value in use. In determining value in use, management estimates the expected future cash flows from each cash-generating unit and determines the suitable interest rate in order to calculate the present value of those cash flows. The data used for impairment testing procedures are directly linked to the Company's latest approved budget, adjusted as necessary to exclude the effects of asset enhancements. Discount factors are determined individually for each cash-generating unit and reflect management's assessment of respective risk profiles, such as market and asset-specific risk factors.

All assets are subsequently reassessed for indications that an impairment loss previously recognized may no longer exist. An impairment loss is reversed if the asset's or cash generating unit's recoverable amount exceeds its carrying amount.

## 2.13 Employee Benefits

The Company provides post-employment benefits to employees through a defined benefit plan and defined contribution plans, and other employee benefits, which are recognized as follows:

#### (a) Post-employment Defined Benefit Plan

A defined benefit plan is a post-employment plan that defines an amount of post-employment benefit that an employee will receive on retirement, usually dependent on one or more factors such as age, years of service and salary. The legal obligation for any benefits from this kind of post-employment plan remains with the Company, even if plan assets for funding the defined benefit plan have been acquired. Plan assets may include assets specifically designated to a long-term benefit fund, as well as qualifying insurance policies. The Company's post-employment defined benefit plan covers all regular full-time employees. The pension plan is tax-qualified, non-contributing and administered by a trustee.

The liability recognized in the statement of financial position for a defined benefit plan is the present value of the defined benefit obligation at the end of the reporting period less the fair value of plan assets. The defined benefit obligation is calculated annually by independent actuaries using the projected unit credit method. The present value of the defined benefit obligation is determined by discounting the estimated future cash outflows for expected benefit payments using a discount rate derived from the interest rates of zero coupon government bonds using the reference rates published by Bloomberg using its valuation technology, Bloomberg Valuation (BVAL), that are denominated in the currency in which the benefits will be paid and that have terms to maturity approximating to the terms of the related post-employment liability. BVAL provides evaluated prices that are based on market observations from contributed sources.

Remeasurements, comprising of actuarial gains and losses arising from experience adjustments and changes in actuarial assumptions and the return on plan assets (excluding amount included in net interest) are reflected immediately in the statement of financial position with a charge or credit recognized in other comprehensive income in the period in which they arise. Net interest is calculated by applying the discount rate at the beginning of the period, taking account of any changes in the net defined benefit liability or asset during the period as a result of contributions and benefit payments. Net interest is reported as part of Salaries and wages under Operating Expenses in the statement of comprehensive income.

Past-service costs are recognized immediately in profit or loss in the period of a plan amendment and curtailment.

#### (b) Post-employment Defined Contribution Plans

A defined contribution plan is a post-employment plan under which the Company pays fixed contributions into an independent entity, such as the Social Security System (SSS). The Company has no legal or constructive obligations to pay further contributions after payment of the fixed contribution. The contributions recognized in respect of defined contribution plans are expensed as they fall due. Liabilities or assets may be recognized if underpayment or prepayment has occurred and are included in current liabilities or current assets as they are normally of a short-term nature.

#### (c) Short-term Benefits

Short-term employee benefits include wages, salaries, bonuses, and non-monetary benefits provided to current employees, which are expected to be settled before twelve months after the end of the annual reporting period during which an employee services are rendered, but does not include termination benefits. The undiscounted amount of the benefits expected to be paid in respect of services rendered by employees in an accounting period is recognized in profit or loss during that period and any unsettled amount at the end of the reporting period is included as part of Accrued expenses under Trade and Other Payables account in the statements of financial position.

#### (d) Compensated Absences

Compensated absences are recognized for the number of paid leave days (including holiday entitlement) remaining at the end of each reporting period. They are included in the Trade and Other Payables account in the statement of financial position at the undiscounted amount that the Company expects to pay as a result of the unused entitlement.

#### (e) Termination Benefits

Termination benefits are payable when employment is terminated before the normal retirement date, or whenever the employee accepts voluntary redundancy in exchange for these benefits. The Company recognizes termination benefits at the earlier of when it can no longer withdraw the offer of such benefits and when it recognizes costs for a restructuring that is within the scope of PAS 37 and involves the payment of termination benefits. In the case of an offer made to encourage voluntary redundancy, the termination benefits are measured based on the number of employees expected to accept the offer. Benefits falling due more than 12 months after the reporting period are discounted to their present value.

## 2.14 Income Taxes

Tax expense recognized in profit or loss comprises the sum of deferred tax and current tax not recognized in other comprehensive income or directly in equity, if any.

Current tax assets or current tax liabilities comprise those claims from, or obligations to, fiscal authorities relating to the current or prior reporting period, that are uncollected or unpaid at the end of the reporting period. They are calculated using the tax rates and tax laws applicable to the fiscal periods to which they relate, based on the taxable profit for the year. All changes to current tax assets or liabilities are recognized as a component of tax expense in profit or loss.

Deferred tax is accounted for using the liability method, on temporary differences at the end of each reporting period between the tax base of assets and liabilities and their carrying amounts for financial reporting purposes. Under the liability method, with certain exceptions, deferred tax liabilities are recognized for all taxable temporary differences and deferred tax assets are recognized for all deductible temporary differences and the carryforward of unused tax losses and unused tax credits to the extent that it is probable that taxable profit will be available against which the deductible temporary differences can be utilized. Unrecognized deferred tax assets are reassessed at the end of each reporting period and are recognized to the extent that it has become probable that future taxable profit will be available to allow such deferred tax assets to be recovered.

Deferred tax assets and deferred tax liabilities are measured at the tax rates that are expected to apply in the period when the asset is realized or the liability is settled provided such tax rates have been enacted or substantively enacted at the end of the reporting period.

The carrying amount of deferred tax assets is reviewed at the end of each reporting period and reduced to the extent that it is probable that sufficient taxable profit will be available to allow all or part of the deferred tax asset to be utilized.

The measurement of deferred tax assets and deferred tax liabilities reflects the tax consequences that would follow from the manner in which the Company expects, at the end of the reporting period, to recover or settle the carrying amount of its assets and liabilities.

Most changes in deferred tax assets or liabilities are recognized as a component of tax expense in profit or loss, except to the extent that it relates to items recognized in other comprehensive income or directly in equity. In this case, the tax is also recognized in other comprehensive income or directly in equity, respectively.

Deferred tax assets and deferred tax liabilities are offset if the Company has a legally enforceable right to set-off current tax assets against current tax liabilities and the deferred taxes relate to the same entity and the same taxation authority.

## 2.15 Related Party Transactions and Relationships

Related party transactions are transfers of resources, services or obligations between the Company and its related parties, regardless of whether a price is charged.

Parties are considered to be related if one party has the ability to control the other party or exercise significant influence over the other party in making financial and operating decisions. These parties include: (a) individuals owning, directly or indirectly through one or more intermediaries, control or are controlled by, or under common control with the Company; (b) individuals owning, directly or indirectly, an interest in the voting power of the Company that gives them significant influence over the Company and close members of the family of any such individual; and, (c) the Company's funded retirement plan.

In considering each possible related party relationship, attention is directed to the substance of the relationship and not merely on the legal form.

Transactions amounting to 10% or more of the total assets based on the latest audited financial statements that were entered into with the related parties are considered material.

All individual material related party transactions shall be approved by at least two-thirds vote of the BOD, with at least a majority of the independent directors voting to approve the material related party transactions. In case that a majority of the independent directors' vote is not secured, the material related party transaction may be ratified by the vote of the stockholders representing at least two-third of the outstanding capital stock. For aggregate related party transactions within a 12-month period that breaches the materiality threshold of 10% of the Company's total assets based on the latest audited financial statements, the same BOD approval would be required for the transactions that meet and exceed the materiality threshold covering the same related party.

## 2.16 Segment Reporting

Operating segments are reported in a manner consistent with the internal reporting provided to the Company's BOD – its chief operating decision-maker. The Company's BOD is responsible for assessing the performance of the operating segments.

In identifying its operating segments, management generally follows the Company's business line as disclosed in Note 4.

The measurement policies the Company uses for segment reporting under PFRS 8, *Operating Segments*, are the same as those used in its financial statements.

In addition, corporate assets which are not directly attributable to the business activities of any operating segment are not allocated to a segment.

There have been no changes from prior periods in the measurement methods used to determine reported segment profit or loss.

## 2.17 Equity

Capital stock represents the nominal value of shares that have been issued.

Additional paid-in capital includes any premium received on the issuance of capital stock. Any transaction costs associated with the issuance of shares are deducted from additional paid-in capital, net of any related income tax benefits.

Treasury shares are stated at the cost of reacquiring such shares and are deducted from stockholders' equity until the shares are cancelled, reissued or disposed of.

Revaluation reserves comprise remeasurements of retirement benefit obligation.

Retained earnings represent all current and prior period results of operations as reported in the statement of comprehensive income, reduced by the amounts of dividends declared, if any.

## 2.18 Basic and Diluted Earnings Per Share

Basic earnings per share (EPS) is determined by dividing net profit by the weighted average number of common shares issued, retrospectively adjusted for any stock dividends or stock splits, less any shares held in treasury during the reporting period. The diluted EPS is also computed by dividing net profit by the weighted average number of common shares issued and outstanding during the reporting period. However, net profit attributable to common shares and the weighted average number of common shares outstanding are adjusted to reflect the effects of any potentially dilutive preferred shares, convertible loan and stock option.

Currently, the basic and diluted EPS are the same as there are no dilutive preferred shares, convertible loan and stock option.

## 2.19 Events After the End of the Reporting Period

Any post-year-end event that provides additional information about the Company's financial position at the end of the reporting period (adjusting event) is reflected in the financial statements. Post-year-end events that are not adjusting events, if any, are disclosed when material to the financial statements.

## 3. SIGNIFICANT ACCOUNTING JUDGMENTS AND ESTIMATES

The preparation of the Company's financial statements in accordance with PFRS requires management to make judgments and estimates that affect the amounts reported in the financial statements and related notes. Judgments and estimates are continually evaluated and are based on historical experience and other factors, including expectations of future events that are believed to be reasonable under the circumstances. Actual results may ultimately differ from these estimates.

## 3.1 Critical Management Judgments in Applying Accounting Policies

In the process of applying the Company's accounting policies, management has made the following judgments, apart from those involving estimation, which have the most significant effect on the amounts recognized in the financial statements:

## (a) Determination of Lease Term of Contracts with Renewal and Termination Options

In determining the lease term, management considers all relevant factors and circumstances that create an economic incentive to exercise a renewal option or not exercise a termination option. Renewal options and/or periods after termination options are only included in the lease term if the lease is reasonably certain to be extended or not terminated.

The lease term is reassessed if an option is actually exercised or not exercised, or the Company becomes obliged to exercise or not exercise it. The assessment of reasonable certainty is only revised if a significant event or a significant change in circumstances occurs, which affects this assessment, and is within the control of the Company.

The Company did not include the renewal period as part of the lease term for leases of office spaces because the terms are renewable upon the mutual agreement of the parties.

## (b) Determination of Timing of Satisfaction of Performance Obligations

## (i) Installation of Medical Facilities and Medical Equipment

The Company determines that its revenue from installation of medical facilities and medical equipment shall be recognized over time. In making its judgment, the Company considers the timing of receipt and consumption of benefits provided by the Company to the customers. The Company provides installation services without the need of reperformance of other companies. This demonstrates that the customers simultaneously receive and consume the benefits of the Company's rendering of installation service as it performs.

In determining the best method of measuring the progress of the Company's rendering of installation services, management considers the input method under PFRS 15 because of the direct relationship between the Company's effort, in terms of materials or supplies used, incurred labor hours, and the transfer of service to the customer.

## (ii) Sale of Medical Equipment

The Company determines that its revenue from sale of medical equipment shall be recognized at a point in time when the control of the goods have passed to the customer, i.e., generally when the customer has acknowledged delivery of the goods.

#### (c) Determination of Transaction Price and Amounts Allocated to Performance Obligation

The transaction price for a contract is allocated amongst the material rights and other performance obligations identified in the contract based on their stand-alone selling prices, which are all observable. The transaction price for a contract excludes any amounts collected on behalf of third parties [e.g., value-added taxes (VAT)]. The Company uses the practical expedient in PFRS 15 with respect to non-adjustment of the promised amount of consideration for the effects of significant financing component as the Company expects, at contract inception, that the period between when the Company transfers promised goods or services to the customer and payment due date is one year or less.

#### (d) Determination of ECL of Financial Assets at Amortized Cost

The Company uses the simplified approach to calculate ECL for trade and other receivables and contract assets, except those trade receivables from certain agencies of the Philippine National Government (NG). The provision rates are based on days past due for groupings of various customer segments that have similar loss patterns (i.e., by geography, product type, customer type and rating).

The provision matrix is based on the Company's historical observed default rates. The Company's management intends to regularly calibrate (i.e., on an annual basis) the matrix to consider the historical credit loss experience with forward-looking information (i.e., forecast economic conditions).

With respect to trade receivables arising from contracts with NG, management determines the ECL based on the most recent external credit rating provided for the Philippines. Such a rating is considered as the equivalent loss rate in determining the loss allowance related to trade receivables with NG agencies, as it reflects both historical and current considerations, and accounts for the potential impact of future events.

If the Company cannot immediately collect its receivables, management considers the expected manner of recovery to measure ECL. If the recovery strategies indicate that the outstanding balance of receivables can be fully collected, the ECL is limited to the effect of discounting the amount due over the period until cash is realized.

Details about the ECL on the Company's financial assets at amortized cost disclosed in Note 23.2.

#### (e) Recognition of Provisions and Contingencies

Judgment is exercised by management to distinguish between provisions and contingencies. Policies on recognition of provisions and contingencies are discussed in Note 2.8 and disclosures on relevant contingencies are presented in Note 22.

#### 3.2 Key Sources of Estimation Uncertainty

The following are the key assumptions concerning the future, and other key sources of estimation uncertainty at the end of the reporting period, that have a significant risk of causing a material adjustment to the carrying amounts of assets and liabilities within the next reporting period.

#### (a) Determination of Appropriate Discount Rate in Measuring Lease Liability

The Company measures its lease liability at the present value of the lease payments that are not paid at the commencement date of the lease contract, for new lease contracts. The lease payments were discounted using a reasonable rate deemed by management equal to the Company's incremental borrowing rate. In determining a reasonable discount rate, management considers the term of the leases, the underlying asset, credit risk of the Company and the economic environment. Actual results, however, may vary due to changes in estimates brought about by changes in such factors.

## (b) Recognition of Revenues Based on Percentage of Completion (POC)

The Company recognizes its revenue from installation of medical facilities and medical equipment based on the POC under the input method of the project whereby the performance obligations are satisfied over time (see Note 2.9). The Company's application of POC method is based on its efforts or inputs (i.e., actual costs incurred) to the satisfaction of a performance obligation relative to the total expected construction costs. Review of the benchmarks set by management necessary for the determination of POC is done regularly. Actual data is being compared to the related benchmarks and critical judgment is exercised to assess the reliability of the percentage of completion procedures which are currently in place and make the necessary revisions in the light of current progress.

#### (c) Estimation of Allowance for ECL

The measurement of the allowance for ECL on financial assets at amortized cost and contract assets is an area that requires the use of significant assumptions about the future economic conditions and credit behavior (e.g., likelihood of customers defaulting and the resulting losses). Explanation of the inputs, assumptions and estimation used in measuring ECL is further detailed in Note 23.2(b).

#### (d) Determination of Net Realizable Value of Inventories

In determining the net realizable value of inventories, management takes into account the most reliable evidence available at the dates the estimates are made. The Company's core business is continuously subject to rapid technological changes which may cause inventory obsolescence. Moreover, future realization of the carrying amounts of inventories as presented in Note 7 is affected by price changes and action from competitors. Both aspects are considered key sources of estimation uncertainty and may cause significant adjustments to the Company's inventories within the next financial reporting period.

#### (e) Estimation of Useful Lives of Property and Equipment and Right-of-use Asset

The Company estimates the useful lives of property and equipment and right-of-use asset based on the period over which the assets are expected to be available for use. The estimated useful lives of property and equipment and right-of-use asset are reviewed periodically and are updated if expectations differ from previous estimates due to physical wear and tear, technical or commercial obsolescence and legal or other limits on the use of the assets.

The carrying amounts of property and equipment and right-of-use asset are analyzed in Notes 9 and 10, respectively. Based on management's assessment as of December 31, 2022 and 2021, there is no change in estimated useful lives of those assets during those years. Actual results, however, may vary due to changes in estimates brought about by changes in the factors mentioned above.

#### (f) Determination of Realizable Amount of Deferred Tax Assets

The Company reviews its deferred tax assets at the end of each reporting period and reduces the carrying amount to the extent that it is no longer probable that sufficient taxable profit will be available to allow all or part of the deferred tax asset to be utilized. Management assessed that the deferred tax assets recognized as of December 31, 2022 and 2021 will be fully utilized in the coming years. The carrying value of deferred tax assets as of those dates is disclosed in Note 18.

#### (g) Impairment of Non-financial Assets

In assessing impairment, management estimates the recoverable amount of each asset or a cash-generating unit based on expected future cash flows and uses an interest rate to calculate the present value of those cash flows. Estimation uncertainty relates to assumptions about future operating results and the determination of a suitable discount rate (see Note 2.12).

Though management believes that the assumptions used in the estimation of fair values reflected in the financial statements are appropriate and reasonable, significant changes in those assumptions may materially affect the assessment of recoverable values and any resulting impairment loss could have a material adverse effect on the results of operations.

No impairment loss is required to be recognized on the Company's property and equipment, right-of-use assets and other non-financial assets in 2022, 2021 and 2020.

#### (h) Valuation of Post-employment Defined Benefit Obligation

The determination of the Company's obligation or asset and cost of post-employment defined benefit is dependent on the selection of certain assumptions used by actuaries in calculating such amounts. Those assumptions include, among others, discount rates, expected rate of return on plan assets, salary rate increase, and employee turnover rate. A significant change in any of these actuarial assumptions may generally affect the recognized expense, other comprehensive income or losses and the carrying amount of the post-employment benefit obligation or asset in the next reporting period. The amounts of post-employment benefit obligation or asset and expense and an analysis of the movements in the estimated present value of post-employment benefit, as well as the significant assumptions used in estimating such obligation are presented in Note 17.2.

# 4. OPERATING SEGMENT

The Company has only one reportable segment, i.e., distribution of medical equipment, which caters to private and government customers. Revenues from several government agencies, which are considered as a major customer, exceeds 10% of the Company's total revenues in 2022 and 2021 (see Note 14). The details of the revenues from these customers are as follows:

	2022	2021
Department of Budget and Management Department of Health	P1,091,648,306	P 556,945,259 277,239,852
	<u>P1,091,648,306</u>	<u>P 834,185,111</u>

Further, the Company has only one geographical segment as all of its operations are based in the Philippines.

#### 5. CASH

Cash includes the following components as of December 31:

		2022		2021
Cash in banks Cash on hand	P	102,633,546 <u>83,965</u>	Р	930,742,259 <u>68,965</u>
	<u>P</u>	102,717,511	<u>p</u>	930,811,224

Cash in banks generally earn interest based on daily bank deposit rates. Interest income earned amounted to P245,858, P159,603 and P224,737 in 2022, 2021 and 2020, respectively, and is presented as Interest income under Other Income (Charges) – net in the statements of comprehensive income (see Note 16).

#### 6. TRADE AND OTHER RECEIVABLES

This account is composed of the following:

	Notes	2022	2021
Trade receivables: Third parties	10.2 10.2	P 1,531,301,893	P1,307,058,381
Related parties	19.2, 19.3 19.4		<u>20,762,548</u> 1,327,820,929
Allowance for expected credit losses	23.2(b)	( <u>34,217,038</u> ) <u>1,497,084,855</u>	( <u>33,017,152</u> ) <u>1,294,803,777</u>
Non-trade receivables: Advances to suppliers Advances to employees Advances to a related party Other receivables	19.1	264,221,515 2,637,950 - 2,225,528 269,084,993	170,816,723 1,390,376 9,614,666 <u>681,182</u> 182,502,947
		<u>P1,766,169,848</u>	<u>P1,477,306,724</u>

Advances to suppliers pertain to full or partial payment for goods and services before they are actually received by the Company.

Advances to employees consists of advances used in the daily operations of the Company. These advances are noninterest-bearing and expected to be liquidated within the next reporting period.

Other receivables generally arise from transactions outside the usual operating activities of the Company. These receivables pertain to non-trade borrowings by third parties which have market connections and are customers of the Company.

A reconciliation of the allowance for impairment at the beginning and end of 2022 and 2021 is shown below.

	Notes	2022	2021
Balance at beginning of year Provision for ECL	15	P 33,017,152 1,199,886	P 14,666,592 18,350,560
Balance at end of year	23.2(b)	<u>P 34,217,038</u>	<u>P 33,017,152</u>

Provision for ECL is presented as part of Operating Expenses in the statements of comprehensive income.

#### 7. INVENTORIES

The breakdown of inventories, which are all stated at cost, are as follows:

		2022		2021
Inventories Allowance for inventory			р	128,933,402
obsolescence	(	8,511,533)	(	8,511,533)
	<u>P</u>	76,924,962	<u>p</u>	120,421,869

In 2021, under the terms of agreements covering the liabilities under trust receipts, inventories with carrying amount of P84,717,799, have been released to the Company in trust for by banks. The Company is accountable to the banks for the trusted inventories and for proceeds of the sale of such inventories (see Note 12.1). There was no similar transaction in 2022.

In prior years, the Company provided an allowance for obsolete inventories amounting to P8,511,533. The Company assessed that there were no additional obsolete and impaired inventories in 2022, 2021, and 2020.

An analysis of the costs of inventories included in the direct costs in each year is presented in Note 15.

#### 8. PREPAYMENTS AND OTHER CURRENT ASSETS

The composition of this account as of December 31 is shown below.

	2022		2021
Input VAT	P 103,267,862	Р	79,893,428
Bid and construction bonds	3,424,485		3,424,485
Rental and other deposits	626,723		489,493
Prepaid insurance	181,378		697,221
Creditable withholding tax	-		5,026,185
VAT withholding tax	-		1,031,023
Others	1,619,994		355,238
	<u>P 109,120,442</u>	P	90,917,073

Bid bonds are issued by contractors to the project owner as part of supply bidding process to provide guarantee that the winning bidder will undertake the contract under the terms at which they bid. Construction bonds, on the other hand, represent deposits required prior to the start of construction to cover all violations or non-compliance of any guidelines, requirements, or deviation from the approved plans and may be forfeited as a result of violation.

Other prepayments include expenses that have been paid but have not yet been used up or expired such as internet subscription and prepayments for employees' medical check-up.

# 9. PROPERTY, PLANT AND EQUIPMENT

The gross carrying amounts and accumulated depreciation of property, plant and equipment at the beginning and end of 2022 and 2021 are shown below.

		Land		easehold provements	con	Office dominium unit		omputer juipment		urniture d fixtures		nsportation uipment		arehouse juipment		Demo units		nstruction Progress		uilding - arehouse		Total
December 31, 2022 Cost Accumulated depreciation	Р	121,350,000	Р (	7,209,938 7,118,474)	р (	13,907,143 4,987,698)	Р (	15,875,795 9,979,775)	Р (	2,780,968 2,554,583)	р (	10,609,795 7,064,338)	р (	5,195,326 3,498,696)	Р (	23,911,830 22,463,221)	Р	-	р (	40,897,730 817,956)	Р (	241,738,525 58,484,741)
Net carrying amount	<u>P</u>	121,350,000	<u>P</u>	91,464	<u>P</u>	8,919,445	<u>P</u>	5,896,020	<u>P</u>	226,385	<u>P</u>	3,545,457	<u>P</u>	1,696,630	<u>P</u>	1,448,609	<u>P</u>		<u>P</u>	40,079,774	<u>P</u>	183,253,784
December 31, 2021 Cost Accumulated depreciation	Р	121,350,000	Р (	7,110,159 7,110,159)	р (	13,907,143 4,431,412)	р (	12,458,701 6,264,033)	Р (	2,345,357 2,345,357)	р (	8,355,463 7,962,678)	р (	1,523,773 1,523,773)	Р (	23,837,401 21,648,925)	Р	15,840,903	Р	-	р (	206,728,900 51,286,337)
Net carrying amount	Р	121,350,000	<u>P</u>		<u>P</u>	9,475,731	<u>P</u>	6,194,668	<u>P</u>		<u>P</u>	392,785	<u>P</u>		Р	2,188,476	<u>P</u>	15,840,903	<u>P</u>		<u>P</u>	155,442,563
January 1, 2021 Cost Accumulated depreciation	Р	121,350,000	Р (	7,110,159 7,110,159	Р (	39,986,548 7,613,534)	P (	9,402,792 4,753,412)	P (	2,345,357 2,345,357)	р (	8,355,463 7,427,202)	р (	1,523,773 1,523,773)	Р (	28,596,521 21,921,248)	Р	-	Р	-	P (	218,670,613 52,694,685)
Net carrying amount	P	121,350,000	<u>P</u>		<u>P</u>	32,373,014	<u>P</u>	4,649,380	<u>P</u>		<u>p</u>	928,261	<u>p</u>		Р	6,675,273	<u>P</u>	<u> </u>	<u>P</u>		<u>p</u>	165,975,928

A reconciliation of the carrying amounts of property and equipment at the beginning and end of 2022 and 2021 is shown below and in the succeeding page.

	Land	Leasehold improvements	Office condominium unit	Computer equipment	Furniture and fixtures	Transportation equipment	Warehouse equipment	Demo units	Construction in Progress	Building - Warehouse	Total
Balance at January 1, 2022, net of accumulated depreciation Additions Disposals - net Reclassification Depreciation charges for the year	P 121,350,000	P - 99,779 - (	P 9,475,731 - - (556,286) (	P 6,194,668 3,458,745 - - (3,757,393)	P - 435,611 - (209,226)	P 392,785 3,671,295 ( 274,704 ) ( 243,919 )	P - 3,671,554 - (1,974,924)	P 2,188,476 74,429 - (814,296	P 15,840,903 - ( 15,840,903 ) 	P	P 155,442,563 36,468,240 ( 274,704 ) 
Balance at December 31, 2022, net of accumulated depreciation	<u>P_121,350,000</u>	<u>P 91,464</u>	<u>P 8,919,445</u>	P5,896,020	<u>P 226,385</u>	<u>P3,545,457</u>	<u>P1,696,630</u>	<u>P 1,448,609</u>	<u>p</u>	<u>P 40,079,774</u>	P 183,253,784

	Land	Leasehold improvements	Office condominium unit	Computer equipment	Furniture and fixtures	Transportation equipment	Warehouse equipment	Demo units	Construction in Progress	Building - Warehouse	Total
Balance at January 1, 2021, net of accumulated depreciation Additions Disposals - net Reclassification to inventory - net Depreciation charges for the year	P 121,350,000	P - - - - -	P 32,373,014 ( 21,819,409) ( 1,077,874)	P 4,649,380 3,055,909 - (1,510,621)	P - - - - -	P 928,261 - - (535,476)	P - - - - -	P 6,675,273 [ ( 1,484,911) ( 3,001,886)	P - 15,840,903 - -	P - - - - -	P 165,975,928 18,896,812 ( 21,819,409 ) ( 1,484,911 ) (
Balance at December 31, 2021, net of accumulated depreciation	<u>P 121,350,000</u>	<u>p</u>	<u>P 9,475,731</u>	<u>P 6,194,668</u>	<u>p</u>	<u>P 392,785</u>	<u>p</u>	<u>P 2,188,476</u>	<u>P 15,840,903</u>	<u>p</u>	<u>P 155,442,563</u>
Balance at January 1, 2020, net of accumulated depreciation Additions Disposals - net Depreciation charges for the year	P 1,350,000 120,000,000	P - - - -	P 33,972,476 - (1,599,462)	P 248,151 5,289,314 (888,085)	P 8,544 - - (	P 1,486,654 - - (558,393)	P 76,233 - (76,233)	P 12,451,701 2,200,000 ( 2,156,697) ( 5,819,731)	P - - - -	- - -	P 49,593,759 127,489,314 ( 2,156,697 ) ( 8,950,448 )
Balance at December 31, 2020, net of accumulated depreciation	<u>P 121,350,000</u>	<u>p</u>	<u>P 32,373,014</u>	<u>P 4,649,380</u>	<u>P -</u>	<u>P 928,261</u>	<u>p</u>	<u>P 6,675,273</u>	<u>p</u>	<u>P 165,975,928</u>	

Depreciation expense amounting to P8,382,315, P6,125,857 and P8,950,448 for 2022, 2021 and 2020, respectively, is presented as part of Operating Expenses in the statements of comprehensive income (see Note 15).

In 2022, the Company reclassified certain property and equipment from Construction in Progress to Building – Warehouse amounting to P15,840,903. Meanwhile, in 2021, the Company also made a reclassification of several demo units to commercial stocks, which then went to the normal processing of invoicing goods. The total net carrying value of property and equipment reclassified to inventories amounted to P1,484,911, with no gain or loss recognized.

In 2022, the Company sold certain fully depreciated computer equipment and transportation equipment with net carrying value of P274,704 for P514,994. The related gain amounting to P240,290 is presented as part of Other income under Other Income (charges)- net in the 2022 statement of comprehensive income (see Note 16.1). Meanwhile, in 2021, the Company sold certain condominium unit to a related party under common ownership (see Note 19.5). The total carrying value of the property and equipment sold amounted to P21,819,409 while the gain on sale amounted to P28,894,879, which is presented as part of Other income under Other Income (charges)- net in the 2021 statement of comprehensive income (see Notes 16.1 and 19.5). The Company also sold demo units in 2020 at net carrying amount of P2,156,697. There were no gains or losses arising from this transaction in 2020.

As of December 31, 2021, land amounting to P1,350,000 and office condominium unit amounting to P9,475,732 and other properties owned by the stockholders were mortgaged in favor of local banks to secure credit facilities (see Note 12). There were no items of property, plant and equipment pledged or mortgaged as of December 31, 2022.

As of December 31, 2022 and 2021, the Company's fully depreciated assets amounting to P46,141,843 and P39,531,816, respectively, are still being used in operations.

# 10. LEASES

The Company have existing leases for warehouse and vehicles. The warehouse lease is reflected on the statements of financial position as a right-of-use asset and a lease liability, while the exception of short-term lease and lease of low-value underlying asset is applied to the vehicle leases.

The lease generally imposes a restriction that, unless there is a contractual right for the Company to sublease the asset to another party, the right-of-use asset can only be used by the Company. The lease is either non-cancellable or may only be cancelled by incurring a substantive termination fee. The lease does not contain an option to purchase the underlying lease asset outright at the end of the lease but contains a provision to extend the lease for a further term. The Company is prohibited from selling or pledging the underlying leased assets as security. For such lease, the Company must keep the property in a good state of repair and return the properties in their original condition at the end of the lease. Further, the Company must ensure the leased asset and incur maintenance fees on the office space in accordance with the lease contract.

The Company has only one asset leased, which pertains to warehouse with floor area of 660 square meters. Lease contract provides a monthly rental payment of P182,474 for five years starting January 1, 2019 to December 31, 2023, renewable upon agreement by both parties.

On February 11, 2021, the Company and the lessor agreed to modify the terms of the lease agreement. The modification includes the retroactive revision of the lease term from April 16, 2020 to April 15, 2022. The modification also includes an increase in monthly rental payment to P339,000 from P182,474. Total loss recognized as a result of the lease modification amounted to P1,166,872 and is presented as part of Other Income (Charges) – Net in the 2021 statement of comprehensive income (see Note 16.2).

On June 15, 2022, the Company terminated its lease contract with its lessor.

# 10.1 Right-of-use Asset

The carrying amount of the Company's right-of-use asset and the movements during the year are shown below.

	Notes	2022	2021
Cost			
Balance at beginning of year		P 8,032,662	P 9,669,439
Effect of lease modification	16.2		( <u>1,636,777</u> )
Balance at end of year		8,032,662	8,032,662
Accumulated amortization:			
Balance at beginning of year		6,861,232	3,867,776
Depreciation and amortization	15	1,171,430	4,016,331
Effect of lease modification	16.2		( <u>1,022,875</u> )
Balance at end of year		8,032,662	6,861,232
Carrying amount		<u>P -</u>	<u>P 1,171,430</u>

# 10.2 Lease Liability

Lease liability as of December 31, 2021 amounting to P1,341,992 is presented as Lease Liability in the 2021 statement of financial position. There was no outstanding lease liability as of December 31, 2022 as the Company terminated the lease contract in June 2022.

The carrying amount of the Company's lease liability and the movements in the reporting period are shown in Note 13.

# 10.3 Lease Payments not Recognized as Liabilities

The Company has elected not to recognize lease liability for short-term leases. Payments made under such leases are expensed on a straight-line basis. The total expenses recognized. as of 2022, 2021 and 2020 amounted to P1,479,366, P2,054,321 and P2,686,857, respectively, and is presented as Rent expense under Operating Expenses in the statements of comprehensive income (see Note 15).

# 10.4 Additional Profit or Loss and Cash Flow Information

The total cash outflow in respect of leases amounted to P1,356,000, P5,476,731 and P2,189,691 in 2022, 2021 and 2020, respectively. Interest expense in relation to lease liability amounted to P14,008, P177,372 and P354,501 in 2022, 2021 and 2020, respectively, and is presented as part of Finance Charges under Other Income (Charges) – Net in the statements of comprehensive income (see Note 16.2).

# **11. TRADE AND OTHER PAYABLES**

This account consists of:

	Note	2022	2021
Trade payables:			
Third parties		P 1,473,722,474	P 1,225,764,955
Related parties	19.6		5,540,099
-		1,473,722,474	1,231,305,054
Deferred output VAT		191,127,721	127,501,275
Advances from a related party	19.1	30,923,575	-
Accrued expenses		4,530,465	3,248,200
Payable to government agencies		2,504,155	5,892,056
		<u>P 1,702,808,390</u>	<u>P 1,367,946,585</u>

Trade payables are noninterest-bearing and are due within the next reporting period.

Deferred output VAT pertains to the difference between the output tax recognized for transactions with the government under PFRS 15 revenue recognition and output tax recognized based on collection which are already reported and paid to the Bureau of Internal Revenue (BIR).

Accrued expenses represent accrual for direct labor and other expenses which are already incurred but not yet paid as of the end of the reporting period.

Payable to government agencies include withholding taxes, VAT, and the SSS, Home Development Mutual Fund (HDMF), and Philippine Health Insurance Corporation (PHIC) contributions.

#### 12. LOANS AND OTHER BORROWINGS

Loans and other borrowings as of December 31 are broken down as follows:

	Note	2022	2021
Notes payable Trust receipts	12.2 12.1	P 181,634,310	P 389,357,402 258,347,881
		<u>P 181,634,310</u>	<u>P 647,705,283</u>

Loans and other borrowings are presented in the statements of financial position as follows:

		2022	2021
Current Non-current	P	181,634,310 -	P 578,521,722 69,183,561
	<u>P</u>	181,634,310	<u>P 647,705,283</u>

As of December 31, 2022, the Company has no outstanding trust receipts and the Company's notes payable amounting to P180,000,000 has no collateral and is under a clean line. In 2021, the notes payable amount to P353,747,910 and trust receipts amounting to P255,467,092 was secured by land and office condominium unit with carrying amounts totaling to P10,825,732 and P33,723,014, respectively, and other properties owned by the stockholders (see Note 9). These are also secured by a corporate guaranty and cross suretyships with the stockholders and various related parties.

A reconciliation of the carrying amounts of loans and other borrowings at the beginning and end of 2022 and 2021 is shown in Note 13.

#### 12.1 Liabilities under Letters of Credits and Trust Receipts

In 2021, the Company availed of letter of credits and trust receipt lines with local banks to finance its purchases of inventories (see Note 7). These short-term trust receipts bear fixed interest rates ranging from 4.50% to 7.00% per annum with a maximum term of 180 days. The lines obtained from various banks are being utilized by the Company for the procurement of both local and foreign inventories.

As of December 31, 2022, the Company has no outstanding letter of credit and trust receipts payable.

#### 12.2 Notes Payable

Notes payable represent term loans obtained from various local banks to finance its purchases of inventories and for additional working capital requirement of the Company. Notes payable bear an interest ranging from 4.50% to 6.75% per annum with terms ranging from six months to five years in 2022, and 4.50% to 5.25% per annum with terms ranging from six months to five years in 2021 and 2020. The Company's loan agreements do not contain covenant obligations.

Notes payable as of December 31 are broken down as follows:

		2022	2021
Current Non-current	P	181,634,310 -	P 320,173,841 69,183,561
	<u>P</u>	181,634,310	<u>P 389,357,402</u>

#### 12.3 Interest Expense and Bank Charges

Interest expense on loans and other borrowings amounting to P9,195,718, P47,224,754 and P30,697,178 in 2022, 2021 and 2020, respectively, is presented as part of Finance Charges under Other Income (Charges) – net in the statements of comprehensive income (see Note 16.2).

Bank charges paid and incurred for the availment and processing of loans and other borrowings amounted to P3,071,683, P7,549,984 and P6,976,422 in 2022, 2021 and 2020, respectively, and is presented as part of Finance Charges under Other Income (Charges) – Net in the statements of comprehensive income (see Note 16.2).

## 13. RECONCILIATION OF LIABILITIES ARISING FROM FINANCING ACTIVITIES

Presented below and in the succeeding page is the reconciliation of the Company's liabilities arising from financing activities, which includes both cash and non-cash changes.

	]	Loans and Other Borrowings (Note 12)		Lease Liability Note 10.2)		Dividends Payable (Note 20.2)		Total
Balance at January 1, 2022	Р	647,705,283	Р	1,341,992	Р	-	Р	649,047,275
Non-cash financing activity:								
Interest expense amortization on								
lease liability		-		14,008		-		14,008
Dividends declared		-		-		25,444,725		25,444,725
Cash flows from financing activities:								
Additions to loans and other borrowings		477,792,558		-		-		477,792,558
Repayments of loans and								
other borrowings	(	943,863,531)		-		- (	(	943,863,531)
Dividends paid		-		-	(	25,444,725) (	(	25,444,725)
Repayments of lease liability			(	1,356,000)		(	(	1,356,000)
Balance at December 31, 2022	<u>P</u>	181,634,310	<u>P</u>		P	-	<u>P</u>	181,634,310

		Loans and Other Borrowings (Note 12)		Lease Liability Note 10.2)		Dividends Payable (Note 20.2)		Total
Balance at January 1, 2021	Р	1,210,690,529	Р	6,088,381	Р	-	Р	1,216,778,910
Non-cash financing activity:								
Effect of modification of lease		-		552,970		-		552,970
Interest expense amortization on								
lease liability		-		177,372		-		177,372
Dividends declared		-		-		255,000,000		255,000,000
Cash flows from financing activities:								
Additions to loans and other borrowings		1,088,492,536		-		-		1,088,492,536
Repayments of loans and								
other borrowings	(	1,651,477,782)		-		-	(	1,651,477,782)
Dividends paid		-		-	(	255,000,000)	(	255,000,000)
Repayments of lease liability		-	()	<u>5,476,731</u> )	)	-	(	5,476,731)
Balance at December 31, 2021	<u>P</u>	647,705,283	<u>p</u>	1,341,992	<u>P</u>		<u>P</u>	649,047,275

Balance at December 31, 2021	<u>P</u>	647,705,283	<u>P</u>	1,341,992	<u>P</u>		P	649,047,275
Balance at January 1, 2020	р	404,440,226	Р	7,923,571	Р	4,567,500	Р	416,931,297
Non-cash financing activities: Interest expense amortization on								
lease liability Cash flows from financing activities:		-		354,501		-		354,501
Additions to loans and other borrowings Repayments of loans and		1,181,609,532		-		-		1,181,609,532
other borrowings	(	375,359,229)		-		-	(	375,359,229)
Dividends paid		-		-	(	4,567,500)	(	4,567,500)
Repayments of lease liability			(	2,189,691)			(	2,189,691)
Balance at December 31, 2020	<u>p</u>	1,210,690,529	<u>P</u>	6,088,381	<u>P</u>		<u>P</u>	1,216,778,910

# 14. REVENUE

# 14.1 Disaggregation of Revenues

The Company derives revenue from the transfer of goods and services in the following primary geographical markets:

	Sale of Medical Equipment <u>(point in time)</u>	Installation (over time)		Total
<u>December 31, 2022</u> Primary geographical markets				
Luzon Visayas	P 593,478,912 100,478,669	P 649,321,200 26,169,625	Р	1,242,800,112 126,648,294
Mindanao	182,956,932	412,395,068		595,352,000
	<u>P 876,914,513</u>	<u>P1,087,885,894</u>	<u>P</u>	<u>1,964,800,406</u>
<u>December 31, 2021</u> Primary geographical markets				
Luzon	P 842,743,575	P 186,522,529	Р	1,029,266,104
Visayas	33,249,485	201,149,452		234,398,937
Mindanao	131,023,723	190,339,653		321,363,376
	<u>P1,007,016,783</u>	<u>P 578,011,634</u>	<u>P</u>	1,585,028,417

	Sale of Medical Equipment (point in time)	Installation (over time)		Total
<u>December 31, 2020</u> Primary geographical markets				
Luzon	P 238,850,614	P 858,560,331	Р	1,097,410,945
Visayas	151,942,221	-		151,942,221
Mindanao	217,306,046			217,306,046
	<u>P 608,098,881</u>	<u>P 858,560,331</u>	<u>P</u>	1,466,659,212

The Company derives revenue from the transfer of goods and services in the following sectors:

	Sale of Medical Equipment <u>(point in time)</u>	Installation (overtime)	Total
<u>December 31, 2022</u>			
Customers			
Private entities	P 140,106,119	Р -	P 140,106,119
Government	736,808,394	1,087,885,893	1,824,694,287
	<u>P 876,914,513</u>	<u>P1,087,885,893</u>	<u>P 1,964,800,406</u>
<u>December 31, 2021</u> Customers			
Private entities	P 184,819,204	Р -	P 184,819,204
Government	822,197,579	578,011,634	1,400,209,213
<u>December 31, 2020</u> Customers	<u>P1,007,016,783</u>	<u>P 578,011,634</u>	<u>P 1,585,028,417</u>
Private entities	P 160,302,034	Р -	P 160,302,034
Government	447,796,847	858,560,331	1,306,357,178
	<u>P 608,098,881</u>	<u>P 858,560,331</u>	<u>P 1,466,659,212</u>

# 14.2 Contract Balances

The Company recognizes contract assets, due to timing difference of payment and satisfaction of performance obligation, to the extent of satisfied performance obligation on all open contracts as of the end of the reporting period.

Changes in the contract assets and contract liabilities are recognized by the Company when a right to receive payment is already established and upon performance of unsatisfied performance obligation, respectively.

As of December 31, the balance of contract assets and contract liabilities were as follows:

	2022	2021
Contract assets	P1,768,036,154	P1,195,263,315
Contract liabilities	-	21,073,994

Contract assets pertains to revenue recognized based on POC that is not yet billed nor collected as of December 31, 2022 and 2021. As of December 31, 2022 and 2021, there were no impairment of contract assets.

A reconciliation of the movements of contract balances is shown below.

		2022		2021
Contract assets:				
Balance at beginning of year	Р	1,195,263,315	Р	961,587,571
Contract assets during the year		1,104,276,145		623,778,689
Transfers from contract assets recognized at				
the beginning of year to trade receivables	(	531,503,306)	(	390,102,945)
Balance at end of year	<u>P</u>	1,768,036,154	<u>P</u>	1,195,263,315
Contract liabilities:				
Balance at beginning of year	Р	21,073,994	Р	3,605,729
Revenue recognized that was included in				
contract liabilities at the beginning of year	(	21,073,994)	(	3,605,729)
Increase due to cash received excluding amount recognized				
as revenue during the year		-		21,073,994
Balance at end of year	<u>P</u>		<u>P</u>	21,073,994

The details of the Company's operating expenses by nature are shown below.

	Notes	2022	2021	2020
Change in inventories		P 1,581,474,295	P1,252,867,427	P 1,116,517,566
Salaries and wages	17.1, 19.8	42,945,779	29,309,576	21,510,076
Professional fees	19.7	18,435,633	22,908,978	11,046,619
Taxes and licenses		14,723,270	18,294,941	19,259,051
Depreciation and				
amortization	9,10	9,553,745	10,142,188	10,884,336
Penalties		7,067,571	4,978,716	945,974
Freight and handling		6,693,411	4,181,985	2,099,391
Travel and transportation		4,771,296	1,192,093	869,847
Insurance		2,337,642	1,598,963	2,479,276
Representation		2,059,363	1,895,278	1,502,689
Security and janitorial		1,815,667	475,234	488,877
SSS, HDMF and PHIC				
contribution		1,679,517	1,323,709	895,447
Utilities and communication		1,670,527	1,203,459	1,429,487
Rent	10.3	1,479,366	2,054,321	2,686,857
Training and seminars		1,203,973	87,184	185,153
Provision for ECL	6	1,199,886	18,350,560	368,225
Advertising and promotion		1,092,571	627,050	-
Meals		1,070,535	717,784	748,229
Bidding		927,752	946,222	730,820
Repairs and maintenance		742,724	725,400	261,806
Supplies		412,307	420,702	449,142
Association dues		276,400	670,400	734,091
Accommodation		298,311	235,543	290,099
Brokerage fee		-	925,000	-
Input VAT closed to				
direct cost		-	-	106,469,922
Miscellaneous		2,344,754	2,858,984	1,888,959
		<u>P 1,706,276,295</u>	<u>P 1,378,991,697</u>	<u>P 1,304,741,939</u>

The expenses are classified in the statements of comprehensive income as follows:

	2022	2021	2020
Direct costs Operating expenses	P 1,581,474,295 124,802,000	P1,252,867,427 126,124,270	P1,222,987,488 81,754,451
	<u>P 1,706,276,295</u>	<u>P1,378,991,697</u>	<u>P1,304,741,939</u>

	Notes	2022	2021	2020
Inventories at beginning of year Net purchases during the year Disallowed input tax charged	7 19.6	P 120,421,869 1,537,977,388	P 230,727,029 1,142,562,267	P 40,714,373 1,306,530,222
to direct costs Inventories at end of year	7	 1,658,399,257 (76,924,962)	 1,373,289,296 (	<u>106,469,922</u> 1,453,714,517 ( <u>230,727,029</u> )
		<u>P 1,581,474,295</u>	<u>P1,252,867,427</u>	<u>P1,222,987,488</u>

# 16. OTHER INCOME (CHARGES) – Net

The breakdown of this account follows:

	Notes		2022		2021		2020
Other income	16.1	Р	33,855,682	Р	60,648,037	Р	26,576,464
Finance charges	16.2	(	12,281,409)	(	56,118,982)	(	38,028,101)
Foreign exchanges loss - net		Ì	23,443,852)	Ì	849,714)	Ì	3,457,047)
Interest income	5		245,858		159,603		224,737
		( <u>P</u>	<u>1,623,721</u> )	<u>P</u>	3,838,944	( <u>P</u>	<u>14,683,947</u> )

# 16.1 Other Income

Other income includes the following:

	Notes		2022		2021		2020
Distribution income	19.2	Р	32,047,999	Р	25,443,136	Р	24,972,576
Rent income	19.4		1,567,393		1,567,393		1,603,888
Gain on sale of property							
and equipment	9, 19.5		240,290		28,894,879		-
Gain on reversal of accrual			-		3,235,636		-
Other income			-		1,506,993		-
		<u>P</u>	33,855,682	P	60,648,037	P	26,576,464

# 16.2 Finance Charges

The breakdown of this account follows:

	Notes		2022		2021		2020
Interest expense on loans and borrowings Bank charges Loss on lease modification Interest expense	12.3 12.3 10.1	Р	9,195,718 3,071,683 -	Р	47,224,754 7,549,984 1,166,872	Р	30,697,178 6,976,422 -
on lease liability	10.4		14,008		177,372		354,501
		<u>P</u>	12,281,409	<u>P</u>	56,118,982	<u>P</u>	38,028,101

#### **17. EMPLOYEE BENEFITS**

#### 17.1 Salaries and Employee Benefits

Details of salaries and employee benefits are presented below.

	Notes		2022		2021		2020
Short-term employee benefits		Р	41,133,739	Р	28,737,644	Р	20,963,786
Post-employment defined benefit	17.2		1,812,040		571,932		546,290
	15, 19.8	<u>P</u>	42,945,779	<u>P</u>	29,309,576	<u>P</u>	21,510,076

#### 17.2 Post-employment Defined Benefit Plan

(a) Characteristics of the Defined Benefit Plan

In 2022, the Company established a partially funded, tax-qualified, non-contributory post-employment plan that is being administered by a trustee bank that is legally separated from the Company.

The normal retirement age is 60 with a minimum of five years of credited service. The plan also provides that an employee may continue or extend his/her service up to age 64 upon mutual agreement of the employee and the management. Normal retirement benefit shall be a sum equivalent to 22.5 days pay for every year of credited service in accordance with the minimum requirements of the Republic Act 7641, *The Retirement Pay Law.* The post-employment plan covers all regular full-time employees.

#### (b) Explanation of Amounts Presented in the Financial Statements

Actuarial valuations are made periodically to update the retirement benefit costs and amounts of obligation. The last actuarial valuation was made as of December 31, 2021. No actuarial valuation report was obtained from an independent actuary in 2022 as management assessed that there were no significant changes in the retirement profile of the Company's employees and critical actuarial assumptions from the actuarial valuation determined as of December 31, 2021. Accordingly, management used the 2021 actuarial valuation report as the basis for the valuation of the post-employment defined benefit obligation as of December 31, 2022.

The amounts of post-employment defined benefit obligation recognized in the statements of financial position are determined as follows:

		2022		2021
Present value of the obligation Fair value of plan assets	P (	8,839,139 <u>4,920,933</u> )	Р	7,027,099
	<u>P</u>	3,918,206	<u>P</u>	7,027,099

		2022		2021
Balance at beginning of year Current service cost	Р	7,027,099 1,454,361	Р	4,343,118 399,945
Interest expense		357,679		171,987
Actuarial losses (gains) arising from: Experience adjustments		-		2,419,751
Changes in financial assumptions Changes in demographic assumptions		-	(	303,700) 4,00 <u>2</u> )
Changes in demographic assumptions			(	<u> </u>
Balance at end of year	<u>P</u>	<u>8,839,139</u>	<u>P</u>	7,027,099

The movements in the present value of the post-employment defined benefit obligation recognized in the books as of December 31, 2022 is shown below:

The movements in the fair value of the plan assets as of December 31, 2022 are shown below.

Balance at beginning of year Contributions to the plan Remeasurement losses	Р (	- 5,000,000 <u>79,067</u> )
Balance at end of year	<u>P</u>	4,920,933

The fair values of the investments in unit investment trust fund are determined based on quoted market prices in active markets (classified as Level 1 of the fair value hierarchy). The Company's plan asset as of December 31, 2022 includes cash and investments in unit investment trust fund amounting to P127 and P4,920,806, respectively (see Note 19.9).

Plan assets do not comprise any of the Company's own financial instruments or any assets occupied and/or used in operations.

The components of amounts recognized in profit or loss and in other comprehensive income in respect of the defined benefit post-employment plan are as follows:

	2022			2021		2020
Reported in profit or loss: Current service cost Interest expense	P	1,454,361 357,679	Р	399,945 171,987	Р	371,248 175,042
	<u>P</u>	1,812,040	<u>P</u>	571,932	<u>P</u>	546,290
Reported in other comprehensive loss: Actuarial losses (gains) arising from: Remeasurement of						
plan asset Experience adjustments Changes in financial	Р	79,067 -	Р	- 2,419,751	Р	- 146,480
assumptions		-	(	303,700)		277,662
Changes in demographic assumptions			(	4,002)		
	<u>P</u>	79,067	<u>P</u>	2,112,049	<u>P</u>	424,142

Current service cost and interest expense is presented as part of Salaries and wages under Operating Expenses in the statements of comprehensive income (see Note 15).

Amounts recognized in other comprehensive income were included within items that will not be reclassified subsequently to profit or loss.

In determining the amounts of the defined benefit post-employment obligation, the following significant actuarial assumptions were used:

	2022	2021	2020
Discount rates	5.09%	5.09%	3.96%
Expected rate of salary increases	3.00%	3.00%	3.00%

Assumptions regarding future mortality experience are based on published statistics and mortality tables. The average remaining working lives of an individual retiring at the age of 60 is 21.7 years, 22.7 years and 21.8 years in 2022, 2021 and 2020, respectively.

These assumptions were developed by management with the assistance of an independent actuary. Discount factors are determined close to the end of each reporting period by reference to the interest rates of zero-coupon government bonds with terms to maturity approximating the terms of the post-employment obligation. Other assumptions are based on current actuarial benchmarks and management's historical experience.

#### (c) Risks Associated with the Retirement Plan

The plan exposes the Company to actuarial risks such as interest rate risk, longevity risk and salary risk.

#### (i) Interest Risks

The present value of the defined benefit obligation is calculated using a discount rate determined by reference to market yields of government bonds. Generally, a decrease in the interest rate of a reference government bond will increase the plan obligation.

#### (ii) Longevity and Salary Risks

The present value of the defined benefit obligation is calculated by reference to the best estimate of the mortality of the plan participants both during and after their employment, and to their future salaries. Consequently, increases in the life expectancy and salary of the plan participants will result in an increase in the plan obligation.

#### (d) Other Information

The information on the sensitivity analysis for certain significant actuarial assumptions, and the timing and uncertainty of future cash flows related to the retirement plan are described below.

#### (i) Sensitivity Analysis

The following table summarizes the effects of changes in the significant actuarial assumptions used in the determination of the defined benefit obligation as of December 31, 2022 and 2021:

	Impact	Impact on Retirement Benefit Obligation							
	Change in	Increase in		Decrease in					
	Assumption	As	sumption	Assumption					
December 31, 2022 Discount rate Salary growth rate	+/- 1.00% +/- 1.00%	(P	251,665) 328,451 (	P 324,583 258,355)					
<u>December 31, 2021</u> Discount rate Salary growth rate	+/- 1.00% +/- 1.00%	(P	235,615) 269,480 (	P 266,505 242,321)					

The sensitivity analysis, as presented above, is based on a change in an assumption while holding all other assumptions constant. This analysis may not be representative of the actual change in the defined benefit obligation as it is unlikely that the change in assumptions would occur in isolation of one another as some of the assumptions may be correlated. Furthermore, in presenting the sensitivity analysis, the present value of the defined benefit obligation has been calculated using the projected unit credit method at the end of the reporting period, which is the same as that applied in calculating the defined benefit obligation recognized in the statements of financial position.

The methods and types of assumptions used in preparing the sensitivity analysis did not change compared to the previous years.

#### (ii) Asset-liability Matching Strategies

To efficiently manage the retirement plan, the Company ensures that the investment positions are managed in accordance with its asset-liability matching strategy to achieve that long-term investments are in line with the obligations under the retirement scheme. This strategy aims to match the plan assets to the retirement obligations by investing in long-term fixed interest securities (i.e., government or corporate bonds) with maturities that match the benefit payments as they fall due and in the appropriate currency. The Company actively monitors how the duration and the expected yield of the investments are matching the expected cash outflows arising from the retirement obligations.

In view of this, investments are made in reasonably diversified portfolio, such that the failure of any single investment would not have a material impact on the overall level of assets. A large portion of the plan assets as of December 31, 2022 consists of medium-term debt securities. The Company believes that these debt securities offer the best returns over the long term with an acceptable level of risk.

(iii) Funding Arrangements and Expected Contributions

As of December 31, 2022, the plan is underfunded by P3,918,206.

The maturity profile of undiscounted expected benefit payments from the plan as of December 31 are as follows:

		2022		2021		2020
More than one year to five years More than five years	P	6,803,232 2,125,662	Р	6,354,803 1,548,390	Р	3,238,337 1,620,471
	<u>P</u>	8,928,894	<u>p</u>	7,903,193	<u>P</u>	4,858,808

The weighted average duration of the defined benefit obligation at the end of the reporting period is 5.0 years, 3.6 years and 5.6 years in 2022, 2021 and 2020, respectively.

#### **18. CURRENT AND DEFERRED TAXES**

The components of tax expense relating to profit or loss and other comprehensive income follow:

		2022		2021		2020
Reported in profit or loss Current tax expense: Regular corporate income tax (RCIT) at 25% in 2022 and						
2021, and 30% in 2020 Final tax at 20% and 15% Effect of change in income	Р	70,151,757 49,172	Р	46,315,610 25,582	Р	45,465,904 44,947
tax rate			(	3,788,827)		
		70,200,930		42,552,365		45,510,851
Deferred tax income relating to: Origination and reversal of						
temporary differences Effect of change in income	(	5,272,395)	(	3,828,037)	(	1,341,077)
tax rate	(		(	<u>1,519,836</u> 2,308,201)	(	 
	<u>P</u>	64,928,534	<u>P</u>	40,244,164	<u>P</u>	44,169,774

	2022		2021			2020
Reported in other comprehensive loss Deferred tax expense (income) relating to: Origination and reversal of temporary differences Effect of change in income tax rate	(P	19,767)	(P	528,012) <u>43,414</u>	(P	127,243)
	( <u>P</u>	<u> </u>	( <u>P</u>	<u>484,598</u> )	( <u>P</u>	<u> </u>

A reconciliation of tax on pretax profit computed at the applicable statutory rates to tax expense reported in the statements of profit or loss follows:

		2022		2021		2020
Tax on pretax profit at 25% in 2022 and 2021, and 30% in 2020 Adjustment for income	Р	64,225,098	Р	52,468,916	Р	44,169,998
subjected to lower tax rates Effect of change in income tax rate	(	12,293) -	( (	14,319) 2,268,991)	(	22,474)
Tax effects of: Non-deductible expenses IPO expenses charged		715,729		915,781		22,250
against APIC		-	(	10,857,223)		-
Tax expense	<u>P</u>	64,928,534	P	40,244,164	<u>P</u>	44,169,774

Components of the net deferred tax assets as presented in the statement of financial position as of December 31 follow:

	2022		2021	
Unrealized foreign exchange				
loss (gain) – net	Р	5,802,769	(P	9,286)
Unamortized past service cost	(	886,410)		-
Impairment losses on trade and				
other receivables		8,554,260		8,254,288
Post-employment benefit obligation		1,865,961		1,756,775
Right-of-use assets and				
lease liabilities – net		-		42,641
Provision for inventory obsolescence		2,127,883		2,127,883
	D		р	40.470.004
	<u>P</u>	17,464,463	<u>P</u>	12,1/2,301

	Profit or Loss						
	2022		2021			2020	
Unrealized foreign exchange							
loss (gain) – net	( P	5,812,055)	Р	1,046,400	(P	1,037,114)	
Unamortized past service cost	,	886,410		-		-	
Impairment losses on trade and							
other receivables	(	299,972)	(	3,854,310)	(	P110,468)	
Post-employment benefit obligation	Ì	89,419)		30,758	Ì	163,886)	
Right-of-use assets and	,			2			
lease liabilities – net		42,641		43,374	(	29,609)	
Provision for inventory obsolescence				425,577			
Deferred tax income	( <u>P</u>	<u>5,272,395</u> )	( <u>P</u>	<u>2,308,201</u> )	( <u>P</u>	<u>1,341,077</u> )	
		Other	Com	prehensive I	ncon	ne	
		2022		2021		2020	
Post-employment benefit obligation	( <u>P</u>	<u>19,767</u> )	( <u>P</u>	<u>484,598</u> )	( <u>P</u>	127,243)	

Movements in net deferred tax assets for the years ended December 31 presented in profit or loss and other comprehensive income follow:

The Company is subject to the minimum corporate income tax (MCIT), which is computed at 1% in 2022 and 2021 and 2% in 2020 of gross income net of allowable deductions, as defined under the tax regulations, or RCIT, whichever is higher. No MCIT was reported in 2022, 2021 and 2020 as the RCIT was higher than MCIT in those years.

In 2022, 2021 and 2020, the Company claimed itemized deductions in computing for its income tax due.

## **19. RELATED PARTY TRANSACTIONS**

The Company's related parties include its stockholders, related parties under common ownership and key management personnel as described below.

		Amou	unt of Tran	sactions	Outstanding Balances			
	Notes	2022	2021	2020	2022	2021	2020	
Related Parties under								
Common Ownership								
Advances – net	19.1	P 33,051,281	P 9,614,666	Р -	(P30,923,575)	P 9,614,666	Р -	
Distribution income	19.2	28,764,803	15,343,997	15,796,442	-	15,343,997	-	
Sale of medical equipment	19.3	142,731	3,931,709	19,692,052	-	3,958,301	-	
Rent income	19.4	1,460,250	1,460,250	1,460,250	-	1,460,250	-	
Sale of property and								
equipment	19.5	-	50,714,288	-	-	-	-	
Purchases	19.6	-	5,540,099	-	-	( 5,540,099)	-	
Management fee	19.7	12,500,000	12,500,000	10,759,063	-	-	-	
Stockholders								
Cash dividends	20.2	25,444,724	255,000,000	-	-	-	-	
Key Management Personnel								
Compensation	19.8	21,627,540	15,846,743	10,035,240	-	-	-	
Retirement Benefit Plan	19.9	4,920,933	-	-	4,920,000	-	-	

The balances from these transactions are generally payable in cash on demand, unsecured and noninterest bearing. Due to the short duration of the payment to related parties, management considers their carrying amounts to be a reasonable approximation of their fair values. Further, the management believes that such balances of receivables, if there are any, can be collected; hence, not impaired.

# 19.1 Advances to and from Related Party

The Company transferred funds to and from Asya Medika Inc. (AMI), a related party under common ownership, for working capital purposes. These advances are noninterest-bearing, unsecured and have no definite repayment terms. The gross outstanding balance of advances to a related party as of December 31, 2022 amounted to P211,394,103. In 2022, the Company also borrowed funds from AMI amounting to P242,317,678 as the gross outstanding balance of advances from a related party.

Meanwhile, the gross outstanding balance of advances to a related party as of December 31, 2021 amounted to P82,111,949, while the Company's outstanding balances of advances from a related party amounted to P72,497,283. As agreed by both parties, the advances to and from AMI are offset and is presented as Advances from a related party under Trade and Other Payables as of December 31, 2022 and Advances to a related party under Trade and Other Receivables account as of December 31, 2021 in the statements of financial position (see Notes 11 and 6).

# 19.2 Distribution Income

The Company has an agreement with AMI for warehousing and logistics services. In exchange for the warehousing and logistics services, AMI is required to pay distribution fee equivalent to 5% of net sales. Starting June 2021, the distribution fee increased to 10% of net sales.

The distribution of income is presented as part of Other Income under Other Income (Charges) – net in the statements of comprehensive income (see Note 16.1). The outstanding receivables coming from this transaction as of December 31, 2021 is presented as part of Trade receivables is presented as part of Trade receivables under Trade and Other Receivables in the 2021 statement of financial position (see Note 6). There were no outstanding balance arising from this transaction as of December 31, 2022.

# 19.3 Sale of Medical Equipment

The Company has sold various medical equipment to AMI amounting to P142,731, P3,931,709 and P19,692,052 in 2022, 2021 and 2020, respectively. The sales were made at a 5% mark-up on cost. These are presented as part of Revenues in the statements of comprehensive income. The Company's receivable to AMI relating to this sale of medical equipment remained outstanding as of December 31, 2021 (see Note 6). There were no outstanding balances arising from this transaction as of December 31, 2022.

## 19.4 Rent Income

The Company has a lease agreement with AMI for the rental of office with a total rent income amounting to P1,460,250 were recognized in 2022, 2021 and 2020, respectively. The rent income is presented as part of Other Income under Other Income (Charges) – net in the statements of comprehensive income (see Note 16.1). The Company's receivable to AMI relating to these rentals remained outstanding as of December 31, 2021 (see Note 6). There were no outstanding balance as of December 31, 2022.

# 19.5 Sale of Property and Equipment

In 2021, the Company sold a condominium unit to AMI with a total carrying value of P21,819,409. The gain on sale amounted to P28,894,879 and is presented as part of Finance and Other Income under Other Income (Charges) – net in the 2021 statement of comprehensive income (see Notes 9 and 16.1). There are no outstanding receivables from AMI as of December 31, 2021 relating to this transaction.

# 19.6 Purchases

The Company purchases various merchandise items from AMI with similar transaction prices and terms under exact business circumstances with third parties. These transactions are presented as part of net purchases during December 31, 2021 (see Note 15). The outstanding payables from these transactions as of December 31, 2021 are presented as part of Trade payables under Trade and Other Payables account in the 2021 statement of financial position (see Note 11). There were no similar transactions in 2022 and 2020.

# 19.7 Management Fee

The Company entered into a management agreement with a related party under common ownership, whereby the latter shall provide the Company with technical guidance in terms of management of the Company's operation including professional advice on financial, treasury and operational matters that would benefit the Company's current operations, future growth and expansion, and plans strategic financing methods, procedures and practices that would benefit the Company's financial position and assistance on overall activities to help ensure that the Company is within the prescribed limits set by law and its corporate policies. In consideration of these services, the Company pays the latter with management fees based on the amount billed on a monthly basis.

The amount of management fees incurred in 2022, 2021 and 2020 is presented as part of Professional fees under Operating Expenses in the statements of comprehensive income (see Note 15). There were no outstanding balance arising from this transaction as of December 31, 2022.

## 19.8 Key Management Personnel Compensation

The compensation of key management personnel, which is presented as part of Salaries and Wages under operating expenses in the statement of comprehensive income (see Notes 5 and 17), are broken down as follows:

		2022	2021		2020
Salaries and wages 13 <sup>th</sup> month pay Post-employment defined benefit	Р	19,126,683 1,311,188 1,189,669	P 11,449,462 2,207,273 	Р 	8,634,117 733,682 <u>667,441</u>
	<u>P</u>	21,627,540	<u>P 15,846,743</u>	<u>p</u>	10,035,240

There is no outstanding payable relating to compensation as of December 31, 2022 and 2021.

# 19.9 Retirement Benefit Plan

The Company's retirement fund for its post-employment defined benefit plan is administered and managed by a trustee bank. The fair value of the plan asset as of December 31, 2022, disclosed under Note 17.2.

#### 20. EQUITY

#### 20.1 Capital Stock

Capital stock consists of:

	Shares			Amount				
	2022	2021	2020	2022	2021	2020		
Common shares – P0.25 par value Authorized share capital	4,000,000,000	4,000,000,000	400,000 <b>P</b>	• 1,000,000,000	P 1,000,000,000 P	400,000,000		
Issued and outstanding Balance at beginning of year Increase in number of shares	2,750,000,800	400,000	400,000	687,500,200	400,000,000	400,000,000		
as a result of stock split Issued during the year	-	1,599,600,000 1,150,000,800	-	-		-		
	2,750,000,800	2,750,000,800	400,000 <b>P</b>	687,500,200	<u>P 687,500,200</u> P	400,000,000		

On July 16, 2018, the Company amended its Articles of Incorporation to increase its authorized capital stock from P50.0 million divided into 50,000 shares with a par value of P1,000 per share to P400.0 million divided into 400,000 shares with a par value of P1,000 per share. The application for increase in authorized capital stock was approved by the SEC on January 22, 2019.

On July 2, 2021, the Company's BOD approved the increase in authorized capital stock from P400,000,000 divided into 400,000 common shares with par value of P1,000 per share to P1,000,000,000 divided into 4,000,000,000 common shares with par value of P0.25 per share.

In consideration of the increase in the Company's authorized capital stock, the Company received P37,500,000 of additional investment from its stockholders. The Company's application for the increase in authorized capital stock was submitted to SEC on July 14, 2021, and has been approved and certified by SEC on July 27, 2021.

On August 31, 2021, the Company applied for the registration of its 2,750,000,800 common shares with the SEC which was approved on October 12, 2021. On September 13, 2021, the Company applied for listing of the Company's shares on the PSE. The PSE approved the Company's application for the listing of its common shares on October 18, 2021.

On December 7, 2021, the Company, by way of a primary offering (IPO), sold 550,000,000 of its common stock (Offer Share) at an offer price of P2.30 per Offer Share, and generated gross proceeds of P1,265,000,000 from such IPO, net of IPO expenses amounting to P58,076,037. IPO expenses amounting to P43,428,891 and P14,647,146 were charged to APIC and operating expenses, respectively.

As of December 31, 2022 and 2021, the Company's number of shares registered total 2,750,000,800 with par value of P0.25 per share and closed at a price of P0.69 and P1.29, respectively.

On December 28, 2022, the Company reacquired 839,000 common shares from its stockholders for P813,240, which is presented as Treasury Shares in the 2022 statement of financial position. The Company's retained earnings are restricted to the extent of the cost of the treasury shares as of the end of the reporting period.

# 20.2 Retained Earnings

On December 26, 2018, the Company declared cash dividends amounting to P130,000,000 to stockholders from the unappropriated retained earnings. Dividends payable amounting to P4,567,500 from this transaction remained outstanding as of December 31, 2019 and in 2020.

On June 23, 2021, the Company declared cash dividend amounting to P255,000,000 or P637.50 per share to stockholders of record as of June 30, 2021. The cash dividends were paid on August 18, 2021 and November 9, 2021.

On May 24, 2022, the Company declared cash dividends amounting to P16,963,150 or P0.0061 per share in favor of all stockholders of record as of May 24, 2022. The cash dividends were fully paid on June 28, 2022.

On August 17, 2022, the Company declared cash dividend amounting to P8,481,575 or P0.0031 per share in favor of all its stockholders of record date as of September 1, 2022. The cash dividends were paid on September 22, 2022.

# 21. EARNINGS PER SHARE

Earnings per share were computed as follows:

		2022		2021		2020
Net profit for the year Divided by the weighted average number of outstanding	Р	191,971,856	Р	169,631,500	Р	103,063,552
common shares		2,749,993,904	_	1 <u>,895,833,400</u>		<u>1,600,000,000</u>
Basic and diluted earnings per share	<u>P</u>	0.07	P	0.09	<u>P</u>	0.06

The number of weighted average number of outstanding shares for 2020 has been adjusted for the stock split that occurred in 2021 (see Note 20.1).

The Company has no potential dilutive common shares as of December 31, 2022, 2021 and 2020.

# 22. COMMITMENTS AND CONTINGENCIES

The following are the significant commitments and contingencies involving the Company:

# 22.1 Unused Credit Line

The Company has unused credit line amounting to P1,642,030,062 and P2,009,318,657, as of December 31, 2022 and 2021, respectively.

## 22.2 Others

In the normal course of business, the Company makes various commitments and incurs certain contingent liabilities that are not given recognition in the financial statement. As of December 31, 2022, 2021 and 2020, the management believes that losses, if any, that may arise from these commitments and contingencies will not have material effects on the financial statements.

# 23. RISK MANAGEMENT OBJECTIVES AND POLICIES

The Company is exposed to a variety of financial risks in relation to financial instruments. The Company's financial assets and liabilities by category are summarized in Note 24. The main types of risks are market risk, credit risk and liquidity risk.

The Company's risk management, in close cooperation with the BOD, and focuses on actively securing the Company's short-to-medium term cash flows by minimizing the exposure to financial markets.

The Company does not actively engage in the trading of financial assets for speculative purposes nor does it write options. The most significant financial risks to which the Company is exposed to are described below and in the succeeding paragraphs.

# 23.1 Market Risk

The Company is exposed to market risk through its use of financial instruments and specifically to foreign currency risk and interest rate risk, which result from both its operating, investing and financing activities.

(a) Foreign Currency Risk

Most of the Company's transactions are carried out in Philippine pesos, its functional currency. Exposures to currency exchange rates arise from the Company's overseas purchases, which are primarily denominated in U.S. dollars (USD). The liability covering the inventory purchases is covered by Letter of Credits, which are subsequently closed to Philippine peso translations. The Company also holds U.S. dollar-denominated cash in banks.

To mitigate the Company's exposure to foreign currency risk, non-Philippine peso cash flows are monitored.

Foreign currency-denominated cash in banks, translated into Philippine pesos at the closing rate, amounted to P5,219,694 and P6,623,055 as of December 31, 2022 and 2021, respectively. However, the management believes the related foreign currency risk exposure is not significant.

(b) Interest Rate Risk

As of December 31, 2022, 2021 and 2020, the Company is exposed to changes in market interest rates through its cash in banks, which are subject to variable interest rates. However, management believes that the related interest rate risk exposure is not significant. All other financial assets and financial liabilities are either non-interest-bearing or subject to fixed interest rates.

## 23.2 Credit Risk

Credit risk is the risk that a counterparty may fail to discharge an obligation to the Company. The Company is exposed to this risk for various financial instruments arising from selling goods and services to customers and placing deposits with banks.

The Company continuously monitors defaults of customers and other counterparties, identified either individually or by group, and incorporates this information into its credit risk controls. The Company's policy is to deal only with creditworthy counterparties.

	Notes	2022	2021
Cash	5	P 102,717,511	P 930,811,224
Trade and other			
receivables – net	6	1,499,310,383	1,305,099,625
Contract assets	14.2	1,768,036,154	1,195,263,315
Bid and construction bonds	8	3,424,485	3,424,485
Guarantee deposits		2,366,122	2,366,122
Rental and other deposits	8	626,723	489,493
		P3,376,481,378	P3,437,454,264

The maximum credit risk exposure of financial assets is the carrying amount of the financial assets as shown in the statements of financial position or in the detailed analysis provided in the notes to the financial statements, as summarized below.

None of the Company's financial assets are secured by collateral or other credit enhancements, except for cash in banks as described below.

## (a) Cash in Banks

The credit risk for cash is considered negligible since the counterparties are reputable banks with high quality external credit ratings. Cash in banks are insured by the Philippine Deposit Insurance Corporation up to a maximum coverage of P500,000 for every depositor per banking institution.

#### (b) Trade and Other Receivables and Contract Assets

The Company applies simplified approach in measuring ECL which uses a lifetime loss allowance for all Trade and Other Receivables, excluding advances to suppliers and advances subject for liquidation, and Contract Assets. The Company's trade and other receivables are assessed individually or on a per customer basis and the contracts assets are assessed on a per project basis.

To measure the ECL, trade receivables have been grouped based on credit risk characteristics and the days past due (age buckets).

The expected loss rates for trade receivables are based on the payment profiles of sales over a period of 5 years before December 31, 2022, 2021 and 2020 respectively, and the corresponding historical credit losses experienced within such period. The historical loss rates are adjusted to reflect current and forward-looking information on macroeconomic factors affecting the ability of the customers to settle the receivables.

<u>Days past due</u>	Expected loss rate	<u>Gross</u>	carrying amount	La	oss allowance
<u>December 31, 2022</u>					
0-120	0.00%	Р	720,558,402	Р	-
121 - 180	0.00%		126,403,994		-
181 – 365	0.00%		152,020,025		-
Above 365	13.15%		532,319,472		34,217,038
<u>December 31, 2021</u>		<u>P</u>	1,531,301,893	<u>P</u>	34,217,038
0-120	0.00%	Р	784,874,142	Р	-
121 - 180	0.00%		107,006,138		-
181 – 365	0.00%		180,877,069		-
Above 365	12.94%		255,063,580		33,017,152
		<u>p</u>	1,327,820,929	<u>p</u>	33,017,152

On that basis, the loss allowance as of December 31, 2022 and 2021 was determined based on days past due for trade receivables as follows:

With respect to trade receivables from NG amounting to P918,723,559 and P835,307,453 as of December 31, 2022 and 2021, respectively, and contracts assets amounting to P1,768,036,154 and P1,195,263,315 as of December 31, 2022 and 2021, respectively, the Company assessed the ECL based on the latest external credit rating provided by Standard and Poor's (S&P) for the Philippines which evaluates the current and historical information and assesses the potential impact foreseeable future events as basis for the credit ratings. Management used S&P's rating of "BBB", which has an equivalent loss rate of 0.11%, 0.11% and 0.21% as of December 31, 2022, 2021 and 2020, respectively. Such rating resulted to a negligible loss allowance as of December 31, 2022, 2021 and 2020, and therefore no longer recognized.

ECL for advances to a related party are measured and recognized using the liquidity approach. Management determines possible impairment based on the counterparties' ability to repay the receivables upon demand at the reporting date taking into consideration the historical defaults from the counterparties. Management assessed that the outstanding receivables from related parties as of December 31, 2022 and 2021 are recoverable. Since such counterparties are assessed to have a capacity to pay the receivables upon demand and there was no historical default experience noted. Hence, no impairment is necessary as at December 31, 2022 and 2021.

#### (c) Bid and Construction Bonds, Guarantee Deposits, and Rental and Other Deposits

The credit risk for bid and construction bonds, guarantee deposits, and rental and other deposits are considered negligible due to low credit risk and insignificant value of the balance. Guaranty deposits represent deposits arising from car lease contract that will be refunded at the end of the lease term.

## 23.3 Liquidity Risk

The Company manages its liquidity needs by carefully monitoring scheduled debt servicing payments for long-term financial liabilities as well as cash outflows due in a day-to-day business. Liquidity needs are monitored in various time bands, on a day-to-day and week-to-week basis, as well as on the basis of a rolling 30-day projection. Long-term liquidity needs for a six-month and one-year period are identified monthly.

The Company maintains cash to meet its liquidity requirements for up to 60-day periods. Excess cash is invested in time deposits and short-term marketable securities.

As of December 31, 2022 and 2021, the Company's financial liabilities (except lease liabilities – see Note 10.2) have contractual maturities, which are presented below.

	Cu	rrent	Non-c	urrent
	Within	6 to 12	1 to 5	More than
	6 Months	Months	Years	5 Years
<u>December 31, 2022</u>	P 188,377,008 P 188,377,008	P -	р	Р -
Loans and other borrowings		1,485,928,296		-
Trade and other payables		<u>P 1,485,928,296</u>	<u>р</u>	<u>Р</u> -
<u>December 31, 2021</u>	P 508,686,359	P 92,855,168	P 72,185,579	
Loans and other borrowings		1,234,553,254		
Trade and other payables	<u>P 508,686,359</u>	P 1,327,408,422	<u>P 72,185,579</u>	

The contractual maturities presented above reflect the gross cash flows, which may differ from the carrying values of the liabilities at the end of the reporting periods.

## 24. CATEGORIES OF FINANCIAL ASSETS AND FINANCIAL LIABILITIES

## 24.1 Carrying Amounts and Fair Values by Category

The Company's financial assets and financial liabilities carried at amortized cost as presented in the statements of financial position are short-term in nature and are equal to their fair values as at those dates. Because of this, no further comparison of these carrying values and fair values is presented.

See Note 2.4 for the description of the accounting policies for each category of financial instruments including the determination of fair values. A description of the Company's risk management objectives and policies for financial instruments is provided in Note 23.

## 24.2 Offsetting of Financial Assets and Financial Liabilities

Except as discussed in Note 19.1, the Company has not set-off financial instruments in 2022 and 2021 and does not have relevant offsetting arrangements as of the end of the reporting periods. Currently, financial assets and financial liabilities are settled on a gross basis; however, each party to the financial instrument will have the option to settle all such amount on a net basis in the event of default of the other party through approval by both parties' BOD and stockholders.

#### 25. FAIR VALUE MEASUREMENT AND DISCLOSURES

## 25.1 Fair Value Hierarchy

In accordance with PFRS 13, *Fair Value Measurement*, the fair value of financial assets and financial liabilities and non-financial assets, which are measured at fair value on a recurring or non-recurring basis and those assets and liabilities not measured at fair value but for which fair value is disclosed in accordance with other relevant PFRS, are categorized into three levels based on the significance of inputs used to measure the fair value. The fair value hierarchy has the following levels.

- Level 1: quoted prices (unadjusted) in active markets for identical assets or liabilities that an entity can access at the measurement date;
- Level 2: inputs other than quoted prices included within Level 1 that are observable for the asset or liability, either directly (i.e., as prices) or indirectly (i.e., derived from prices); and,
- Level 3: inputs for the asset or liability that are not based on observable market data (unobservable inputs).

The level within which the asset or liability is classified is determined based on the lowest level of significant input to the fair value measurement.

For purposes of determining the market value at Level 1, a market is regarded as active if quoted prices are readily and regularly available from an exchange, dealer, broker, industry group, pricing service, or regulatory agency, and those prices represent actual and regularly occurring market transactions on an arm's length basis.

## 25.2 Financial Instruments Measurement at Fair Value

The Company has no financial assets and financial liabilities measured at fair value as of December 31, 2022 and 2021.

## 25.3 Financial Instruments Measured at Amortized Cost for which Fair Value is Disclosed

The table below and in the succeeding page summarizes the fair value hierarchy of the Company's financial assets and financial liabilities, which are not measured at fair value in the statements of financial position but for which fair value is disclosed.

		Level 1		Level 2	Level 3	Total
December 31, 2022						
Financial assets:						
Cash	Р	102,717,511	Р	-	Р -	P 102,717,511
Trade and other receivables - net		_		-	1,499,310,382	1,499,310,382
Bid and construction bonds		-		-	3,424,485	3,424,485
Guarantee deposits		-		-	2,366,122	2,366,122
Rental and other deposits				-	626,723	626,723
	P	102,717,511	P		<u>P 1,505,727,712</u>	<u>P 1,608,445,223</u>
Financial liabilities:						
Trade and other payables	Р	-	Р	-	P 1,485,928,296	, , ,
Loans and other borrowings		-			181,634,311	181,634,311
	_		_			
	<u>P</u>	-	<u>P</u>	-	<u>P 1,667,562,607</u>	<u>P 1,667,562,607</u>

		Level 1		Level 2	Level 3	Total
December 31, 2021 Financial assets:						
Cash	Р	930,811,224	Р	-	Р -	P 930,811,224
Trade and other receivables - net		-		-	1,305,099,625	1,305,099,625
Bid and construction bonds		-		-	3,424,485	3,424,485
Guarantee deposits		-		-	2,366,122	2,366,122
Rental and other deposits		-		-	489,493	489,493
	<u>p</u>	930,811,224	<u>P</u>		<u>P 1,311,379,725</u>	<u>P 2,242,190,949</u>
Financial liabilities:						
Trade and other payables	Р	-	Р	-	P 1,234,553,254	P 1,234,553,254
Loans and other borrowings				-	647,705,283	647,705,283
	Р	-	Р	-	P 1,882,258,537	P 1,882,258,537

For financial assets and financial liabilities with fair values included in Level 1, management considers that the carrying amounts of those short-term financial instruments approximate their fair values.

#### 26. CAPITAL MANAGEMENT OBJECTIVES, POLICIES AND PROCEDURES

The Company's capital management objectives are to ensure the Company's ability to continue as a going concern and to provide an adequate return to shareholders by pricing products and services commensurate with the level of risk.

The Company monitors capital on the basis of the carrying amount of equity as presented in the statements of financial position. The Company also sets the amount of capital in proportion to its overall financing structure, i.e., equity and financial liabilities. The Company manages the capital structure and adjusts it in the light of changes in economic conditions and the risk characteristics of the underlying assets. To maintain or adjust the capital structure, the Company may adjust the number of dividends paid to shareholders, issue new shares or sell assets to reduce debt.

# 27. SUPPLEMENTARY INFORMATION REQUIRED BY THE BUREAU OF INTERNAL REVENUE

Presented in the succeeding pages is the supplementary information on taxes, duties and license fees paid or accrued during the taxable year, which is required by the BIR under Revenue Regulation (RR) No. 15-2010 and RR No. 34-2020 to disclosed as part of the notes to financial statements. This supplementary information is not a required disclosure under PFRS.

#### 27.1 Requirements Under RR No. 15-2010

The information on taxes, duties and license fees paid or accrued during the taxable year required under RR 15-2010 are as follows:

#### (a) Output VAT

The Company's VATable sales for the taxable year 2022 are as follows:

	Tax Base	Output VAT
VATable sales Sale to Government	P 177,953,040 1,210,465,405	P 21,354,365 145,255,848
	<u>P1,388,418,445</u>	<u>P 166,610,213</u>

The Company has no exempt sales and no zero-rated sale transactions during the year.

The tax base is included as part of Revenues in the 2022 statement of comprehensive income. Furthermore, the tax base is based on the Company's gross receipts for the taxable year, hence, may not be the same amount presented in the 2022 statement of comprehensive income. Deferred output VAT for the year amounted to P191,127,721.

(b) Input VAT

The movements in input VAT in 2022 is summarized below.

Balance at beginning of year	P 79,893,428
Domestic purchase of service	26,887,064
Goods other than for resale or manufacture	91,651,215
Importation of goods other than capital goods	13,086,686
VAT withheld to Government	66,261,984
Applied against output VAT	( <u>174,512,515</u> )

Balance at end of year

# <u>P103,267,862</u>

The outstanding net input VAT amounting to P103,267,862 as of December 31, 2022 is presented as part of Prepayments and Other Assets in the 2022 statement of financial position.

(c) Taxes on Importation

In 2022, the total landed cost of the Company's imported inventory for use in business amounted to P3,793,097. This includes customs duties and tariff fees totaling P2,021,835.

(d) Excise Tax

The Company did not have any transaction in 2022 which is subject to excise tax.

(e) Documentary Stamp Tax

The Company incurred documentary stamp tax in 2022 broken down as follows:

Others1	<u>98,879</u>
	<u></u>

#### (f) Taxes and Licenses

The details of Taxes and Licenses account is broken down as follows:

Permits and licenses	Р	8,781,282
Documentary stamp tax		2,328,198
Real estate tax		1,338,393
IPO-related fees		397,320
Registration fee		230,907
Insurance		14,126
Others		1,633,044
	_	
	<u>P</u>	<u>14,723,270</u>

#### (g) Withholding Taxes

The details of total withholding taxes for the year ended December 31, 2022 are shown below.

Expanded Compensation and employee benefits	Р	12,016,193 6,781,571
	<u>P</u>	18,797,764

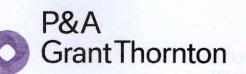
The Company has no income payments subject to final withholding tax in 2022.

(b) Deficiency Tax Assessments and Tax Cases

As of December 31, 2022, the Company has no final deficiency tax assessment from the BIR nor does it have tax cases outstanding or pending in courts or bodies outside the BIR in any of the open taxable years.

# 27.2 Requirements Under RR No. 34-2020

RR No. 34-2020 prescribes the guidelines and procedures on the submission of BIR Form No. 1709, transfer pricing documentation and other supporting documents for related party transactions. The Company is not covered by these requirements as the Company did not fall in any of the categories identified under Section 2 of RR No. 34-2020.





Report of Independent Auditors to Accompany Supplementary Information Required by the Securities and Exchange Commission Filed Separately from the Basic Financial Statements Punongbayan & Araullo 20th Floor, Tower 1 The Enterprise Center 6766 Ayala Avenue 1200 Makati City Philippines

T +63 2 8988 2288

The Board of Directors Medilines Distributors Incorporated 3<sup>rd</sup> floor, Vistamall Hub, C.V. Starr Avenue Pamplona Dos, Las Piñas City



We have audited, in accordance with Philippine Standards on Auditing, the financial statements of Medilines Distributors Incorporated (the Company) for the year ended December 31, 2022, on which we have rendered our report dated April 24, 2023. Our audit was made for the purpose of forming an opinion on the basic financial statements taken as a whole. The applicable supplementary information (see List of Supplementary Information) is presented for purposes of additional analysis in compliance with the requirements of the Revised Securities Regulation Code Rule 68 and is not a required part of the basic financial statements prepared in accordance with Philippine Financial Reporting Standards. Such supplementary information has been subjected to the auditing procedures applied in the audit of the basic financial statements and, in our opinion, is fairly stated in all material respects in relation to the basic financial statements taken as a whole.

#### **PUNONGBAYAN & ARAULLO**

By: James Joseph Benjamin J. Araullo Partner

> CPA Reg. No. 0111202 TIN 212-755-957 PTR No. 9566625, January 3, 2023, Makati City SEC Group A Accreditation Partner - No. 111202-SEC (until financial period 2026) Firm - No. 0002 (until Dec. 31, 2024) BIR AN 08-002511-039-2021 (until Nov. 9, 2024) Firm's BOA/PRC Cert. of Reg. No. 0002 (until Aug. 27, 2024)

April 24, 2023

Punongbayan & Araullo (P&A) is the Philippine member firm of Grant Thornton International Ltd.

grantthornton.com.ph

Certified Public Accountants

### MEDILINES DISTRIBUTORS INCORPORATED LIST OF SUPPLEMENTARY INFORMATION DECEMBER 31, 2022

Schedule	Content	Page No
chedules	Required under Annex 68-J of the Revised Securities Regulation Code Rule 68	
А	Financial Assets	N/A
в	Amounts Receivable from Directors, Officers, Employees, Related Parties	
	and Principal Stockholders (Other than Related Parties)	1
С	Amounts Receivable from Related Parties which are Eliminated	
	during the Consolidation of Financial Statements	N/A
D	Long-Term Debt	2
Е	Indebtedness to Related Parties	3
F	Guarantees of Securities of Other Issuers	N/A
G	Capital Stock	4
thers Requ	uired Information	
	Reconciliation of Retained Earnings Available for Dividend Declaration	5
	Map Showing the Relationships Between and Among Companies in the Group	N/A
	Financial Soundness Indicators	D Con 6
	2 8 APR 2	2023 OUTH NCR
	ANNA MARIE B. MONTECI	(10 o
	RCO CODE: 006498	INITIAL:

# 

#### MEDILINES DISTRIBUTORS INCORPORATED

SCHEDULE B - AMOUNTS RECEIVABLE FROM DIRECTORS, OFFICERS, EMPLOYEES, RELATED PARTIES AND PRINCIPAL STOCKHOLDERS (OTHER THAN RELATED PARTIES) DECEMBER 31, 2022

(Amounts in Philippine Pesos)

Name and Designation of Debtor	Balance at Beginning of			Additions		Deductions								Ending Balance				T	
Avanie and Designation of Debior		the Year	8	nounts Granted	Az	mounts Collected	Amo	unts Set-off	Amo	unts Written-off	Amo	unts Assigned		Current		Not Current	Bala	ance at End of the Yea	
Asya Medika, Inc. Trade receivables Advances to related party - net Advances from a related party - net Advances to employees	P	20,762,548 9,614,666 - 1,390,376	р (	40,538,241 ) 1,247,574	( P	20,762,548) - (	(P	- 9,614,666 ) 9,614,666 -	P		P		р (	- - 30,923,575 ) 2,637,950	P	-	 Р (	30,923,575 ) 2,637,950	
TOTAL	Р	31,767,590	( <u>Pp</u>	39,290,667)	) ( <u>P</u>	20,762,548)	P	-	Р	<b>1</b>	P	-	( P	28,285,625 )	P		( P	28 285 625	

RCC	RR8-I	3
COL	~	R
in E	00	EC
NNA MARIE B. MONTE RCO CODE: 006498	APR	ECEIV
ECILLO IN	2023	VED V
No.	THNC	

# 

#### MEDILINES DISTRIBUTORS INCORPORATED SCHEDULE D - LONG TERM DEBT DECEMBER 31, 2022

(Amounts in Philippine Pesos)

Title of issue and type of obligation	autho	mount orized by lenture	caption"( long-term	t shown under Current portion of debt" in related ance sheet	caption"	ount shown under Long-Term Debt" in ted balance sheet	Interest Rate	Maturity Date
Notes Payable								
BPI Century Tokyo	<u>P</u>	1,634,310	Р	1,634,310	P	<u>2</u> 0	5.25%	March 2023 and June 2023
		1,634,310		1,634,310				4 Q
Long-term loans and other borrowings	Р	1,634,310	P	1,634,310	Р	<u></u>		



#### MEDILINES DISTRIBUTORS INCORPORATED SCHEDULE E - INDEBTEDNESS TO RELATED PARTIES DECEMBER 31, 2022 (Amounts in Philippine Pesos)

Name of Related Party	B Begin	Balance at End of Year			
Asya Medika, Inc.					
Trade payables	Р	5,540,099	Р	-	
Advances from related parties		-	1.1	30,923,575	
		5,540,099		30,923,575	



#### MEDILINES DISTRIBUTORS INCORPORATED SCHEDULE G - CAPITAL STOCK DECEMBER 31, 2022

Title of Issue	Number of Shares	Number of Shares Issued and	Number of Shares Reserved for Options,	Number of Shares Held by					
	Authorized	Outstanding	Warrants, Conversion and Other Rights	Related Parties	Directors, Officers and Employees	Others			
Common shares – P0.25 par value	4,000,000,000	2,749,161,800		600,000,000	1,325,000,800	824,161,00			

International Control of the second state o

(Priden) University Case, p. 199 Transferdier

Stappeda Rei Statterick heines protein State for Allehand Discharter of Oceanies and State



#### MEDILINES DISTRIBUTORS INCORPORATED

3rd floor, Vistamall Hub, C.V. Starr Avenue, Pamplona Dos, Las Piñas City Reconciliation of Retained Earnings Available for Dividend Declaration For the year ended December 31, 2022

Prior Year's Outstanding Reconciling Items         Deferred tax asset – gross         Net Profit per Audited Financial Statements         P         11,427,21         Net Profit per Audited Financial Statements         P         191,971,856         Deferred tax income related to deferred tax assets         Deferred tax income related to deferred tax assets	Dividend Declarations During the Year Treasury Shares			(	25,444,725 ) 813,240 )
Prior Year's Outstanding Reconciling Items       0<	recognized in profit or loss during the year	(	5,272,395		186,699,461
Prior Year's Outstanding Reconciling Items Deferred tax asset – gross (11,427,21	Less: Non-actual/Unrealized Income	Р	191,971,856		
	Deferred tax asset – gross			(	11,427,214
	Unappropriated Retained Earnings Available at January 1, 2022			Р	171,441,619



## MEDILINES DISTRIBUTORS INCORPORATED DECEMBER 31, 2022 AND 2021

BUREAU OF INTERNAL PEVENILE


/ED

Ua)

	DECEMBER 31, 2022 AN (Amounts in Philippine I		RECEIVE	and the second se
	December 31	1, 2022	2 8 APR 2 December 31,	023 2021
Current Ratio			ANNA MARIE B. MONTECI	10
Total Current Assets	3,822,968,917		RCO CODE: 006498	INITIAL:
Total Current Liabilities	1,915,702,820	2.00	1,968,884,293	1.94
4 · 1 / T				
Acid Test Ratio				
Total Quick Assets (Total Current Assets less Contract assets, Inventories - net and Prepayments				
and other current assets	1,868,887,359	0.98	2,408,117,948	1.22
Total Current Liabilities	1,915,702,820		1,968,884,293	
Solveney Paris				
Solvency Ratio Net Profit + Non-cash Expenses	202 725 497		100 104 040	
Total Liabilities		0.11	198,124,248 2,045,094,953	0.10
	-,,		2,010,001,000	
Debt-to-equity Ratio				
Total Liabilities	1,919,621,026	0.91	2,045,094,953	1.05
Total Equity	2,106,432,260		1,940,777,668	
Asset-to-equity Ratio				
Total Assets	4,026,053,286	1.01	3,985,872,621	
Total Equity	2,106,432,260	1.91	1,940,777,668	2.05
Barris Barris				
Interest Rate Coverage Ratio				
Earnings Before Interest, Taxes, Depreciation and Amortization (EBITDA)	775 ((2 0/1	29.93	0/7 /10 070	5.64
Interest Expense	<u>275,663,861</u>	-///0	267,419,978 47,402,126	5.04
			,,	
Return on Equity	255.7 201.452.00			
Net Profit Total Equity	191,971,856	9.11%	169,631,500	8.74%
Total Equity	2,106,432,260		1,940,777,668	
Return on Assets				
Net Profit	191,971,856	4.77%	169,631,500	4.26%
Total Assets	4,026,053,286	4.1170	3,985,872,621	4.2070
Net Profit Margin				
Net Profit	191,971,856		169,631,500	
Total Revenues	1,964,800,406	9.77%	1,585,028,417	10.70%
Book Value Per Share Total Equity	2 102 410 020		1 0 10 777 446	
Number of Shares Outstanding	2,106,432,260 2,749,161,800	0.77	1,940,777,668 2,750,000,800	0.71
a constant of the second se	-,,101,000		a, 1 30, 000, 000	
Earnings Per Share				
Net Profit	191,971,856	0.07	169,631,500	0.09
Weighted Average Number of Shares Outstanding	2,749,993,904		1,895,833,400	50 50
ross Profit Ratio				
Gross Profit	383,326,111		332,160,990	
Total Revenues	1,964,800,406	19.51%	1,585,028,417	20.96%
BITDA Margin	ARE 274 474			
EBITDA Total Revenues	275,663,861	14.03%	267,419,978	16.87%
1 otal Revenues	1,964,800,406		1,585,028,417	
let Profit Ratio				
Net Profit	191,971,856	0.10	169,631,500	0.11

## **COVER SHEET**

SEC Registration Number													
С	S	2	0	0	2	5	1	0	6	4			



Note: In case of death, resignation or cessation of office of the officer designated as contact person, such incident shall be reported to the Commission within thirty (30) calendar days from the occurrence thereof with information and complete contact details of the new contact person designa

#### SECURITIES AND EXCHANGE COMMISSION SEC FORM 17-Q

#### ANNUAL REPORT PURSUANT TO SECTION 17 OF THE SECURITIES REGULATION CODE AND SECTION 141 OF CORPORATION CODE OF THE PHILIPPINES

- 1. For the quarterly period ended March 31, 2023
- 2. SEC Identification No. CS200251064
- 3. BIR Tax Identification No. 219075614000
- 4. Exact name of the registrant as specified in its charter MEDILINES DISTRIBUTORS INCORPORATED
- 5. **Philippines** Province, Country or other jurisdiction of Incorporation or organization

6.

\_(SEC use only) Industry Classification code:

#### 7. 3rd Floor, Vistamall Hub, C.V. Starr Ave., Pamplona Dos, Las Piñas, City, 1740

Address of principal office

- 8. (+632)7747-1076/(+632)8519-2012 Registrant's telephone number, including area code
- 9. Not Applicable Former name, former address, and former fiscal year, if changed since last year
- 10. Securities registered pursuant to Section 4 and 8 of the RSA

Title of Each Class	Number of Shares of Common Stock and
Outstanding	Amount of Debt Outstanding
Common Shares	2,750,000,800

11. Are any or all of these securities listed on the Philippine Stock Exchange?

Yes [x] No [ ]

- 12. Check weather the registrant:
  - Has filed all reports to be filed by Section 11 of the Revised Securities Act (RSA) and RSA Rule a. 11(a)-1 thereunder and Sections 26 and 141 of the Corporation Code of the Philippines during the preceding 12 months (or for such shorter period that the registrant was required to file such reports): Yes [x] No [ ]
  - b. Has been subject to such filing requirements for the past 90 days Yes [x] No [ ]
- 13. State the aggregate market value of the voting stock held by non-affiliates of the registrant The aggregate market value as of the voting stock held by non-affiliates is about Php1.06 billion, based on the stock price of Medilines Distributors Incorporated as of 31 December 2021.

Postal Code

## **MEDILINES DISTRIBUTORS INCORPORATED** Unaudited Statements of Financial Position (in Philippine Peso)

			31-N	/lar				81-Dec	
	Notes	. <u> </u>	2023		2022		2022		2021
ASSETS									
CURREN'T ASSETS									
Cash	5	Р	247,342,173	Р	70,464,459	Р	102,717,511	Р	930,811,224
Trade and other receivables - net	6		1,660,595,516		1,707,682,251		1,766,169,848		1,477,306,724
Contract assets	14		1,720,902,700		1,102,181,251		1,768,036,154		1,195,263,315
Inventories - net	7		113,409,987		158,927,256		76,924,962		120,421,869
Prepayments and other current assets	8		135,813,647		110,698,424		109,120,442		90,917,073
Total Current Assets			3,878,064,023		3,149,953,640		3,822,968,917		3,814,720,205
NON-CURRENT ASSETS									
Property, plant and equipment - net	9		181,399,314		154,734,681		183,253,784		155,442,563
Deferred tax assets - net	18		17,464,463		1,171,430		17,464,463		12,172,301
Guarantee deposits			2,366,122		2,366,122		2,366,122		2,366,122
Right-of-use asset - net	10		-		12,172,301		-		1,171,430
Total Non-current Assets			201,229,899		170,444,534		203,084,369		171,152,416
TOTAL ASSETS		<u>P</u>	4,079,293,922	Р	3,320,398,174	Р	4,026,053,286	Р	3,985,872,621
LIABILITIES AND EQUITY									
CURRENT LIABILITIES									
Trade and other payables	11	Р	1,752,314,773	Р	1,312,104,644	Р	1,702,808,390	Р	1,367,946,585
Loans and other borrowings	12		180,536,097		-		181,634,310		578,521,722
Lease liability	10		-		654,105		-		1,341,992
Contract liabilities	14		-		21,073,994		-		21,073,994
Income tax payable			31,260,120		4,383,680		31,260,120		
Total Current Liabilities			1,964,110,990		1,338,216,423		1,915,702,820		1,968,884,293
NON-CURRENT LIABILITIES									
Loans and other borrowings	12		-		5,906,316		-		69,183,561
Retirement benefit obligation	17		3,918,206				3,918,206		7,027,099
Total Non-current Liabilities			3,918,206		12,933,415		3,918,206		76,210,660
Total Liabilities			1,968,029,196		1,351,149,838		1,919,621,026		2,045,094,953
EQUITY									
Capital stock	20		687,500,200		687,500,200		687,500,200		687,500,200
Treasury shares	20	(	1,651,240)		1,084,071,109	(	813,240)		-
Additional paid-in capital	20		1,084,071,109		197,677,027		1,084,071,109		1,084,071,109
Revaluation reserves	17	(	2,294,559)			(	2,294,559)	(	2,235,260)
Retained earnings	20		343,639,216		-		337,968,750		171,441,619
Total Equity			2,111,264,726		1,969,248,336		2,106,432,260		1,940,777,668
TOTAL LIABILITIES AND EQUITY		Р	4,079,293,922	Р	3,320,398,174	Р	4,026,053,286	Р	3,985,872,621

## MEDILINES DISTRIBUTORS INCORPORATED

## Unaudited Statements of Comprehensive Income (in Philippine Peso)

	<b>r</b>		or the Three Mont	``			For the Years I	Ended	Dec 31		
	Notes		2023		2022		2022		2021		2020
REVENUES	14, 19	Р	95,163,431	Р	259,863,677	Р	1,964,800,406	Р	1,585,028,417	Р	1,466,659,212
DIRECT COSTS	15		62,308,044		191,910,142		1,581,474,295		1,252,867,427	<u> </u>	1,222,987,488
GROSS PROFIT			32,855,387		67,953,534		383,326,111		332,160,990		243,671,724
<b>OPERATING EXPENSES</b> General and administrative expenses Expected credit losses	15 6		29,067,199 450,001 29,517,200		31,038,238 - 31,038,238		123,602,114 1,199,886 124,802,000	_	107,773,710 18,350,560 126,124,270	_	81,386,226 368,225 81,754,451
OPERATING PROFIT			3,338,187		36,915,297		258,524,111		206,036,720		161,917,273
OTHER INCOME (CHARGES) - Net	16		3,188,353		1,045,594	(	1,623,721)	_	3,838,944	(	14,683,947)
PROFIT BEFORE TAX			6,526,540		37,960,890		256,900,390		209,875,664		147,233,326
TAX EXPENSE	18		856,074		9,490,223		64,928,534	_	40,244,164	_	44,169,774
NET PROFIT			5,670,466		28,470,668		191,971,856	_	169,631,500		103,063,552
OTHER COMPREHENSIVE LOSS Item that will not be reclassified to profit or los Remeasurement loss on post-employment	55										
defined benefit obligation	17		-		-	(	79,066)	(	2,112,049)	(	424,142)
Tax income	18		-		-	(	<u> </u>	(	484,598 1,627,451)	(	<u>127,243</u> <u>296,899</u> )
TOTAL COMPREHENSIVE INCOME		Р	5,670,466	P	28,470,668	Р	191,912,557	Р	168,004,049	р	102,766,653

## MEDILINES DISTRIBUTORS INCORPORATED Unaudited Statements of Changes in Equity (in Philippine Peso)

	Capital Stock (see Note :		Additi Paid in ( (see No	Capital		Treasury Shares (see Note 20)		Revaluation Reserves (see Note 17)		nined Earnings see Note 20)		Total
Balance at January 1, 2023 Reacquisition of shares Cash dividends	P 687, - -	500,200 P	• 1,( - -	084,071,109	( 12 (	813,240 ) 838,000 )	( P	2,294,559)	Р	337,968,750	Р (	2,106,432,260 838,000)
Total comprehensive income (loss) for Quarter 1 202.			-			-		-		5,670,466		5,670,466
Balance at March 31, 2023	<u>P 687,</u>	500,200 <u>P</u>	<u> </u>	,084,071,109	( <u>P</u>	1,651,240)	( <u>P</u>	2,294,559)	Р	343,639,216	Р	2,111,264,726
Balance at January 1, 2022 Reacquisition of shares	P 687, -	500,200 P	• 1,( -	084,071,109	Р (	- 813,240)	( P	2,235,260)	р	171,441,619 -	Р (	1,940,777,668 813,240)
Cash dividends Total comprehensive income (loss) for the year	-		-			-	(	- 59,299)	(	25,444,725) 191,971,856	(	25,444,725) 191,912,557
Balance at March 31, 2022	<u>P 687,</u>	500,200 <u>P</u>	<u> </u>	,084,071,109	( <u>P</u>	813,240)	( <u>P</u>	2,294,559)	Р	337,968,750	Р	2,106,432,260
Balance at January 1, 2022 Issuance of shares Cash dividends Total comprehensive income (loss) for the year	,	000,000 P 500,200		084,071,109	Р	- - -	( P (	607,809) - - 1,627,451)	Р (	256,810,119 - 255,000,000 ) 169,631,500	Р (	656,202,310 1,371,571,309 255,000,000 ) 168,004,049
Balance at December 31, 2022	<u>P</u> 687,	500,200 <u>P</u>	. 1,0	084,071,109	<u>P</u>	-	( <u>P</u>	2,235,260)	Р	171,441,619	Р	1,940,777,668
Balance at January 1, 2021 Total comprehensive income (loss) for the year	P 400,	000,000 P			Р	-	( P (	310,910 ) 296,899 )	Р 	153,746,567 103,063,552	Р	553,435,657 102,766,653
Balance at December 31, 2021	<u>P</u> 400,	000,000 P			Р	-	( <u>P</u>	607,809)	Р	256,810,119	Р	656,202,310

## **MEDILINES DISTRIBUTORS INCORPORATED** Unaudited Statements of Cash Flows (in Philippine Peso)

		For th	he Three Months	Ended March 31		For the Years End	led De	cember 31
-	Notes		2023	2022		2022		2021
CASH FLOWS FROM OPERATING ACTIVITES		_			-		-	
Profit before tax		Р	6,526,540	P 37,960,890	Р	256,900,390	Р	209,875,664
Adjustments for:		,	4 455 505 \			22 828 782	,	27.4.42
Unrealized foreign exchange losses (gains) - net		(	4,455,785)	-		22,828,782	(	37,142)
Depreciation and amortization	9,10		2,554,191	-		9,553,745		10,142,188
Interest expense	10, 12		3,070,463	3,880,868		9,209,726		47,402,126
Provision for expected credit losses	6	,	450,001	2,139,095	,	1,199,886	,	18,350,560
Interest income	5	(	28,522)		(	245,858)	(	159,603)
Gain on sale of property and quipment	9		-		(	240,290)	(	28,894,879)
Loss on lease modification	10			3,433,169				1,166,872
Operating profit before working capital changes			8,116,888	47,414,022		299,206,381		257,845,786
Decrease (increase) in trade and other receivables			105,124,331	( 237,964,728)	(	290,063,010)		124,736,005
Increase in contract assets			47,133,454	93,082,065	(	572,772,839)	(	233,675,744)
Decrease (increase) in inventories		(	36,485,025)	( 38,505,387)		43,496,907		111,790,071
Increase in prepayments and other current assets		(	26,693,205)	( 19,781,349)	(	18,203,369)	(	63,167,761)
Increase in trade and other payables			53,962,168	( 55,841,942)		311,613,588		200,084,466
Increase (decrease) in contract liabilities			-	-	(	21,073,994)		17,468,265
Increase (decrease) in post-employment defined benefit obligation			-	_	(	3,187,959)		571,932
Cash generated from (used in) operations			151,158,611	( 211,597,319)	(	250,984,295)		415,653,020
Income taxes paid		(	856,074)	( 4,383,680)	(	38,891,637)	(	79,815,614)
Interest paid		Ì	3,070,463)	( 3,880,868)	Ì	9,195,718)	(	47,224,754)
Interest received			28,522	3,433,169		196,686	_	134,022
Net Cash From (Used In) Operating Activities			147,260,596	(	(	298,874,964)		288,746,674
CASH FLOWS FROM INVESTING ACTIVITIES								
Acquisitions of property and equipment	9	(	699,721)		(	36,468,240)	(	18,896,812)
Proceeds from sale of property and equipment	9		-	( 1,431,213)		514,994		50,714,288
Payment of refundable deposits			-			-	(	349,300)
Net Cash From (Used In) Investing Activities		(	699,721)	(	(	35,953,246)		31,468,176
CASH FLOWS FROM FINANCING ACTIVITIES								
Repayments of interest-bearing loans and borrowings	12, 13	(	1,098,213)		(	943,863,531)	(	1,651,477,782)
Proceeds from interest-bearing loans and borrowings	12, 13	`	- , ,	( 641,798,966)	(	477,792,558	(	1,088,492,536
Cash dividends paid	13, 20		-	( , , , ,	(	25,444,725)	(	255,000,000)
Payments of lease liability	10, 13		-	( 687,887)	(	1,356,000)	(	5,476,731)
Purchase of treasury shares	13, 20	(	838,000)	-	(	813,240)	`	-
Net proceeds from issuance of share capital	20	` <u> </u>					_	1,371,571,309
Net Cash From (Used In) Financing Activities		(	1,936,213)	(	(	493,684,938)		548,109,332
Effect of Exchange Rate Changes on Cash			-			419,435		37,142
NET INCREASE (DECREASE) IN CASH			144,624,662	( 860,346,765)	(	828,093,713)		868,361,324
CASH AT BEGINNING OF YEAR			102,717,511	930,811,224	_	930,811,224		62,449,900
CASH AT END OF YEAR		Р	247,342,173	P 70,464,459	P	102,717,511	Р	930,811,224

## MEDILINES DISTRIBUTORS INCORPORATED NOTES TO FINANCIAL STATEMENTS MARCH 31, 2023 and DECEMBER 31, 2022 (Amounts in Philippine Pesos)

## 1. GENERAL INFORMATION

## 1.1 Corporate Information

Medilines Distributors Incorporated (the Company) was incorporated in the Philippines and registered with the Securities and Exchange Commission (SEC) on July 12, 2002. The Company's primary purpose is to establish, conduct and maintain business of trading and/or distribution by purchasing, acquiring, importing, marketing, trading, distributing, selling, exporting or otherwise do business in all kinds of goods, products, merchandise, medicines, supplies, compounds, machinery, equipment, apparatus, appliances, instruments, or other lawful objects of radiological, scientific, therapeutic, cosmetic, general and miscellaneous purposes and engage in such activities as to accomplish the same including to act as representative or agent, upon consignment or indents orders in any other representative capacity or be under distributorship or other arrangement for natural and juridical persons and entities, whether domestic or foreign.

The Company's shares were listed in the Philippine Stock Exchange (PSE) on December 7, 2021 and were traded under the ticker MEDIC (see Note 20.1).

The registered office of the Company, which is also its principal place of business, is located at 3<sup>rd</sup> floor, Vistamall Hub, C.V. Starr Avenue, Pamplona Dos, Las Piñas City. The Company also has its warehouse facility, which is located at 54 E Rodriguez Jr. Ave., Backing F. Pike St., Bagong Ilog, Pasig City.

## 1.2 Continuing Impact of COVID-19 Pandemic on Company's Business

In December 2019, a novel strain of coronavirus, COVID-19, was reported to have surfaced in China. The World health Organization has declared the outbreak as a public health emergency of international concern. The COVID-19 pandemic started to become widespread in the Philippines in early March 2020. This caused government to declare a state of public health emergency in the country followed by the implementation of enhanced quarantine and social distancing measures and restrictions within the Luzon area with other cities and provinces in the country. These measures taken by the government to contain the virus have affected the economic conditions and the Company's business operations.

In 2022 and 2021, the following are the impact of the COVID-19 pandemic to the Company's business:

- Price increase and shortage of stocks for COVID-19-related diagnostic equipment such as mobile x-rays, among others;
- Increase in shipment charges and fluctuations in delivery schedule depending on varying countries' protocols;

- Delays in collection resulting from delays in project implementation and project installations due to on-site work suspensions implemented by the Inter-agency Task Force for the Management of Emerging Infectious Diseases;
- Decline in marketing and other operational costs due to the adaptations of flexible working arrangements such as work-from-home option for office-based personnel;
- Disruption on the supply chain of materials, facilities and other products which in turn caused delays in imports through the effect of travel restrictions, quarantines, closure of factories and facilities; and,
- Increase in the volatility or cause disruption of global financial markets and affected the Company's capabilities of accessing funding resources on favorable or acceptable terms.

In response to these matters, the Company has taken the following actions:

- Continuous coordination with principal partners and suppliers in order to support the government's initiative to enhance the country's healthcare facilities.
- Negotiations and volume commitment with principals to secure stocks allocation.
- Payment collection as the primary focus of Company efforts, with sales only secondary.
- Cost-cutting measures to preserve cash, including priority payments of high interest debt, negotiation of payment terms with suppliers, consolidation of deliveries to reduce shipping charges, among others.
- Utilization of Sales Force Efficiency Software Program and other web-based medium to enhance internal communication and coordination, and to conduct virtual product training.

As a result of the measures in place to adapt to and address pandemic-related issues in 2022, the Company continued to see stable operations and increasingly positive results as the economy recovers. Overall net impact is an increase in net profit of 13% compared to that of 2021.

Management will continue to take actions to continually improve the operations as the need arises. Based on the foregoing improvements, management projects that the Company would continue to report positive results of operations and would remain liquid to meet current obligations as they fall due. Accordingly, management has not determined material uncertainty that may cast significant doubt on the Company's ability to continue as a going concern due to the effects of the pandemic.

#### 2. SUMMARY OF SIGNIFICANT ACCOUNTING POLICIES

The significant accounting policies that have been used in the preparation of these financial statements are summarized below and in the succeeding pages. These policies have been consistently applied to all the years presented, unless otherwise stated.

### 2.1 Basis of Preparation of Financial Statements

#### (a) Statement of Compliance with Philippine Financial Reporting Standards

The financial statements of the Company have been prepared in accordance with Philippine Financial Reporting Standards (PFRS). PFRS are adopted by the Financial Reporting Standards Council (FRSC) from the pronouncements issued by the International Accounting Standards Board and approved by the Philippine Board of Accountancy.

The financial statements have been prepared using the measurement bases specified by PFRS for each type of asset, liability, income and expense. The measurement bases are more fully described in the accounting policies that follow.

#### (b) Presentation of Financial Statements

The financial statements are presented in accordance with Philippine Accounting Standard (PAS) 1, *Presentation of Financial Statements*. The Company presents all items of income and expenses in a single statement of comprehensive income.

The Company presents a third statement of financial position as of the beginning of the preceding period when it applies an accounting policy retrospectively, or makes a retrospective restatement or reclassification of items that has a material effect on the information in the statement of financial position at the beginning of the preceding period. The related notes to the third statement of financial position are not required to be disclosed.

#### (c) Functional and Presentation Currency

These financial statements are presented in Philippine pesos, the Company's functional and presentation currency, and all values represent absolute amounts except when otherwise indicated.

Items included in the financial statements of the Company are measured using its functional currency. Functional currency is the currency of the primary economic environment in which the Company operates.

#### 2.2 Adoption of Amended PFRS

#### (a) Effective in 2022 that are Relevant to the Company

The Company adopted for the first time the following amendments and annual improvements to PFRS, which are mandatorily effective for annual periods beginning on or after January 1, 2022:

PAS 16 (Amendments) :	Property, Plant and Equipment – Proceeds Before Intended Use
PAS 37 (Amendments) :	Provisions, Contingent Liabilities and Contingent Assets – Onerous Contracts – Cost of Fulfilling a Contract
Annual Improvements to	
PFRS (2018-2020 Cycle)	
PFRS 9 (Amendments) :	Financial Instruments – Fees in the '10 percent' Test for Derecognition of Liabilities
PFRS 16 (Amendments):	Leases – Lease Incentives

Discussed below and in the succeeding page is the relevant information about these pronouncements.

- (i) PAS 16 (Amendments), Property, Plant and Equipment Proceeds Before Intended Use. The amendments prohibit deducting from the cost of an item of property, plant and equipment any proceeds from selling items produced while bringing that asset to the location and condition necessary for it to be capable of operating in the manner intended by management. Instead, an entity recognizes the proceeds from selling such items, and the cost of producing those items, in profit or loss. The application of these amendments had no significant impact on the Company's financial statements as there were no sales of such items produced by property, plant and equipment made before being available for use on or after the beginning of the earliest period presented.
- (ii) PAS 37 (Amendments), Provisions, Contingent Liabilities and Contingent Assets – Onerous Contracts – Cost of Fulfilling a Contract. The amendments specify that when assessing whether a contract is onerous or loss-making, an entity needs to include costs that relate directly to a contract to provide goods or services. Costs that relate directly to a contract include both incremental costs of fulfilling that contract (e.g., direct labor and materials) or an allocation of other costs that relate directly to fulfilling contracts e.g., the allocation of the depreciation charge for an item of property, plant and equipment used in fulfilling the contract). The amendments resulted in a revision in the Company's policy to include both incremental costs and an allocation of other costs when determining whether a contract was onerous. The amendments apply prospectively to contracts existing at the date when the amendments are first applied. Management assessed that there is no significant impact on the Company's financial statements as a result of the change since none of the existing contracts as of January 1, 2022 would be identified as onerous after applying the amendments.

- (iii) Annual Improvements to PFRS 2018-2020 Cycle. Among the improvements, the following amendments which do not have significant impact and which are effective from January 1, 2022, are relevant to the Company's financial statements:
  - PFRS 9 (Amendments), *Financial Instruments Fees in the '10 per cent' Test for Derecognition of Liabilities.* The amendments clarify the fees that an entity includes when assessing whether the terms of a new or modified financial liability are substantially different from the terms of the original financial liability. These fees include only those paid or received between the borrower and the lender, including fees paid or received by either the borrower or lender on the other's behalf.
  - Illustrative Examples Accompanying PFRS 16, *Leases Lease Incentives*. The amendments remove potential for confusion regarding lease incentives by deleting from Illustrative Example 13 the reimbursement relating to leasehold improvements as it had not been explained clearly enough as to whether the reimbursement would meet the definition of a lease incentive in accordance with PFRS 16.
- (b) Effective in 2022 that is not Relevant to the Company

Among the amendments and annual improvements to PFRS which are mandatorily effective for annual periods beginning on or after January 1, 2022, the following are not relevant to the Company's financial statements:

- (i) PFRS 3 (Amendments), Business Combinations Reference to the Conceptual Framework
- (ii) Annual Improvements to PFRS 2018-2020 Cycle:
  - PFRS 1, First-time Adoption of Philippine Financial Reporting Standards Subsidiary as a First-time Adopter
  - PAS 41, Agriculture Taxation in Fair Value Measurements
- (c) Effective Subsequent to 2022 but not Adopted Early

There are amendments to existing standards effective for annual periods subsequent to 2022, which are adopted by the FRSC. Management will adopt the following relevant pronouncements in accordance with their transitional provisions; and none of these are expected to have significant impact on the Company's financial statements:

- (i) PAS 1 (Amendments), *Presentation of Financial Statements Classification of Liabilities as Current or Non-current* (effective from January 1, 2023)
- (ii) PAS 1 and PFRS Practice Statement 2 (Amendments), *Presentation of Financial Statements Disclosure of Accounting Policies* (effective from January 1, 2023)
- (iii) PAS 8 (Amendments), Accounting Estimates Definition of Accounting Estimates (effective from January 1, 2023)

(iv) PAS 12 (Amendments), *Income Taxes – Deferred Tax Related to Assets and Liabilities Arising from a Single Transaction* (effective from January 1, 2023)

## 2.3 Current versus Non-current Classification

The Company presents assets and liabilities in the statement of financial position based on current or non-current classification. An asset is current when it is:

- expected to be realized or intended to be sold or consumed in normal operating cycle;
- held primarily for the purpose of trading;
- expected to be realized within twelve months after the reporting period; or,
- cash or cash equivalent unless restricted from being exchanged or used to settle a liability for at least twelve months after the reporting period.

All other assets are classified as non-current.

A liability is current when:

- it is expected to be settled in normal operating cycle;
- it is held primarily for the purpose of trading;
- it is due to be settled within twelve months after the reporting period; or,
- there is no unconditional right to defer the settlement of the liability for at least twelve months after the reporting period.

The Company classifies all other liabilities as non-current.

Deferred tax assets and liabilities are classified as non-current assets and liabilities.

## 2.4 Financial Instruments

Financial assets and financial liabilities are recognized when the Company becomes a party to the contractual terms of the financial instrument.

(a) Financial Assets

For purposes of classifying financial assets, an instrument is considered as an equity instrument if it is non-derivative and meets the definition of equity for the issuer in accordance with the criteria of PAS 32, *Financial Instruments – Presentation*. All other non-derivative financial instruments are treated as debt instruments.

(i) Classification, Measurement and Reclassification of Financial Assets

The classification and measurement of financial assets are measured at amortized cost if both of the following conditions are met:

• the asset is held within the Company's business model whose objective is to hold financial assets in order to collect contractual cash flows ("hold to collect"); and, • the contractual terms of the instrument give rise, on specified dates, to cash flows that are solely payments of principal and interest (SPPI) on the principal amount outstanding.

Except for trade receivables that do not contain a significant financing component and are measured at the transaction price in accordance with PFRS 15, *Revenue from Contracts with Customers*, all financial assets meeting these criteria are measured initially at fair value plus transaction costs. These are subsequently measured at amortized cost using the effective interest method, less any allowance for expected credit losses (ECL).

The Company's financial assets measured at amortized cost are presented in the statement of financial position as Cash, Trade and Other Receivables (excluding advances to suppliers and advances to employees), and Guarantee Deposits, Rental and Other Deposits, and Bid and Construction Bonds (presented as part of Prepayments and Other Current account in the statement of financial position).

For purposes of cash flows reporting and presentation, cash generally include cash on hand, demand deposits and savings deposits which are subject to insignificant risk of changes in value.

Interest income earned is recognized as part of Other Income (Charges) account in the statement of comprehensive income.

#### (ii) Impairment of Financial Assets

At the end of the reporting period, the Company assesses its ECL on a forward-looking basis associated with its financial assets carried at amortized cost. The measurement of ECL involves consideration of a broader range of information in assessing credit risk and measuring expected credit losses, including past events, current conditions, reasonable and supportable forecasts that affect collectability of the future cash flows of the financial assets.

For trade and other receivables, the Company recognizes lifetime ECL when there has been a significant increase in credit risk on a financial asset since initial recognition. Lifetime ECL represents the expected credit loss that will result from all possible default events over the expected life of a financial asset, irrespective of the timing of the default. However, if the credit risk on a financial asset has not increased significantly since initial recognition, the Company measures and provides for credit losses that are expected to result from default events that are possible within 12 months after the end of the reporting period.

The Company determines whether there has been a significant increase in credit risk for financial asset since initial recognition by comparing the risk of default occurring over the expected life of the financial asset between the reporting date and the date of the initial recognition. In making this assessment, the Company considers both quantitative and qualitative information that may indicate an actual or expected deterioration of the credit quality of the financial assets. The key elements used in the calculation of ECL are as follows:

- *Probability of default (PD)* It is an estimate of likelihood of a counterparty defaulting at its financial obligation over a given time horizon, either over the next 12 months or the remaining lifetime of the obligation.
- Loss given default (LGD) It is an estimate of loss arising in case where a default occurs at a given time. It is based on the difference between the contractual cash flows of a financial instrument due from a counterparty and those that the Company would expect to receive, including the realization of any collateral or effect of any credit enhancement.
- *Exposure at default (EAD)* It represents the gross carrying amount of the financial instruments in the event of default which pertains to its amortized cost.

The Company recognizes an impairment loss in profit or loss for all financial instruments subjected to impairment assessment with a corresponding adjustment to their carrying amount through a loss allowance account.

(iii) Derecognition of Financial Assets

The financial assets (or where applicable, a part of a financial asset or part of a group of financial assets) are derecognized when the contractual rights to receive cash flows from the financial instruments expire, or when the financial assets and all substantial risks and rewards of ownership have been transferred to another party. If the Company neither transfers nor retains substantially all the risks and rewards of ownership and continues to control the transferred asset, the Company recognizes its retained interest in the asset and an associated liability for amounts it may have to pay. If the Company retains substantially all the risks and rewards of ownership of a transferred financial asset, the Company continues to recognize the financial asset and also recognizes a collateralized borrowing for the proceeds received.

#### (b) Financial Liabilities

Financial liabilities, which include loans and other borrowings, lease liability and trade and other payables (excluding tax-related payables) are recognized when the Company becomes a party to the contractual terms of the instrument.

All interest-related charges incurred on financial liability are recognized as an expense in profit or loss under Finance Costs in the statement of comprehensive income.

Loans and other borrowings are raised for support of short-term and long-term funding of operations. These are recognized initially at their fair values and subsequently measured at amortized cost, using effective interest method for maturities beyond one year, less settlement payments. Finance charges, including premiums payable on settlement or redemption and direct issue costs, are charged to profit or loss on an accrual basis using the effective interest method and are added to the carrying amount of the instrument to the extent that these are not settled in the period in which they arise.

Trade and other payables (excluding tax-related payables) are recognized initially at their fair values and subsequently measured at amortized cost, using effective interest method for maturities beyond one year, less settlement payments.

Dividend distributions to shareholders are recognized as financial liabilities upon declaration by the Company.

Financial liabilities are derecognized from the statement of financial position only when the obligations are extinguished either through discharge, cancellation or expiration. Financial liabilities are also derecognized when its terms are modified and the cash flows of the modified liability are substantially different, in which case a new financial liability based on the modified terms is recognized at fair value. The difference between the carrying amount of the financial liability derecognized and the consideration paid or payable is recognized in profit or loss.

#### (c) Offsetting Financial Instruments

Financial assets and financial liabilities are offset and the resulting net amount, considered as a single financial asset or financial liability, is reported in the statement of financial position when the Company currently has legally enforceable right to set-off the recognized amounts and there is an intention to settle on a net basis, or realize the asset and settle the liability simultaneously. The right of set-off must be available at the end of the reporting period, that is, it is not contingent on future events. It must also be enforceable in the normal course of business, in the event of default, and in the event of insolvency or bankruptcy; and must be legally enforceable for both entity and all counterparties to the financial instruments.

## 2.5 Inventories

Inventories are valued at the lower of cost and net realizable value (NRV). Cost is determined using the first-in, first-out method. The cost of inventories includes all costs directly attributable to acquisitions, such as the purchase price, import duties and other taxes that are not subsequently recoverable from taxing authorities.

NRV is the estimated selling price in the ordinary course of business, less the estimated costs of completion and the estimated costs necessary to make the sale. Allowance is made for, where necessary, obsolete, slow-moving and defective inventories.

## 2.6 Prepayments and Other Assets

Prepayments and other current assets pertain to other resources controlled by the Company as a result of past events. They are initially recognized at cost in the financial statements when it is probable that the future economic benefits will flow to the Company and the asset has a cost or value that can be measured reliably. These are subsequently changed to profit or loss as utilized or reclassified to another asset account, if capitalizable.

An asset's carrying amount is written down immediately to its recoverable amount if the asset's carrying amount is greater than its estimated recoverable amount (see Note 2.12).

## 2.7 Property, Plant and Equipment

The Company's property and equipment, except land, are stated at cost less accumulated depreciation and any accumulated impairment losses. Land is measured at cost less any accumulated impairment losses.

The cost of an asset comprises its purchase price and directly attributable costs of bringing the asset to working condition for its intended use. Expenditures for additions, major improvements and renewals are capitalized only when it is probable that future economic benefits associated to the item will flow to the Company and the cost of the item can be measured reliably. The carrying amount of the replaced part is derecognized. All other expenditures for repairs and maintenance are charged to expense as incurred.

Depreciation is computed using the straight-line method over the following estimated useful lives:

Office condominium unit	25 years
Transportation equipment	5 years
Warehouse equipment	1-5 years
Demo units	1-5 years
Furniture and fixtures	1-3 years
Computer equipment	1-3 years
Building – warehouse	25 years

Leasehold improvements are amortized over the terms of the related leases or the useful lives of the improvements of two years, whichever is shorter.

Construction-in-progress represents a warehouse under construction and is stated at cost. This includes the costs of construction and other direct costs. The account is not depreciated until such a time that the assets are completed and available for use.

An asset's carrying amount is written down immediately to its recoverable amount if the asset's carrying amount is greater than its estimated recoverable amount (see Note 2.12).

The residual values, estimated useful lives and method of depreciation of property and equipment are reviewed, and adjusted if appropriate, at the end of each reporting period.

An item of property and equipment, including the related accumulated depreciation and impairment losses, is derecognized upon disposal or when no future economic benefits are expected to arise from the continued use of the asset. Any gain or loss arising from derecognition of the asset (calculated as the difference between the net disposal proceeds and the carrying amount of the item) is included in profit or loss in the year the item is derecognized.

## 2.8 Provisions and Contingencies

Provisions are recognized when present obligations will probably lead to an outflow of economic resources and they can be estimated reliably even if the timing or amount of the outflow may still be uncertain. A present obligation arises from the presence of a legal or constructive obligation that has resulted from past events.

Provisions are measured at the estimated expenditure required to settle the present obligation, based on the most reliable evidence available at the end of the reporting period, including the risks and uncertainties associated with the present obligation. Where there are a number of similar obligations, the likelihood that an outflow will be required in settlement is determined by considering the class of obligations as a whole. When time value of money is material, long-term provisions are discounted to their present values using a pretax rate that reflects market assessments and the risks specific to the obligation. The increase in the provision due to the passage of time is recognized as an interest expense. Provisions are reviewed at the end of each reporting period and adjusted to reflect the current best estimate.

In those cases where the possible outflow of economic resources as a result of present obligations is considered improbable or remote, or the amount to be provided for cannot be measured reliably, no liability is recognized in the financial statements. Similarly, possible inflows of economic benefits to the Company that do not yet meet the recognition criteria of an asset are considered contingent assets; hence, are not recognized in the financial statements. On the other hand, any reimbursement that the Company can be virtually certain to collect from a third party with respect to the obligation is recognized as a separate asset not exceeding the amount of the related provision.

## 2.9 Revenue and Expense Recognition

Revenue arises mainly from the sale, and installation of medical equipment.

To determine whether to recognize revenue, the Company follows a five-step process:

- (1) identifying the contract with a customer;
- (2) identifying the performance obligation;
- (3) determining the transaction price;
- (4) allocating the transaction price to the performance obligations; and,
- (5) recognizing revenue when/as performance obligations are satisfied.

The Company determines whether a contract with customer exists by evaluating whether the following gating criteria are present:

- *(i)* the parties to the contract have approved the contract either in writing, orally or in accordance with other customary business practices;
- *(ii)* each party's rights regarding the goods or services to be transferred or performed can be identified;
- *(iii)* the payment terms for the goods or services to be transferred or performed can be identified;
- *(iv)* the contract has commercial substance (i.e., the risk, timing or amount of the future cash flows is expected to change as a result of the contract); and,
- (v) collection of the consideration in exchange of the goods and services is probable.

Revenue is recognized only when (or as) the Company satisfies a performance obligation by transferring control of the promised goods or services to a customer. The transfer of control can occur over time or at a point in time.

A performance obligation is satisfied at a point in time unless it meets one of the following criteria, in which case it is satisfied over time:

*(i)* the customer simultaneously receives and consumes the benefits provided by the Company's performance as the Company performs;

- (*ii*) the Company's performance creates or enhances an asset that the customer controls as the asset is created or enhanced; and,
- *(iii)* the Company's performance does not create an asset with an alternative use to the Company and the entity has an enforceable right to payment for performance completed to date.

The transaction price allocated to performance obligations satisfied at a point in time is recognized as revenue when control of the goods or services transfers to the customer.

If the performance obligation is satisfied over time, the transaction price allocated to that performance obligation is recognized as revenue as the performance obligation is satisfied.

The Company also assesses its revenue agreements against the specific criteria enumerated below in order to determine if it is acting as principal or agent. Both the legal form and the substance of the agreement are considered to determine each party's respective roles in the agreement. Revenue is recorded at gross when acting as a principal while only net revenues are considered if only an agency service exists. In addition, the following specific recognition criteria must also be met before revenue is recognized:

- (a) Sale of medical equipment Revenue is recognized when or as the Company transfers control of the assets at a point in time to the customer. Invoices for goods transferred are due upon receipt by the customer.
- *(b) Installation of medical facilities and medical equipment* Revenue from installation of medical facilities and medical equipment is recognized over time and is based on a percentage-of-completion method.
- (c) Distribution income Revenue from warehousing and logistics services is recognized over time and is equivalent to a percentage of the counterparty's net sales.

The Company presents a contract asset when it performs by transferring control of medical equipment or performing installation services to a customer before the customer pays consideration or before payment is due. A contract asset is the Company's right to consideration in exchange for goods or services that the Company has transferred to a customer. Contract assets are subjected to impairment in the same manner as how the Company assesses impairment of its financial assets.

The Company presents a contract liability when a customer pays the consideration, or a Company has the right to an amount of consideration that is unconditional (i.e., a receivable), before the Company transfers integrated circuits or performs installation service to the customer. A contract liability is the Company's obligation to transfer goods or services to a customer for which the Company has received consideration (or an amount of consideration is due) from the customer.

In obtaining customer contracts, the Company incurs incremental costs. As the expected amortization period of these costs, if capitalized, would be less than one year, the Company uses the practical expedient in PFRS 15 and expenses such costs as incurred. The Company also incurs costs in fulfilling contracts with customers. However, as those costs are within the scope of other financial reporting standards, the Company accounts for those costs in accordance with accounting policies related to those financial reporting standards.

Cost and expenses are recognized in profit or loss upon utilization of goods or services or at the date they are incurred. All finance costs are reported in profit or loss on an accrual basis, except capitalized borrowing costs which are included as part of the cost of the related qualifying asset.

## 2.10 Leases

(a) Company as a Lessee

For any new contracts entered into, the Company considers whether a contract is, or contains, a lease. A lease is defined as a contract, or part of a contract, that conveys the right to use an asset (the underlying asset) for a period of time in exchange for consideration.

To apply this definition, the Company assesses whether the contract meets three key evaluations which are whether:

- the contract contains an identified asset, which is either explicitly identified in the contract or implicitly specified by being identified at the time the asset is made available to the Company;
- the Company has the right to obtain substantially all of the economic benefits from use of the identified asset throughout the period of use, considering its rights within the defined scope of the contract; and,
- the Company has the right to direct the use of the identified asset throughout the period of use. The Company assess whether it has the right to direct 'how and for what purpose' the asset is used throughout the period of use.

At lease commencement date, the Company recognizes a right-of-use asset and a lease liability in the statement of financial position. The right-of-use asset is measured at cost, which is made up of the initial measurement of the lease liability, any initial direct costs incurred by the Company, an estimate of any costs to dismantle and remove the asset at the end of the lease, and any lease payments made in advance of the lease commencement date (net of any incentives received).

Subsequently, the Company depreciates the right-of-use asset on a straight-line basis from the lease commencement date to the earlier of the end of the useful life of the right-of-use asset or the end of the lease term. The Company also assesses the right-of-use asset for impairment when such indicators exist (see Note 2.12).

On the other hand, the Company measures the lease liability at the present value of the lease payments unpaid at the commencement date, discounted using the interest rate implicit in the lease if that rate is readily available or the Company's incremental borrowing rate. Lease payments include fixed payments (including in-substance fixed) less lease incentives receivable, if any, variable lease payments based on an index or rate, amounts expected to be payable under a residual value guarantee, and payments arising from options (either renewal or termination) reasonably certain to be exercised. Subsequent to initial measurement, the liability will be reduced for payments made and increased for interest. It is remeasured to reflect any reassessment or modification, or if there are changes in in-substance fixed payments. When the lease liability is remeasured, the corresponding adjustment is reflected in the right-of-use asset, or profit and loss if the right-of-use asset is already reduced to zero.

The Company has elected to account for short-term leases and leases of low-value assets using the practical expedients. Instead of recognizing a right-of-use asset and lease liability, the payments in relation to these are recognized as an expense in profit or loss on a straight-line basis over the lease term.

On the statement of financial position, right-of-use assets and lease liabilities have been presented separately from all other assets and liabilities, respectively.

(b) Company as a Lessor

Leases which do not transfer to the lessee substantially all the risks and benefits of ownership of the asset are classified as operating leases. Lease income from operating leases is recognized as part of Other Income (Charges) – net in profit or loss on a straight-line basis over the lease term.

## 2.11 Foreign Currency Transactions and Translation

The accounting records of the Company are maintained in Philippine pesos. Foreign currency transactions during the year are translated into the functional currency at exchange rates which approximate those prevailing on transaction dates.

Foreign currency gains and losses resulting from the settlement of such transactions and from the translation at year-end exchange rates of monetary assets and liabilities denominated in foreign currencies are recognized in profit or loss.

## 2.12 Impairment of Non-financial Assets

The Company's property and equipment, right-of-use asset and other non-financial assets are subject to impairment testing. All other individual assets are tested for impairment whenever events or changes in circumstances indicate that the carrying amount of those assets may not be recoverable.

Similarly, at each reporting date, inventories are assessed for impairment by comparing the carrying amount of each item of inventory (or group of similar items) with its net realizable value. If an item of inventory (or group of similar items) is impaired, its carrying amount is reduced to its net realizable value and an impairment loss is recognized immediately in profit or loss in the statement of comprehensive income.

For purposes of assessing impairment, assets are grouped at the lowest levels for which there are separately identifiable cash flows (cash-generating units). As a result, assets are tested for impairment either individually or at the cash-generating unit level. Impairment loss is recognized in profit or loss for the amount by which the asset's or cash-generating unit's carrying amount exceeds its recoverable amounts, which is the higher of its fair value less costs to sell and its value in use. In determining value in use, management estimates the expected future cash flows from each cash-generating unit and determines the suitable interest rate in order to calculate the present value of those cash flows. The data used for impairment testing procedures are directly linked to the Company's latest approved budget, adjusted as necessary to exclude the effects of asset enhancements. Discount factors are determined individually for each cash-generating unit and reflect management's assessment of respective risk profiles, such as market and asset-specific risk factors.

All assets are subsequently reassessed for indications that an impairment loss previously recognized may no longer exist. An impairment loss is reversed if the asset's or cash generating unit's recoverable amount exceeds its carrying amount.

#### 2.13 Employee Benefits

The Company provides post-employment benefits to employees through a defined benefit plan and defined contribution plans, and other employee benefits, which are recognized as follows:

#### (a) Post-employment Defined Benefit Plan

A defined benefit plan is a post-employment plan that defines an amount of post-employment benefit that an employee will receive on retirement, usually dependent on one or more factors such as age, years of service and salary. The legal obligation for any benefits from this kind of post-employment plan remains with the Company, even if plan assets for funding the defined benefit plan have been acquired. Plan assets may include assets specifically designated to a long-term benefit fund, as well as qualifying insurance policies. The Company's post-employment defined benefit plan covers all regular full-time employees. The pension plan is tax-qualified, non-contributing and administered by a trustee.

The liability recognized in the statement of financial position for a defined benefit plan is the present value of the defined benefit obligation at the end of the reporting period less the fair value of plan assets. The defined benefit obligation is calculated annually by independent actuaries using the projected unit credit method. The present value of the defined benefit obligation is determined by discounting the estimated future cash outflows for expected benefit payments using a discount rate derived from the interest rates of zero coupon government bonds using the reference rates published by Bloomberg using its valuation technology, Bloomberg Valuation (BVAL), that are denominated in the currency in which the benefits will be paid and that have terms to maturity approximating to the terms of the related post-employment liability. BVAL provides evaluated prices that are based on market observations from contributed sources.

Remeasurements, comprising of actuarial gains and losses arising from experience adjustments and changes in actuarial assumptions and the return on plan assets (excluding amount included in net interest) are reflected immediately in the statement of financial position with a charge or credit recognized in other comprehensive income in the period in which they arise. Net interest is calculated by applying the discount rate at the beginning of the period, taking account of any changes in the net defined benefit liability or asset during the period as a result of contributions and benefit payments. Net interest is reported as part of Salaries and wages under Operating Expenses in the statement of comprehensive income.

Past-service costs are recognized immediately in profit or loss in the period of a plan amendment and curtailment.

#### (b) Post-employment Defined Contribution Plans

A defined contribution plan is a post-employment plan under which the Company pays fixed contributions into an independent entity, such as the Social Security System (SSS). The Company has no legal or constructive obligations to pay further contributions after payment of the fixed contribution. The contributions recognized in respect of defined contribution plans are expensed as they fall due. Liabilities or assets may be recognized if underpayment or prepayment has occurred and are included in current liabilities or current assets as they are normally of a short-term nature.

#### (c) Short-term Benefits

Short-term employee benefits include wages, salaries, bonuses, and non-monetary benefits provided to current employees, which are expected to be settled before twelve months after the end of the annual reporting period during which an employee services are rendered, but does not include termination benefits. The undiscounted amount of the benefits expected to be paid in respect of services rendered by employees in an accounting period is recognized in profit or loss during that period and any unsettled amount at the end of the reporting period is included as part of Accrued expenses under Trade and Other Payables account in the statements of financial position.

#### (d) Compensated Absences

Compensated absences are recognized for the number of paid leave days (including holiday entitlement) remaining at the end of each reporting period. They are included in the Trade and Other Payables account in the statement of financial position at the undiscounted amount that the Company expects to pay as a result of the unused entitlement.

#### (e) Termination Benefits

Termination benefits are payable when employment is terminated before the normal retirement date, or whenever the employee accepts voluntary redundancy in exchange for these benefits. The Company recognizes termination benefits at the earlier of when it can no longer withdraw the offer of such benefits and when it recognizes costs for a restructuring that is within the scope of PAS 37 and involves the payment of termination benefits. In the case of an offer made to encourage voluntary redundancy, the termination benefits are measured based on the number of employees expected to accept the offer. Benefits falling due more than 12 months after the reporting period are discounted to their present value.

#### 2.14 Income Taxes

Tax expense recognized in profit or loss comprises the sum of deferred tax and current tax not recognized in other comprehensive income or directly in equity, if any.

Current tax assets or current tax liabilities comprise those claims from, or obligations to, fiscal authorities relating to the current or prior reporting period, that are uncollected or unpaid at the end of the reporting period. They are calculated using the tax rates and tax laws applicable to the fiscal periods to which they relate, based on the taxable profit for the year. All changes to current tax assets or liabilities are recognized as a component of tax expense in profit or loss.

Deferred tax is accounted for using the liability method, on temporary differences at the end of each reporting period between the tax base of assets and liabilities and their carrying amounts for financial reporting purposes. Under the liability method, with certain exceptions, deferred tax liabilities are recognized for all taxable temporary differences and deferred tax assets are recognized for all deductible temporary differences and the carryforward of unused tax losses and unused tax credits to the extent that it is probable that taxable profit will be available against which the deductible temporary differences can be utilized. Unrecognized deferred tax assets are reassessed at the end of each reporting period and are recognized to the extent that it has become probable that future taxable profit will be available to allow such deferred tax assets to be recovered.

Deferred tax assets and deferred tax liabilities are measured at the tax rates that are expected to apply in the period when the asset is realized or the liability is settled provided such tax rates have been enacted or substantively enacted at the end of the reporting period.

The carrying amount of deferred tax assets is reviewed at the end of each reporting period and reduced to the extent that it is probable that sufficient taxable profit will be available to allow all or part of the deferred tax asset to be utilized.

The measurement of deferred tax assets and deferred tax liabilities reflects the tax consequences that would follow from the manner in which the Company expects, at the end of the reporting period, to recover or settle the carrying amount of its assets and liabilities.

Most changes in deferred tax assets or liabilities are recognized as a component of tax expense in profit or loss, except to the extent that it relates to items recognized in other comprehensive income or directly in equity. In this case, the tax is also recognized in other comprehensive income or directly in equity, respectively. Deferred tax assets and deferred tax liabilities are offset if the Company has a legally enforceable right to set-off current tax assets against current tax liabilities and the deferred taxes relate to the same entity and the same taxation authority.

## 2.15 Related Party Transactions and Relationships

Related party transactions are transfers of resources, services or obligations between the Company and its related parties, regardless of whether a price is charged.

Parties are considered to be related if one party has the ability to control the other party or exercise significant influence over the other party in making financial and operating decisions. These parties include: (a) individuals owning, directly or indirectly through one or more intermediaries, control or are controlled by, or under common control with the Company; (b) individuals owning, directly or indirectly, an interest in the voting power of the Company that gives them significant influence over the Company and close members of the family of any such individual; and, (c) the Company's funded retirement plan.

In considering each possible related party relationship, attention is directed to the substance of the relationship and not merely on the legal form.

Transactions amounting to 10% or more of the total assets based on the latest audited financial statements that were entered into with the related parties are considered material.

All individual material related party transactions shall be approved by at least two-thirds vote of the BOD, with at least a majority of the independent directors voting to approve the material related party transactions. In case that a majority of the independent directors' vote is not secured, the material related party transaction may be ratified by the vote of the stockholders representing at least two-third of the outstanding capital stock. For aggregate related party transactions within a 12-month period that breaches the materiality threshold of 10% of the Company's total assets based on the latest audited financial statements, the same BOD approval would be required for the transactions that meet and exceed the materiality threshold covering the same related party.

## 2.16 Segment Reporting

Operating segments are reported in a manner consistent with the internal reporting provided to the Company's BOD – its chief operating decision-maker. The Company's BOD is responsible for assessing the performance of the operating segments.

In identifying its operating segments, management generally follows the Company's business line as disclosed in Note 4.

The measurement policies the Company uses for segment reporting under PFRS 8, *Operating Segments*, are the same as those used in its financial statements.

In addition, corporate assets which are not directly attributable to the business activities of any operating segment are not allocated to a segment.

There have been no changes from prior periods in the measurement methods used to determine reported segment profit or loss.

## 2.17 Equity

Capital stock represents the nominal value of shares that have been issued.

Additional paid-in capital includes any premium received on the issuance of capital stock. Any transaction costs associated with the issuance of shares are deducted from additional paid-in capital, net of any related income tax benefits.

Treasury shares are stated at the cost of reacquiring such shares and are deducted from stockholders' equity until the shares are cancelled, reissued or disposed of.

Revaluation reserves comprise remeasurements of retirement benefit obligation.

Retained earnings represent all current and prior period results of operations as reported in the statement of comprehensive income, reduced by the amounts of dividends declared, if any.

## 2.18 Basic and Diluted Earnings Per Share

Basic earnings per share (EPS) is determined by dividing net profit by the weighted average number of common shares issued, retrospectively adjusted for any stock dividends or stock splits, less any shares held in treasury during the reporting period. The diluted EPS is also computed by dividing net profit by the weighted average number of common shares issued and outstanding during the reporting period. However, net profit attributable to common shares and the weighted average number of common shares outstanding are adjusted to reflect the effects of any potentially dilutive preferred shares, convertible loan and stock option.

Currently, the basic and diluted EPS are the same as there are no dilutive preferred shares, convertible loan and stock option.

## 2.19 Events After the End of the Reporting Period

Any post-year-end event that provides additional information about the Company's financial position at the end of the reporting period (adjusting event) is reflected in the financial statements. Post-year-end events that are not adjusting events, if any, are disclosed when material to the financial statements.

## 3. SIGNIFICANT ACCOUNTING JUDGMENTS AND ESTIMATES

The preparation of the Company's financial statements in accordance with PFRS requires management to make judgments and estimates that affect the amounts reported in the financial statements and related notes. Judgments and estimates are continually evaluated and are based on historical experience and other factors, including expectations of future events that are believed to be reasonable under the circumstances. Actual results may ultimately differ from these estimates.

## 3.1 Critical Management Judgments in Applying Accounting Policies

In the process of applying the Company's accounting policies, management has made the following judgments, apart from those involving estimation, which have the most significant effect on the amounts recognized in the financial statements:

## (a) Determination of Lease Term of Contracts with Renewal and Termination Options

In determining the lease term, management considers all relevant factors and circumstances that create an economic incentive to exercise a renewal option or not exercise a termination option. Renewal options and/or periods after termination options are only included in the lease term if the lease is reasonably certain to be extended or not terminated.

The lease term is reassessed if an option is actually exercised or not exercised, or the Company becomes obliged to exercise or not exercise it. The assessment of reasonable certainty is only revised if a significant event or a significant change in circumstances occurs, which affects this assessment, and is within the control of the Company.

The Company did not include the renewal period as part of the lease term for leases of office spaces because the terms are renewable upon the mutual agreement of the parties.

## (b) Determination of Timing of Satisfaction of Performance Obligations

## (i) Installation of Medical Facilities and Medical Equipment

The Company determines that its revenue from installation of medical facilities and medical equipment shall be recognized over time. In making its judgment, the Company considers the timing of receipt and consumption of benefits provided by the Company to the customers. The Company provides installation services without the need of reperformance of other companies. This demonstrates that the customers simultaneously receive and consume the benefits of the Company's rendering of installation service as it performs.

In determining the best method of measuring the progress of the Company's rendering of installation services, management considers the input method under PFRS 15 because of the direct relationship between the Company's effort, in terms of materials or supplies used, incurred labor hours, and the transfer of service to the customer.

## (ii) Sale of Medical Equipment

The Company determines that its revenue from sale of medical equipment shall be recognized at a point in time when the control of the goods have passed to the customer, i.e., generally when the customer has acknowledged delivery of the goods.

#### (c) Determination of Transaction Price and Amounts Allocated to Performance Obligation

The transaction price for a contract is allocated amongst the material rights and other performance obligations identified in the contract based on their stand-alone selling prices, which are all observable. The transaction price for a contract excludes any amounts collected on behalf of third parties [e.g., value-added taxes (VAT)]. The Company uses the practical expedient in PFRS 15 with respect to non-adjustment of the promised amount of consideration for the effects of significant financing component as the Company expects, at contract inception, that the period between when the Company transfers promised goods or services to the customer and payment due date is one year or less.

#### (d) Determination of ECL of Financial Assets at Amortized Cost

The Company uses the simplified approach to calculate ECL for trade and other receivables and contract assets, except those trade receivables from certain agencies of the Philippine National Government (NG). The provision rates are based on days past due for groupings of various customer segments that have similar loss patterns (i.e., by geography, product type, customer type and rating).

The provision matrix is based on the Company's historical observed default rates. The Company's management intends to regularly calibrate (i.e., on an annual basis) the matrix to consider the historical credit loss experience with forward-looking information (i.e., forecast economic conditions).

With respect to trade receivables arising from contracts with NG, management determines the ECL based on the most recent external credit rating provided for the Philippines. Such a rating is considered as the equivalent loss rate in determining the loss allowance related to trade receivables with NG agencies, as it reflects both historical and current considerations, and accounts for the potential impact of future events.

If the Company cannot immediately collect its receivables, management considers the expected manner of recovery to measure ECL. If the recovery strategies indicate that the outstanding balance of receivables can be fully collected, the ECL is limited to the effect of discounting the amount due over the period until cash is realized.

Details about the ECL on the Company's financial assets at amortized cost disclosed in Note 23.2.

#### (e) Recognition of Provisions and Contingencies

Judgment is exercised by management to distinguish between provisions and contingencies. Policies on recognition of provisions and contingencies are discussed in Note 2.8 and disclosures on relevant contingencies are presented in Note 22.

#### 3.2 Key Sources of Estimation Uncertainty

The following are the key assumptions concerning the future, and other key sources of estimation uncertainty at the end of the reporting period, that have a significant risk of causing a material adjustment to the carrying amounts of assets and liabilities within the next reporting period.

#### (a) Determination of Appropriate Discount Rate in Measuring Lease Liability

The Company measures its lease liability at the present value of the lease payments that are not paid at the commencement date of the lease contract, for new lease contracts. The lease payments were discounted using a reasonable rate deemed by management equal to the Company's incremental borrowing rate. In determining a reasonable discount rate, management considers the term of the leases, the underlying asset, credit risk of the Company and the economic environment. Actual results, however, may vary due to changes in estimates brought about by changes in such factors.

## (b) Recognition of Revenues Based on Percentage of Completion (POC)

The Company recognizes its revenue from installation of medical facilities and medical equipment based on the POC under the input method of the project whereby the performance obligations are satisfied over time (see Note 2.9). The Company's application of POC method is based on its efforts or inputs (i.e., actual costs incurred) to the satisfaction of a performance obligation relative to the total expected construction costs. Review of the benchmarks set by management necessary for the determination of POC is done regularly. Actual data is being compared to the related benchmarks and critical judgment is exercised to assess the reliability of the percentage of completion procedures which are currently in place and make the necessary revisions in the light of current progress.

#### (c) Estimation of Allowance for ECL

The measurement of the allowance for ECL on financial assets at amortized cost and contract assets is an area that requires the use of significant assumptions about the future economic conditions and credit behavior (e.g., likelihood of customers defaulting and the resulting losses). Explanation of the inputs, assumptions and estimation used in measuring ECL is further detailed in Note 23.2(b).

#### (d) Determination of Net Realizable Value of Inventories

In determining the net realizable value of inventories, management takes into account the most reliable evidence available at the dates the estimates are made. The Company's core business is continuously subject to rapid technological changes which may cause inventory obsolescence. Moreover, future realization of the carrying amounts of inventories as presented in Note 7 is affected by price changes and action from competitors. Both aspects are considered key sources of estimation uncertainty and may cause significant adjustments to the Company's inventories within the next financial reporting period.

#### (e) Estimation of Useful Lives of Property and Equipment and Right-of-use Asset

The Company estimates the useful lives of property and equipment and right-of-use asset based on the period over which the assets are expected to be available for use. The estimated useful lives of property and equipment and right-of-use asset are reviewed periodically and are updated if expectations differ from previous estimates due to physical wear and tear, technical or commercial obsolescence and legal or other limits on the use of the assets.

The carrying amounts of property and equipment and right-of-use asset are analyzed in Notes 9 and 10, respectively. Based on management's assessment as of December 31, 2022 and 2021, there is no change in estimated useful lives of those assets during those years. Actual results, however, may vary due to changes in estimates brought about by changes in the factors mentioned above.

#### (f) Determination of Realizable Amount of Deferred Tax Assets

The Company reviews its deferred tax assets at the end of each reporting period and reduces the carrying amount to the extent that it is no longer probable that sufficient taxable profit will be available to allow all or part of the deferred tax asset to be utilized. Management assessed that the deferred tax assets recognized as of December 31, 2022 and 2021 will be fully utilized in the coming years. The carrying value of deferred tax assets as of those dates is disclosed in Note 18.

#### (g) Impairment of Non-financial Assets

In assessing impairment, management estimates the recoverable amount of each asset or a cash-generating unit based on expected future cash flows and uses an interest rate to calculate the present value of those cash flows. Estimation uncertainty relates to assumptions about future operating results and the determination of a suitable discount rate (see Note 2.12).

Though management believes that the assumptions used in the estimation of fair values reflected in the financial statements are appropriate and reasonable, significant changes in those assumptions may materially affect the assessment of recoverable values and any resulting impairment loss could have a material adverse effect on the results of operations.

No impairment loss is required to be recognized on the Company's property and equipment, right-of-use assets and other non-financial assets in 2022, 2021 and 2020.

#### (h) Valuation of Post-employment Defined Benefit Obligation

The determination of the Company's obligation or asset and cost of post-employment defined benefit is dependent on the selection of certain assumptions used by actuaries in calculating such amounts. Those assumptions include, among others, discount rates, expected rate of return on plan assets, salary rate increase, and employee turnover rate. A significant change in any of these actuarial assumptions may generally affect the recognized expense, other comprehensive income or losses and the carrying amount of the post-employment benefit obligation or asset in the next reporting period. The amounts of post-employment benefit obligation or asset and expense and an analysis of the movements in the estimated present value of post-employment benefit, as well as the significant assumptions used in estimating such obligation are presented in Note 17.2.

## 4. OPERATING SEGMENT

The Company has only one reportable segment, i.e., distribution of medical equipment, which caters to private and government customers. Revenues from several government agencies, which are considered as a major customer, exceeds 10% of the Company's total revenues in 2022 and 2021 (see Note 14). The details of the revenues from these customers are as follows:

	2022	2021
Department of Budget and Management Department of Health	P1,091,648,306	P 556,945,259 277,239,852
	<u>P1,091,648,306</u>	<u>P 834,185,111</u>

Further, the Company has only one geographical segment as all of its operations are based in the Philippines.

#### 5. CASH

Cash includes the following components:

	March 2023	Dec 2022
Cash in banks Cash on hand	P 247,258,208 83,965	P 102,633,546 83,966
	<u>P 247,342,173</u>	<u>P 102,717,512</u>

Cash in banks generally earn interest based on daily bank deposit rates. Interest income earned amounted to P 28,522 for the first quarter of 2023 and P245,858, P159,603 and P224,737 in December 2022, 2021 and 2020, respectively, and is presented as Interest income under Other Income (Charges) – net in the statements of comprehensive income (see Note 16).

#### 6. TRADE AND OTHER RECEIVABLES

This account is composed of the following:

	Notes	March 2023	Dec 2022
Trade receivables: Third parties	19.2, 19.3	P1,418,463,476	P1,531,301,893
Related parties	19.2, 19.3 19.4	- 1,418,463,476	1,531,301,893
Allowance for expected credit losses	23.2(b)	( <u>34,667,038</u> ) <u>1,383,796,438</u>	( <u>34,217,038</u> ) <u>1,497,084,855</u>
Non-trade receivables: Advances to suppliers Advances to employees Advances to a related party Other receivables	19.1	272,341,606 2,904,153 - <u>1,553,320</u> 276,799,079	264,221,515 2,637,950 - 2,225,528 269,084,993
		<b>P1,660,595,517</b> P	1,766,169,848

Advances to suppliers pertain to full or partial payment for goods and services before they are actually received by the Company.

Advances to employees consists of advances used in the daily operations of the Company. These advances are noninterest-bearing and expected to be liquidated within the next reporting period.

Other receivables generally arise from transactions outside the usual operating activities of the Company. These receivables pertain to non-trade borrowings by third parties which have market connections and are customers of the Company.

A reconciliation of the allowance for impairment at the beginning and end of 2023 and 2022 is shown below.

	Notes	March 2023	Dec 2022
Balance at beginning of year Provision for ECL	15	P 34,217,038 450,000	P 33,017,152 1,199,886
Balance at end of year	23.2(b)	<u>P 34,667,038</u>	<u>P 34,217,038</u>

Provision for ECL is presented as part of Operating Expenses in the statements of comprehensive income.

#### 7. INVENTORIES

The breakdown of inventories, which are all stated at cost, are as follows:

	<u>N</u>	March 2023	Dec 2022			
Inventories	Р	121,921,520	р	85,436,495		
Allowance for inventory obsolescence	(	8,511,533)	(	8,511,533)		
	<u>P</u>	113,409,987	<u>p</u>	76,924,962		

In 2021, under the terms of agreements covering the liabilities under trust receipts, inventories with carrying amount of P84,717,799, have been released to the Company in trust for by banks. The Company is accountable to the banks for the trusted inventories and for proceeds of the sale of such inventories (see Note 12.1). There was no similar transaction in 2022.

In prior years, the Company provided an allowance for obsolete inventories amounting to P8,511,533. The Company assessed that there were no additional obsolete and impaired inventories in 2022, 2021, and 2020.

An analysis of the costs of inventories included in the direct costs in each year is presented in Note 15.

#### 8. PREPAYMENTS AND OTHER CURRENT ASSETS

The composition of this account as of December 31 is shown below.

	March 2023	Dec 2022
Input VAT Bid and construction bonds	P 117,383,719 3,424,485	P 103,267,862 3,424,485
Rental and other deposits	635,073	626,723
Prepaid insurance Creditable withholding tax	490,362	181,378 <b>1,142,196</b>
VAT withholding tax Others	3,417,000	<b>9,320,811</b> 1,619,994
	<u>P 135,813,646</u>	P 109,120,442

Bid bonds are issued by contractors to the project owner as part of supply bidding process to provide guarantee that the winning bidder will undertake the contract under the terms at which they bid. Construction bonds, on the other hand, represent deposits required prior to the start of construction to cover all violations or non-compliance of any guidelines, requirements, or deviation from the approved plans and may be forfeited as a result of violation.

Other prepayments include expenses that have been paid but have not yet been used up or expired such as internet subscription and prepayments for employees' medical check-up.

## 9. PROPERTY, PLANT AND EQUIPMENT

The gross carrying amounts and accumulated depreciation of property, plant and equipment at the beginning and end of 2023 and 2022 are shown below.

~ ~

	Land	Leasehold improvements	Office condominium unit	Computer equipment	Furniture and fixtures	Transportation equipment	Warehouse equipment	Demo units	Construction in Progress	Building - Warehouse	Total
January 1, 2023 Cost Accumulated depreciation	P 121,350,000	P 7,209,938 ( <u>7,135,104</u> )	P 13,907,143 (5,126,768)	P 16,539,980 ( <u>10,768,395</u> )	P 2,795,968 ( <u>2,653,103</u> )	P 10,609,795 (7,205,516)	P 5,215,863 ( <u>4,396,494</u> )	P 23,911,830 ( <u>22,579,424</u> )	P - -	P 40,897,730 ( <u>1,174,129</u> )	P 242,438,246 (61,038,934)
Net carrying amount, Q1 2023	<u>P 121,350,000</u>	<u>P 74,834</u>	<u>P 8,780,375</u>	<u>P 5,771,585</u>	<u>P 142,865</u>	<u>P 3,404,279</u>	<u>P 819,369</u>	<u>P 1,332,406</u>	<u>P</u>	<u>P 39,723,601</u>	<u>P 181,399,312</u>
December 31, 2022 Cost Accumulated depreciation	P 121,350,000	P 7,209,938 (7,118,474)	P 13,907,143 (4,987,698)	P 15,875,795 (9,979,775)	P 2,780,968 (	P 10,609,795 (7,064,338)	P 5,195,326 (3,498,696)	P 23,911,830 ( <u>22,463,221</u> )	P - -	P 40,897,730 ( <u>817,956</u> )	P 241,738,525 (58,484,741)
Net carrying amount	<u>P 121,350,000</u>	<u>P 91,464</u>	<u>P 8,919,445</u>	<u>P 5,896,020</u>	<u>P 226,385</u>	<u>P 3,545,457</u>	<u>P 1,696,630</u>	<u>P 1,448,609</u>	<u>P - </u>	<u>P 40,079,774</u>	<u>P 183,253,784</u>
Cost 206,728,900	P 121,350,000	P 7,110,159	P 13,907,143	P 12,458,701	P 2,345,357	P 8,355,463	P 1,523,773	P 23,837,401	P 15,840,903	Р -	р
Accumulated depreciation		(7,110,159)	(4,431,412)	(6,264,033)	(2,345,357)	(7,962,678)	(1,523,773)	(21,648,925)			(51,286,337)
Net carrying amount	<u>P 121,350,000</u>	<u>P -</u>	<u>P 9,475,731</u>	<u>P 6,194,668</u>	<u>p</u>	<u>P 392,785</u>	$\frac{\mathbf{p}}{\mathbf{a}}$	<u>P 2,188,476</u>	P 15,840,903	<u>P</u>	P 155,442,563

A reconciliation of the carrying amounts of property and equipment at the beginning and end of 2023 and 2022 is shown below and in the succeeding page.

	Land	Leaseho improvem		Office ndominium unit	Computer equipment		<sup>2</sup> urniture d fixtures	Transportation equipment		Varehouse equipment		Demo units		nstruction Progress		building - Varehouse		Total
Balance at January 1, 2023, net of accumulated depreciation Additions Disposals - net	P121,350,000		91,464 P 99,779	8,919,445 - -	P 5,896,020 664,186	Р	226,385 15,000		ур 	1,696,630 20,536	Р -	1,448,609	Р -	-	P -	40,079,774	Р	183,253,784 699,722
Reclassification Depreciation charges for the quarter	-	-	16,630) (	- 139,071)	(	(	- 98,520)	- 141,17	<u>/</u> ) (	- <u>897,797</u> )	(	- 116,202)			(	356,174)	()	- 2,554,192)
Balance at March 31, 2023, net of accumulated depreciation	<u>P 121,350,000</u>	<u>P</u>	74,834 <u>P</u>	8,780,375	<u>P 5,771,585</u>	<u>P</u>	142,865	<u>P 3,404,27</u>	<u>9 P</u>	819,369	<u>P</u>	1,332,406	<u>P-</u>		P	39,723,601	<u>P</u>	181,399,312

	Land	Leasehold improvements	Office condominium unit	Computer equipment	Furniture and fixtures	Transportation equipment	Warehouse equipment	Demo units	Construction in Progress	Building - Warehouse	Total
Balance at January 1, 2022, net of accumulated depreciation Additions Disposals - net Reclassification Depreciation charges for the year	P 121,350,000	P - 99,779 - (	P 9,475,731 1	P 6,194,668 3,458,745 - - 3,757,393)	P - 435,611 	P 392,785 3,671,295 ( 274,704) - ( <u>243,919</u> )	P - 3,671,554 - (1,974,924)	P 2,188,476 74,429 	P 15,840,903	P - 25,056,827 - 15,840,903 (	P 155,442,563 36,468,240 ( 274,704 )
Balance at December 31, 2022, net of accumulated depreciation	<u>P 121,350,000</u>	<u>P91,464</u>	<u>P 8,919,445 P</u>	5,896,020	<u>P 226,385</u>	<u>P 3,545,457</u>	<u>P 1,696,630</u>	<u>P 1,448,609</u>	<u>p</u>	<u>P 40,079,774</u>	<u>P 183,253,784</u>
Balance at January 1, 2021, net of accumulated depreciation Additions Disposals - net Reclassification to inventory - net Depreciation charges for the year	P 121,350,000	P - - - - -	P 32,373,014 (21,819,409)	P 4,649,380 3,055,909 - - 1,510,621)	P - - - - -	P 928,261 - - (535,476)	P - - - - -	P 6,675,273 - ( 1,484,911) (3,001,886)	P - 15,840,903 - -	p - - - - -	P 165,975,928 18,896,812 ( 21,819,409 ) ( 1,484,911 ) (6,125,857 )
Balance at December 31, 2021,	D 404 250 000	D	D 0.475 724	D ( 101 ( (0	D	D 200 705	D	D 0400 476	D 45 040 002	D	D 455 440 540

net of accumulated depreciation <u>P 121,350,000</u> <u>P - P 9,475,731</u> <u>P 6,194,668</u> <u>P - P 392,785</u> <u>P - P 2,188,476</u> <u>P 15,840,903</u> <u>P - P 155,442,563</u> Depreciation expense amounting to P2,554,192 for the first quarter of 2023 and P8,382,315, P6,125,857 and P8,950,448 for 2022, 2021 and 2020, respectively, is presented as part of Operating Expenses in the statements of comprehensive income (see Note 15).

In 2022, the Company reclassified certain property and equipment from Construction in Progress to Building – Warehouse amounting to P15,840,903. Meanwhile, in 2021, the Company also made a reclassification of several demo units to commercial stocks, which then went to the normal processing of invoicing goods. The total net carrying value of property and equipment reclassified to inventories amounted to P1,484,911, with no gain or loss recognized.

In 2022, the Company sold certain fully depreciated computer equipment and transportation equipment with net carrying value of P274,704 for P514,994. The related gain amounting to P240,290 is presented as part of Other income under Other Income (charges)- net in the 2022 statement of comprehensive income (see Note 16.1). Meanwhile, in 2021, the Company sold certain condominium unit to a related party under common ownership (see Note 19.5). The total carrying value of the property and equipment sold amounted to P21,819,409 while the gain on sale amounted to P28,894,879, which is presented as part of Other income under Other Income (charges)- net in the 2021 statement of comprehensive income (see Notes 16.1 and 19.5). The Company also sold demo units in 2020 at net carrying amount of P2,156,697. There were no gains or losses arising from this transaction in 2020.

As of December 31, 2021, land amounting to P1,350,000 and office condominium unit amounting to P9,475,732 and other properties owned by the stockholders were mortgaged in favor of local banks to secure credit facilities (see Note 12). There were no items of property, plant and equipment pledged or mortgaged as of December 31, 2022.

As of December 31, 2022 and 2021, the Company's fully depreciated assets amounting to P46,141,843 and P39,531,816, respectively, are still being used in operations.

## 10. LEASES

The Company have existing leases for warehouse and vehicles. The warehouse lease is reflected on the statements of financial position as a right-of-use asset and a lease liability, while the exception of short-term lease and lease of low-value underlying asset is applied to the vehicle leases.

The lease generally imposes a restriction that, unless there is a contractual right for the Company to sublease the asset to another party, the right-of-use asset can only be used by the Company. The lease is either non-cancellable or may only be cancelled by incurring a substantive termination fee. The lease does not contain an option to purchase the underlying lease asset outright at the end of the lease but contains a provision to extend the lease for a further term. The Company is prohibited from selling or pledging the underlying leased assets as security. For such lease, the Company must keep the property in a good state of repair and return the properties in their original condition at the end of the lease. Further, the Company must ensure the leased asset and incur maintenance fees on the office space in accordance with the lease contract.

The Company has only one asset leased, which pertains to warehouse with floor area of 660 square meters. Lease contract provides a monthly rental payment of P182,474 for five years starting January 1, 2019 to December 31, 2023, renewable upon agreement by both parties.

On February 11, 2021, the Company and the lessor agreed to modify the terms of the lease agreement. The modification includes the retroactive revision of the lease term from April 16, 2020 to April 15, 2022. The modification also includes an increase in monthly rental payment to P339,000 from P182,474. Total loss recognized as a result of the lease modification amounted to P1,166,872 and is presented as part of Other Income (Charges) – Net in the 2021 statement of comprehensive income (see Note 16.2).

On June 15, 2022, the Company terminated its lease contract with its lessor.

## 10.1 Right-of-use Asset

The carrying amount of the Company's right-of-use asset and the movements during the year are shown below.

	Notes	March 2023	Dec 2022
Cost			
Balance at beginning of year		P -	P 8,032,662
Effect of lease modification	16.2	<u> </u>	-
Balance at end of year			8,032,662
Accumulated amortization:			
Balance at beginning of year		-	6,861,232
Depreciation and amortization	15	-	1,171,430
Effect of lease modification	16.2		
Balance at end of year			8,032,662
Carrying amount		<u>P - </u>	<u>p</u>

#### **11. TRADE AND OTHER PAYABLES**

This account consists of:

	Note	March 2023	Dec 2022
Trade payables: Third parties Related parties	19.6	P 1,514,745,989	P 1,473,722,474
Deferred output VAT	17.0	1,514,745,989 186,077,708	1,473,722,474 191,127,721
Advances from a related party Accrued expenses Payable to government agencies	19.1	32,633,635 7,151,454 11,705,988	30,923,575 4,530,465 2,504,155
		<u>P 1,752,314,774</u>	<u>P 1,702,808,390</u>

Trade payables are noninterest-bearing and are due within the next reporting period.

Deferred output VAT pertains to the difference between the output tax recognized for transactions with the government under PFRS 15 revenue recognition and output tax recognized based on collection which are already reported and paid to the Bureau of Internal Revenue (BIR).

Accrued expenses represent accrual for direct labor and other expenses which are already incurred but not yet paid as of the end of the reporting period.

Payable to government agencies include withholding taxes, VAT, and the SSS, Home Development Mutual Fund (HDMF), and Philippine Health Insurance Corporation (PHIC) contributions.

#### 12. LOANS AND OTHER BORROWINGS

Loans and other borrowings are broken down as follows:

	Note	March 2023	Dec 2022
Notes payable Trust receipts	12.2 12.1	P 180,536,097	P 181,634,310
1		<u>P 180,536,097</u>	<u>P 181,634,310</u>

Loans and other borrowings are presented in the statements of financial position as follows:

	March 2023	Dec 2022		
Current Non-current	P 180,536,097	P 181,634,310		
	P 180,536,097	<u>P 181,634,310</u>		

As of December 31, 2022, the Company has no outstanding trust receipts and the Company's notes payable amounting to P180,000,000 has no collateral and is under a clean line. In 2021, the notes payable amount to P353,747,910 and trust receipts amounting to P255,467,092 was secured by land and office condominium unit with carrying amounts totaling to P10,825,732 and P33,723,014, respectively, and other properties owned by the stockholders (see Note 9). These are also secured by a corporate guaranty and cross suretyships with the stockholders and various related parties.

A reconciliation of the carrying amounts of loans and other borrowings at the beginning and end of 2022 and 2021 is shown in Note 13.

## 12.1 Liabilities under Letters of Credits and Trust Receipts

In 2021, the Company availed of letter of credits and trust receipt lines with local banks to finance its purchases of inventories (see Note 7). These short-term trust receipts bear fixed interest rates ranging from 4.50% to 7.00% per annum with a maximum term of 180 days. The lines obtained from various banks are being utilized by the Company for the procurement of both local and foreign inventories.

As of December 31, 2022, the Company has no outstanding letter of credit and trust receipts payable.

## 12.2 Notes Payable

Notes payable represent term loans obtained from various local banks to finance its purchases of inventories and for additional working capital requirement of the Company. Notes payable bear an interest ranging from 4.50% to 6.75% per annum with terms ranging from six months to five years in 2022, and 4.50% to 5.25% per annum with terms ranging from six months to five years in 2021 and 2020. The Company's loan agreements do not contain covenant obligations.

Notes payable as of December 31 are broken down as follows:

	March 2023	
Current Non-current	P 180,536,097	P 181,634,310 
	<u>P 180,536,097</u>	<u>P 181,634,310</u>

## 12.3 Interest Expense and Bank Charges

Interest expense on loans and other borrowings amounting to P 3,070,463 in the first quarter of 2023 and P9,195,718, P47,224,754 and P30,697,178 in 2022, 2021 and 2020, respectively, is presented as part of Finance Charges under Other Income (Charges) – net in the statements of comprehensive income (see Note 16.2).

Bank charges paid and incurred for the availment and processing of loans and other borrowings amounted to P 486,994 in the first quarter of 2023 and P3,071,683, P7,549,984 and P6,976,422 in 2022, 2021 and

2020, respectively, and is presented as part of Finance Charges under Other Income (Charges) – Net in the statements of comprehensive income (see Note 16.2).

#### 13. REVENUE

## 13.1 Disaggregation of Revenues

The Company derives revenue from the transfer of goods and services in the following primary geographical markets:

	Sale of Medical Equipment <u>(point in time)</u>	Installation (over time)		Total
<u>March 31, 2023</u> Primary geographical markets Luzon Visayas Mindanao	P 53,573,888 8,443,365 <u>33,146,178</u>	P - - -	Р	53,573,888 8,443,365 33,146,178
	<u>P 95,163,431</u>	<u>P -</u>	<u>P</u>	95,163,431
<u>December 31, 2022</u> Primary geographical markets Luzon Visayas	P 593,478,912 100,478,669	P 649,321,200 26,169,625	Р	1,242,800,112 126,648,294
Mindanao	<u>    182,956,932</u> <u>P   876,914,513</u>	<u>412,395,068</u> P1,087,885,894	P	<u>595,352,000</u> <u>1,964,800,406</u>
	Sale of Medical Equipment (point in time)	Installation (over time)		Total
<u>December 31, 2021</u> Primary geographical markets Luzon Visayas Mindanao	P 842,743,575 33,249,485 131,023,723	P 186,522,529 201,149,452 190,339,653	р 	1,029,266,104 234,398,937 <u>321,363,376</u>
	<u>P1,007,016,783</u>	<u>P 578,011,634</u>	<u>P</u>	1,585,028,417

The Company derives revenue from the transfer of goods and services in the following sectors:

	E	Sale of Medical Equipment <u>bint in time)</u>	Install (overt		Total		
<u>March 31, 2023</u> Customers Private entities Government	Р	3,058,649 92,104,782	P	-	Р	3,058,649 92,104,782	
	<u>P</u>	<u>95,163,431</u>	<u>P</u>	<u> </u>	<u>P</u>	<u>95,163,431</u>	

<u>December 31, 2022</u>				
Customers				
Private entities	P 140,106,119	Р -	Р	140,106,119
Government	736,808,394	1,087,885,893		1,824,694,287
	<u>P 876,914,513</u>	<u>P1,087,885,893</u>	p	1,964,800,406
<u>December 31, 2021</u>				
Customers				
Private entities	P 184,819,204	Р -	Р	184,819,204
Government	822,197,579	<u> </u>		1,400,209,213
	<u>P1,007,016,783</u>	<u>P 578,011,634</u>	<u>P</u>	1,585,028,417

#### 13.2 Contract Balances

The Company recognizes contract assets, due to timing difference of payment and satisfaction of performance obligation, to the extent of satisfied performance obligation on all open contracts as of the end of the reporting period.

Changes in the contract assets and contract liabilities are recognized by the Company when a right to receive payment is already established and upon performance of unsatisfied performance obligation, respectively.

The balance of contract assets and contract liabilities were as follows:

	March 2023	Dec 2022
Contract assets	P1,768,036,154	P1,768,036,154
Contract liabilities	-	-

Contract assets pertains to revenue recognized based on POC that is not yet billed nor collected as of the first quarter of 2023 and December 31, 2022 and 2021. As of the first quarter of 2023 and December 31, 2022 and 2021, there were no impairment of contract assets.

A reconciliation of the movements of contract balances is shown below.

	March 2023 Dec 2022
Contract assets:	
Balance at beginning of year	<b>P 1,768,036,154</b> P 1,195,263,315
Contract assets during the year	- 1,104,276,145
Transfers from contract assets recognized at	
the beginning of year to trade receivables	( <u>47,133,454</u> ) ( <u>531,503,306</u> )
Balance at end of year	<u><b>P 1,720,902,700</b></u> <u>P 1,768,036,154</u>
Contract liabilities:	
Balance at beginning of year	P 21,073,994 P 21,073,994
Revenue recognized that was included in	
contract liabilities at the beginning of year	( <b>21,073,994)</b> ( 21,073,994)
Increase due to cash received	
excluding amount recognized	
as revenue during the year	<u> </u>
Balance at end of year	<u>p -</u> <u>p -</u>

## 14. OPERATING EXPENSES BY NATURE

The details of the Company's operating expenses by nature are shown below.

	Notes	March 2023	March 2022	Dec 2022
Change in inventories		P 62,308,744	P 191,910,142	P 1,581,474,295
Salaries and wages	17.1, 19.8	10,337,016	9,444,919	42,945,779
Professional fees	19.7	4,480,751	5,113,518	18,435,633
Taxes and licenses		1,071,839	3,917,695	14,723,270
Depreciation and				
amortization	9,10	2,554,192	2,139,095	9,553,745
Penalties	-	1,139,819	2,509,866	7,067,571
Freight and handling		2,717,588	1,798,961	6,693,411
Travel and transportation		737,711	749,341	4,771,296
Insurance		297,234	440,495	2,337,642
Representation		760,752	1,162,296	2,059,363
Security and janitorial		542,824	177,761	1,815,667
SSS, HDMF and PHIC				
contribution		523,609	367,289	1,679,517
Utilities and communication		565,242	794,733	1,670,527
Rent	10.3	305,772	745,649	1,479,366
Training and seminars		186,122	-	1,203,973
Provision for ECL	6	450,000	-	1,199,886
Advertising and promotion		80,357	-	1,092,571
Meals		402,843	154,595	1,070,535
Bidding		80,562	145,795	927,752
Repairs and maintenance		252,316	113,796	742,724
Supplies		261,314	67,627	412,307
Association dues		52,436	88,092	276,400
Accommodation		75,801	40,156	298,311
Miscellaneous		<u>1,641,098</u>	2,858,984	2,344,754
		<u>P 91,825,242</u>	P 222,948,380	P1,706,276,295
		<u> </u>	<u> </u>	<u>1 1,700,270,275</u>

The expenses are classified in the statements of comprehensive income as follows:

	M	larch 2023	March 2022	Dec 2022		
Direct costs Operating expenses	P	62,308,744 29,517,198	P 191,910,142 31,038,238	P1,581,474,295 124,802,000		
	<u>P</u>	91,825,242	<u>P 222,948,380</u>	<u>P1,706,276,295</u>		

	Notes	March 2023		March 2022	Dec 2022
Inventories at beginning of year	7	Р	76,924,962	P 120,421,869	P 120,421,869
Net purchases during the year	19.6		98,793,069	230,415,530	1,537,977,388
Inventories at end of period	7	<u>-</u> (	113,409,987)	<u>350,837,399</u> ( <u>158,927,256</u> )	$\underbrace{1,658,399,257}_{( \ \ 76,924,962)}$
		<u>P</u>	62,308,044	<u>P 191,910,143</u>	<u>P1,581,474,295</u>

## 15. OTHER INCOME (CHARGES) – Net

The breakdown of this account follows:

	Notes	M	March 2023		March 2022		Dec 2022
Other income Finance charges Foreign exchanges loss - net Interest income	16.1 16.2 5	Р (	2,250,726 3,557,457) 4,466,563 <u>28,522</u>	Р ( (	5,152,187 3,880,868) 281,576) <u>55,850</u>	P ( (	33,855,682 12,281,409) 23,443,852) <u>245,858</u>
		<u>P</u>	3,188,354	<u>P</u>	1,045,594	( <u>P</u>	<u>1,623,721</u> )

## 15.1 Other Income

Other income includes the following:

	Notes	M	arch 2023	Μ	larch 2022		Dec 2022
Distribution income Rent income Gain on sale of property	19.2 19.4	Р	1,974,949 275,777	Р	4,760,339 391,848	Р	32,047,999 1,567,393
and equipment	9, 19.5						240,290
		<u>P</u>	2,250,726	P	5,152,187	P	33,855,682

## 15.2 Finance Charges

The breakdown of this account follows:

	Notes	M	arch 2023	Μ	arch 2022	]	Dec 2022
Interest expense on loans and borrowings Bank charges	12.3 12.3	Р	3,070,463 486,994	Р	3,164,528 716,340	Р	9,195,718 3,071,683
Interest expense on lease liability	10.4						14,008
		<u>P</u>	3,557,457	<u>P</u>	3,880,868	<u>P</u>	12,281,409

#### **16. EMPLOYEE BENEFITS**

#### 16.1 Salaries and Employee Benefits

Details of salaries and employee benefits are presented below.

	Notes	Μ	larch 2023	Μ	arch 2022		Dec 2022
Short-term employee benefits Post-employment		Р	10,194,033	Р	9,301,936	Р	41,133,739
defined benefit	17.2		142,983		142,983		1,812,040
	15, 19.8	<u>P</u>	10,337,016	<u>P</u>	9,444,919	<u>P</u>	42,945,779

#### 16.2 Post-employment Defined Benefit Plan

(a) Characteristics of the Defined Benefit Plan

In 2022, the Company established a partially funded, tax-qualified, non-contributory post-employment plan that is being administered by a trustee bank that is legally separated from the Company.

The normal retirement age is 60 with a minimum of five years of credited service. The plan also provides that an employee may continue or extend his/her service up to age 64 upon mutual agreement of the employee and the management. Normal retirement benefit shall be a sum equivalent to 22.5 days pay for every year of credited service in accordance with the minimum requirements of the Republic Act 7641, *The Retirement Pay Law.* The post-employment plan covers all regular full-time employees.

#### (b) Explanation of Amounts Presented in the Financial Statements

Actuarial valuations are made periodically to update the retirement benefit costs and amounts of obligation. The last actuarial valuation was made as of December 31, 2021. No actuarial valuation report was obtained from an independent actuary in 2022 as management assessed that there were no significant changes in the retirement profile of the Company's employees and critical actuarial assumptions from the actuarial valuation determined as of December 31, 2021. Accordingly, management used the 2021 actuarial valuation report as the basis for the valuation of the post-employment defined benefit obligation as of December 31, 2022.

The amounts of post-employment defined benefit obligation recognized in the statements of financial position are determined as follows:

		2022		2021
Present value of the obligation Fair value of plan assets	P (	8,839,139 <u>4,920,933</u> )	Р	7,027,099
	<u>P</u>	3,918,206	<u>P</u>	7,027,099

		2022		2021
Balance at beginning of year Current service cost	Р	7,027,099 1,454,361	Р	4,343,118 399,945
Interest expense		357,679		171,987
Actuarial losses (gains) arising from: Experience adjustments		-		2,419,751
Changes in financial assumptions Changes in demographic assumptions		-	(	303,700)
Changes in demographic assumptions			(	4,002)
Balance at end of year	<u>P</u>	<u>8,839,139</u>	<u>P</u>	7,027,099

The movements in the present value of the post-employment defined benefit obligation recognized in the books as of December 31, 2022 is shown below:

The movements in the fair value of the plan assets as of December 31, 2022 are shown below.

Balance at beginning of year Contributions to the plan Remeasurement losses	Р (	- 5,000,000 <u>79,067</u> )
Balance at end of year	<u>P</u>	4,920,933

The fair values of the investments in unit investment trust fund are determined based on quoted market prices in active markets (classified as Level 1 of the fair value hierarchy). The Company's plan asset as of December 31, 2022 includes cash and investments in unit investment trust fund amounting to P127 and P4,920,806, respectively (see Note 19.9).

Plan assets do not comprise any of the Company's own financial instruments or any assets occupied and/or used in operations.

The components of amounts recognized in profit or loss and in other comprehensive income in respect of the defined benefit post-employment plan are as follows:

		2022		2021		2020
Reported in profit or loss: Current service cost Interest expense	P	1,454,361 357,679	Р	399,945 171,987	Р	371,248 175,042
	<u>P</u>	1,812,040	<u>P</u>	571,932	<u>P</u>	<u>546,290</u>
Reported in other comprehensive loss: Actuarial losses (gains) arising from: Remeasurement of						
plan asset Experience adjustments Changes in financial	Р	79,067 -	Р	- 2,419,751	Р	- 146,480
assumptions		-	(	303,700)		277,662
Changes in demographic assumptions			(	4,002)		
	<u>P</u>	79,067	<u>P</u>	<u>2,112,049</u>	<u>P</u>	424,142

Current service cost and interest expense is presented as part of Salaries and wages under Operating Expenses in the statements of comprehensive income (see Note 15).

Amounts recognized in other comprehensive income were included within items that will not be reclassified subsequently to profit or loss.

In determining the amounts of the defined benefit post-employment obligation, the following significant actuarial assumptions were used:

	2022	2021	2020
Discount rates	5.09%	5.09%	3.96%
Expected rate of salary increases	3.00%	3.00%	3.00%

Assumptions regarding future mortality experience are based on published statistics and mortality tables. The average remaining working lives of an individual retiring at the age of 60 is 21.7 years, 22.7 years and 21.8 years in 2022, 2021 and 2020, respectively.

These assumptions were developed by management with the assistance of an independent actuary. Discount factors are determined close to the end of each reporting period by reference to the interest rates of zero-coupon government bonds with terms to maturity approximating the terms of the post-employment obligation. Other assumptions are based on current actuarial benchmarks and management's historical experience.

#### (c) Risks Associated with the Retirement Plan

The plan exposes the Company to actuarial risks such as interest rate risk, longevity risk and salary risk.

#### (i) Interest Risks

The present value of the defined benefit obligation is calculated using a discount rate determined by reference to market yields of government bonds. Generally, a decrease in the interest rate of a reference government bond will increase the plan obligation.

#### (ii) Longevity and Salary Risks

The present value of the defined benefit obligation is calculated by reference to the best estimate of the mortality of the plan participants both during and after their employment, and to their future salaries. Consequently, increases in the life expectancy and salary of the plan participants will result in an increase in the plan obligation.

#### (d) Other Information

The information on the sensitivity analysis for certain significant actuarial assumptions, and the timing and uncertainty of future cash flows related to the retirement plan are described below.

#### (i) Sensitivity Analysis

The following table summarizes the effects of changes in the significant actuarial assumptions used in the determination of the defined benefit obligation as of December 31, 2022 and 2021:

	Impact	Impact on Retirement Benefit Obligation					
	Change in	In	crease in	Decrease in			
	Assumption	As	sumption	Assumption			
December 31, 2022 Discount rate Salary growth rate	+/- 1.00% +/- 1.00%	(P	251,665) 328,451 (	P 324,583 (258,355)			
<u>December 31, 2021</u> Discount rate Salary growth rate	+/- 1.00% +/- 1.00%	(P	235,615) 269,480 (	P 266,505 242,321)			

The sensitivity analysis, as presented above, is based on a change in an assumption while holding all other assumptions constant. This analysis may not be representative of the actual change in the defined benefit obligation as it is unlikely that the change in assumptions would occur in isolation of one another as some of the assumptions may be correlated. Furthermore, in presenting the sensitivity analysis, the present value of the defined benefit obligation has been calculated using the projected unit credit method at the end of the reporting period, which is the same as that applied in calculating the defined benefit obligation recognized in the statements of financial position.

The methods and types of assumptions used in preparing the sensitivity analysis did not change compared to the previous years.

#### (ii) Asset-liability Matching Strategies

To efficiently manage the retirement plan, the Company ensures that the investment positions are managed in accordance with its asset-liability matching strategy to achieve that long-term investments are in line with the obligations under the retirement scheme. This strategy aims to match the plan assets to the retirement obligations by investing in long-term fixed interest securities (i.e., government or corporate bonds) with maturities that match the benefit payments as they fall due and in the appropriate currency. The Company actively monitors how the duration and the expected yield of the investments are matching the expected cash outflows arising from the retirement obligations.

In view of this, investments are made in reasonably diversified portfolio, such that the failure of any single investment would not have a material impact on the overall level of assets. A large portion of the plan assets as of December 31, 2022 consists of medium-term debt securities. The Company believes that these debt securities offer the best returns over the long term with an acceptable level of risk.

(iii) Funding Arrangements and Expected Contributions

As of December 31, 2022, the plan is underfunded by P3,918,206.

The maturity profile of undiscounted expected benefit payments from the plan as of December 31 are as follows:

		2022		2021		2020
More than one year to five years More than five years	P	6,803,232 2,125,662	Р	6,354,803 1,548,390	Р	3,238,337 1,620,471
	<u>P</u>	8,928,894	<u>P</u>	7,903,193	<u>P</u>	4,858,808

The weighted average duration of the defined benefit obligation at the end of the reporting period is 5.0 years, 3.6 years and 5.6 years in 2022, 2021 and 2020, respectively.

#### **17. CURRENT AND DEFERRED TAXES**

The components of tax expense relating to profit or loss and other comprehensive income follow:

		2022		2021
Reported in profit or loss				
Current tax expense:				
Regular corporate income tax				
(RCIT) at 25% in 2022 and				
2021, and 30% in 2020	Р	70,151,757	Р	46,315,610
Final tax at 20% and 15%		49,172		25,582
Effect of change in income				
tax rate			(	3,788,827)
		70,200,930		42,552,365
Deferred tax income relating to:				
Origination and reversal of				
temporary differences	(	5,272,395)	(	3,828,037)
Effect of change in income				
tax rate		-		1,519,836
	(	<u>5,272,395</u> )	(	<u>2,308,201</u> )
	P	64,928,534	Р	40,244,164

	2022			2021		
Reported in other comprehensive loss Deferred tax expense (income) relating to:						
Origination and reversal of temporary differences	(P	19,767)	(P	528,012)		
Effect of change in income tax rate				43,414		
	( <u>P</u>	<u> </u>	( <u>P</u>	484,598)		

A reconciliation of tax on pretax profit computed at the applicable statutory rates to tax expense reported in the statements of profit or loss follows:

		2022		2021
Tax on pretax profit at 25% in 2022 and 2021, and 30% in 2020	Р	64,225,098	Р	52,468,916
Adjustment for income subjected to lower tax rates Effect of change in income tax rate	(	12,293)	( (	14,319) 2,268,991)
Tax effects of: Non-deductible expenses IPO expenses charged		715,729		915,781
against APIC			(	10,857,223)
T	п	(1 029 524	р	40 244 164

Tax expense**P** 64,928,534**P** 40,244,164Components of the net deferred tax assets as presented in the statement of financial position<br/>as of December 31 follow:

		2022	Dec 2022
Unrealized foreign exchange loss (gain) – net	Р	5,802,769	P5,802,769
Unamortized past service cost	(	886,410)	(886,410)
Impairment losses on trade and	× ×	, ,	
other receivables		8,554,260	8,554,260
Post-employment benefit obligation		1,865,961	1,865,961
Right-of-use assets and			
lease liabilities – net		-	-
Provision for inventory obsolescence		2,127,883	2,127,883
	<u>P</u>	17,464,463	<u>P 17,464,463</u>

	Profit or Loss					
	2022		2021		2020	
Unrealized foreign exchange						
loss (gain) – net	( P	5,812,055)	Р	1,046,400	(P	1,037,114)
Unamortized past service cost		886,410		-		-
Impairment losses on trade and						
other receivables	(	299,972)	(	3,854,310)	(	P110,468)
Post-employment benefit obligation	Ì	89,419)	<b>`</b>	30,758	Ì	163,886)
Right-of-use assets and	,	. ,				- ,
lease liabilities – net		42,641		43,374	(	29,609)
Provision for inventory obsolescence				425,577		
Deferred tax income	( <u>P</u>	<u>5,272,395</u> )	( <u>P</u>	<u>2,308,201</u> )	( <u>P</u>	<u>1,341,077</u> )
		Other	Com	prehensive I	ncon	ne
		2022		2021		2020
Post-employment benefit obligation	( <u>P</u>	<u> </u>	( <u>P</u>	<u>484,598</u> )	( <u>P</u>	127,243)

Movements in net deferred tax assets for the years ended December 31 presented in profit or loss and other comprehensive income follow:

The Company is subject to the minimum corporate income tax (MCIT), which is computed at 1% in 2022 and 2021 and 2% in 2020 of gross income net of allowable deductions, as defined under the tax regulations, or RCIT, whichever is higher. No MCIT was reported in 2022, 2021 and 2020 as the RCIT was higher than MCIT in those years.

In 2022, 2021 and 2020, the Company claimed itemized deductions in computing for its income tax due.

#### **18. RELATED PARTY TRANSACTIONS**

The Company's related parties include its stockholders, related parties under common ownership and key management personnel as described below.

			Amount of Transactions		Outs	nces	
	Notes	2022	2021	2020	2022	2021	2020
Related Parties under Common Ownership							
Advances – net	19.1	P 33,051,281	P 9,614,666	Р -	(P30,923,575)	P 9,614,666	Р -
Distribution income	19.2	28,764,803	15,343,997	15,796,442	-	15,343,997	-
Sale of medical equipment	19.3	142,731	3,931,709	19,692,052	-	3,958,301	-
Rent income	19.4	1,460,250	1,460,250	1,460,250	-	1,460,250	-
Sale of property and							
equipment	19.5	-	50,714,288	-	-	-	-
Purchases	19.6	-	5,540,099	-	-	( 5,540,099)	-
Management fee	19.7	12,500,000	12,500,000	10,759,063	-	-	-
Stockholders							
Cash dividends	20.2	25,444,724	255,000,000	-	-	-	-
Key Management Personnel							
Compensation	19.8	21,627,540	15,846,743	10,035,240	-	-	-
Retirement Benefit Plan	19.9	4,920,933	-	-	4,920,000	-	-

The balances from these transactions are generally payable in cash on demand, unsecured and noninterest bearing. Due to the short duration of the payment to related parties, management considers their carrying amounts to be a reasonable approximation of their fair values. Further, the management believes that such balances of receivables, if there are any, can be collected; hence, not impaired.

## 18.1 Advances to and from Related Party

The Company transferred funds to and from Asya Medika Inc. (AMI), a related party under common ownership, for working capital purposes. These advances are noninterest-bearing, unsecured and have no definite repayment terms. The gross outstanding balance of advances to a related party as of December 31, 2022 amounted to P211,394,103. In 2022, the Company also borrowed funds from AMI amounting to P242,317,678 as the gross outstanding balance of advances from a related party.

Meanwhile, the gross outstanding balance of advances to a related party as of December 31, 2021 amounted to P82,111,949, while the Company's outstanding balances of advances from a related party amounted to P72,497,283. As agreed by both parties, the advances to and from AMI are offset and is presented as Advances from a related party under Trade and Other Payables as of December 31, 2022 and Advances to a related party under Trade and Other Receivables account as of December 31, 2021 in the statements of financial position (see Notes 11 and 6).

## 18.2 Distribution Income

The Company has an agreement with AMI for warehousing and logistics services. In exchange for the warehousing and logistics services, AMI is required to pay distribution fee equivalent to 6% of net sales starting January 2023.

The distribution of income is presented as part of Other Income under Other Income (Charges) – net in the statements of comprehensive income (see Note 16.1). The outstanding receivables coming from this transaction as of December 31, 2021 is presented as part of Trade receivables is presented as part of Trade receivables under Trade and Other Receivables in the 2023 statement of financial position (see Note 6). There were no outstanding balance arising from this transaction as of March 31, 2023.

## 18.3 Sale of Medical Equipment

The Company has sold various medical equipment to AMI amounting to P142,731, P3,931,709 and P19,692,052 in 2022, 2021 and 2020, respectively. The sales were made at a 5% mark-up on cost. These are presented as part of Revenues in the statements of comprehensive income. The Company's receivable to AMI relating to this sale of medical equipment remained outstanding as of December 31, 2021 (see Note 6). There were no outstanding balances arising from this transaction as of December 31, 2022.

#### 18.4 Rent Income

The Company has a lease agreement with AMI for the rental of office with a total rent income amounting to P1,460,250 were recognized in 2022, 2021 and 2020, respectively. The rent income is presented as part of Other Income under Other Income (Charges) – net in the statements of comprehensive income (see Note 16.1). The Company's receivable to AMI relating to these rentals remained outstanding as of December 31, 2021 (see Note 6). There were no outstanding balance as of December 31, 2022.

## 18.5 Sale of Property and Equipment

In 2021, the Company sold a condominium unit with a total carrying value of P21,819,409. The gain on sale amounted to P28,894,879 and is presented as part of Finance and Other Income under Other Income (Charges) – net in the 2021 statement of comprehensive income (see Notes 9 and 16.1). There are no outstanding receivables from AMI as of December 31, 2021 relating to this transaction.

## 18.6 Purchases

The Company purchases various merchandise items from AMI with similar transaction prices and terms under exact business circumstances with third parties. These transactions are presented as part of net purchases during December 31, 2021 (see Note 15). The outstanding payables from these transactions as of December 31, 2021 are presented as part of Trade payables under Trade and Other Payables account in the 2021 statement of financial position (see Note 11). There were no similar transactions in 2022 and 2020.

## 18.7 Management Fee

The Company entered into a management agreement with a related party under common ownership, whereby the latter shall provide the Company with technical guidance in terms of management of the Company's operation including professional advice on financial, treasury and operational matters that would benefit the Company's current operations, future growth and expansion, and plans strategic financing methods, procedures and practices that would benefit the Company's financial position and assistance on overall activities to help ensure that the Company is within the prescribed limits set by law and its corporate policies. In consideration of these services, the Company pays the latter with management fees based on the amount billed on a monthly basis.

The amount of management fees incurred in 2022, 2021 and 2020 is presented as part of Professional fees under Operating Expenses in the statements of comprehensive income (see Note 15). There were no outstanding balance arising from this transaction as of December 31, 2022.

#### 18.8 Key Management Personnel Compensation

The compensation of key management personnel, which is presented as part of Salaries and Wages under operating expenses in the statement of comprehensive income (see Notes 5 and 17), are broken down as follows:

	<u>March 2023</u>		March 2022		Dec 2022	
Salaries and wages 13 <sup>th</sup> month pay Post-employment defined benefit	P	4,133,913 340,286 <u>82,440</u>	P	4,704,637 353,762 76,582	Р 	19,126,683 1,311,188 1,189,669
	<u>P</u>	4,556,639	P	<u>5,134,981</u>	<u>p</u>	21,627,540

There is no outstanding payable relating to compensation as of December 31, 2022 and 2021.

#### 18.9 Retirement Benefit Plan

The Company's retirement fund for its post-employment defined benefit plan is administered and managed by a trustee bank. The fair value of the plan asset as of December 31, 2022, disclosed under Note 17.2.

#### 19. EQUITY

#### 19.1 Capital Stock

Capital stock consists of:

		Shares			Amount	
	2022	2021	2020	2022	2021	2020
Common shares – P0.25 par value Authorized share capital	4,000,000,000	4,000,000,000	400,000 <b>F</b>	• 1,000,000,000	P 1,000,000,000 P	400,000,000
Issued and outstanding Balance at beginning of year	2,750,000,800	400,000	400,000	687,500,200	400,000,000	400,000,000
Increase in number of shares as a result of stock split	-	1,599,600,000	-	-	-	-
Issued during the year		1,150,000,800		-	287,500,200	-
	2,750,000,800	2,750,000,800	400,000 <b>P</b>	<b>687,500,200</b>	<u>P 687,500,200</u> <u>P</u>	400,000,000

On July 16, 2018, the Company amended its Articles of Incorporation to increase its authorized capital stock from P50.0 million divided into 50,000 shares with a par value of P1,000 per share to P400.0 million divided into 400,000 shares with a par value of P1,000 per share. The application for increase in authorized capital stock was approved by the SEC on January 22, 2019.

On July 2, 2021, the Company's BOD approved the increase in authorized capital stock from P400,000,000 divided into 400,000 common shares with par value of P1,000 per share to P1,000,000,000 divided into 4,000,000,000 common shares with par value of P0.25 per share.

In consideration of the increase in the Company's authorized capital stock, the Company received P37,500,000 of additional investment from its stockholders. The Company's application for the increase in authorized capital stock was submitted to SEC on July 14, 2021, and has been approved and certified by SEC on July 27, 2021.

On August 31, 2021, the Company applied for the registration of its 2,750,000,800 common shares with the SEC which was approved on October 12, 2021. On September 13, 2021, the Company applied for listing of the Company's shares on the PSE. The PSE approved the Company's application for the listing of its common shares on October 18, 2021.

On December 7, 2021, the Company, by way of a primary offering (IPO), sold 550,000,000 of its common stock (Offer Share) at an offer price of P2.30 per Offer Share, and generated gross proceeds of P1,265,000,000 from such IPO, net of IPO expenses amounting to P58,076,037. IPO expenses amounting to P43,428,891 and P14,647,146 were charged to APIC and operating expenses, respectively.

As of December 31, 2022 and 2021, the Company's number of shares registered total 2,750,000,800 with par value of P0.25 per share and closed at a price of P0.69 and P1.29, respectively.

On December 28, 2022, the Company reacquired 839,000 common shares from its stockholders for P813,240, which is presented as Treasury Shares in the 2022 statement of financial position. The Company's retained earnings are restricted to the extent of the cost of the treasury shares as of the end of the reporting period.

## 19.2 Retained Earnings

On December 26, 2018, the Company declared cash dividends amounting to P130,000,000 to stockholders from the unappropriated retained earnings. Dividends payable amounting to P4,567,500 from this transaction remained outstanding as of December 31, 2019 and in 2020.

On June 23, 2021, the Company declared cash dividend amounting to P255,000,000 or P637.50 per share to stockholders of record as of June 30, 2021. The cash dividends were paid on August 18, 2021 and November 9, 2021.

On May 24, 2022, the Company declared cash dividends amounting to P16,963,150 or P0.0061 per share in favor of all stockholders of record as of May 24, 2022. The cash dividends were fully paid on June 28, 2022.

On August 17, 2022, the Company declared cash dividend amounting to P8,481,575 or P0.0031 per share in favor of all its stockholders of record date as of September 1, 2022. The cash dividends were paid on September 22, 2022.

## 20. EARNINGS PER SHARE

Earnings per share were computed as follows:

	March 2023		March 2022		Dec 2022	
Net profit for the year Divided by the weighted average number of outstanding	Р	5,670,466	Р	28,470,668	Р	191,971,856
common shares Basic and diluted earnings per share	<u> </u>	<u>,749,043,444</u> 0.00	P	2,750,800,00 0.01	P	2,749,993,904 0.07

The number of weighted average number of outstanding shares for 2020 has been adjusted for the stock split that occurred in 2021 (see Note 20.1).

The Company has no potential dilutive common shares as of December 31, 2022, 2021 and 2020.

## 21. COMMITMENTS AND CONTINGENCIES

The following are the significant commitments and contingencies involving the Company:

#### 21.1 Unused Credit Line

The Company has unused credit line amounting to P1,642,030,062 and P2,009,318,657, as of December 31, 2022 and 2021, respectively.

#### 21.2 Others

In the normal course of business, the Company makes various commitments and incurs certain contingent liabilities that are not given recognition in the financial statement. As of December 31, 2022, 2021 and 2020, the management believes that losses, if any, that may arise from these commitments and contingencies will not have material effects on the financial statements.

## 22. RISK MANAGEMENT OBJECTIVES AND POLICIES

The Company is exposed to a variety of financial risks in relation to financial instruments. The Company's financial assets and liabilities by category are summarized in Note 24. The main types of risks are market risk, credit risk and liquidity risk.

The Company's risk management, in close cooperation with the BOD, and focuses on actively securing the Company's short-to-medium term cash flows by minimizing the exposure to financial markets.

The Company does not actively engage in the trading of financial assets for speculative purposes nor does it write options. The most significant financial risks to which the Company is exposed to are described below and in the succeeding paragraphs.

## 22.1 Market Risk

The Company is exposed to market risk through its use of financial instruments and specifically to foreign currency risk and interest rate risk, which result from both its operating, investing and financing activities.

(a) Foreign Currency Risk

Most of the Company's transactions are carried out in Philippine pesos, its functional currency. Exposures to currency exchange rates arise from the Company's overseas purchases, which are primarily denominated in U.S. dollars (USD). The liability covering the inventory purchases is covered by Letter of Credits, which are subsequently closed to Philippine peso translations. The Company also holds U.S. dollar-denominated cash in banks.

To mitigate the Company's exposure to foreign currency risk, non-Philippine peso cash flows are monitored.

Foreign currency-denominated cash in banks, translated into Philippine pesos at the closing rate, amounted to P5,219,694 and P6,623,055 as of December 31, 2022 and 2021, respectively. However, the management believes the related foreign currency risk exposure is not significant.

(b) Interest Rate Risk

As of December 31, 2022, 2021 and 2020, the Company is exposed to changes in market interest rates through its cash in banks, which are subject to variable interest rates. However, management believes that the related interest rate risk exposure is not significant. All other financial assets and financial liabilities are either non-interest-bearing or subject to fixed interest rates.

#### 22.2 Credit Risk

Credit risk is the risk that a counterparty may fail to discharge an obligation to the Company. The Company is exposed to this risk for various financial instruments arising from selling goods and services to customers and placing deposits with banks.

The Company continuously monitors defaults of customers and other counterparties, identified either individually or by group, and incorporates this information into its credit risk controls. The Company's policy is to deal only with creditworthy counterparties.

	Notes	March 2022	Dec 2022
Cash	5	P 247,342,173	P 102,717,511
Trade and other			
receivables – net	6	1,385,349,758	1,499,310,383
Contract assets	14.2	1,720,902,700	1,768,036,154
Bid and construction bonds	8	3,424,485	3,424,485
Guarantee deposits		2,366,122	2,366,122
Rental and other deposits	8	635,073	626,723
1		P3,360,020,311	<u>P3,376,481,378</u>

The maximum credit risk exposure of financial assets is the carrying amount of the financial assets as shown in the statements of financial position or in the detailed analysis provided in the notes to the financial statements, as summarized below.

None of the Company's financial assets are secured by collateral or other credit enhancements, except for cash in banks as described below.

#### (a) Cash in Banks

The credit risk for cash is considered negligible since the counterparties are reputable banks with high quality external credit ratings. Cash in banks are insured by the Philippine Deposit Insurance Corporation up to a maximum coverage of P500,000 for every depositor per banking institution.

#### (b) Trade and Other Receivables and Contract Assets

The Company applies simplified approach in measuring ECL which uses a lifetime loss allowance for all Trade and Other Receivables, excluding advances to suppliers and advances subject for liquidation, and Contract Assets. The Company's trade and other receivables are assessed individually or on a per customer basis and the contracts assets are assessed on a per project basis.

To measure the ECL, trade receivables have been grouped based on credit risk characteristics and the days past due (age buckets).

The expected loss rates for trade receivables are based on the payment profiles of sales over a period of 5 years before December 31, 2022, 2021 and 2020 respectively, and the corresponding historical credit losses experienced within such period. The historical loss rates are adjusted to reflect current and forward-looking information on macroeconomic factors affecting the ability of the customers to settle the receivables.

<u>Days past due</u>	Expected loss rate	Gross carrying amount		Lo	oss allowance
<u>December 31, 2022</u>					
0-120	0.00%	Р	720,558,402	Р	-
121 - 180	0.00%		126,403,994		-
181 – 365	0.00%		152,020,025		-
Above 365	13.15%		532,319,472		34,217,038
<u>December 31, 2021</u>		<u>P</u>	1,531,301,893	<u>P</u>	34,217,038
0-120	0.00%	Р	784,874,142	Р	-
121 - 180	0.00%		107,006,138		-
181 – 365	0.00%		180,877,069		-
Above 365	12.94%		255,063,580		33,017,152
		<u>P</u>	1,327,820,929	<u>p</u>	33,017,152

On that basis, the loss allowance as of December 31, 2022 and 2021 was determined based on days past due for trade receivables as follows:

With respect to trade receivables from NG amounting to P918,723,559 and P835,307,453 as of December 31, 2022 and 2021, respectively, and contracts assets amounting to P1,768,036,154 and P1,195,263,315 as of December 31, 2022 and 2021, respectively, the Company assessed the ECL based on the latest external credit rating provided by Standard and Poor's (S&P) for the Philippines which evaluates the current and historical information and assesses the potential impact foreseeable future events as basis for the credit ratings. Management used S&P's rating of "BBB", which has an equivalent loss rate of 0.11%, 0.11% and 0.21% as of December 31, 2022, 2021 and 2020, respectively. Such rating resulted to a negligible loss allowance as of December 31, 2022, 2021 and 2020, and therefore no longer recognized.

ECL for advances to a related party are measured and recognized using the liquidity approach. Management determines possible impairment based on the counterparties' ability to repay the receivables upon demand at the reporting date taking into consideration the historical defaults from the counterparties. Management assessed that the outstanding receivables from related parties as of December 31, 2022 and 2021 are recoverable. Since such counterparties are assessed to have a capacity to pay the receivables upon demand and there was no historical default experience noted. Hence, no impairment is necessary as at December 31, 2022 and 2021.

#### (c) Bid and Construction Bonds, Guarantee Deposits, and Rental and Other Deposits

The credit risk for bid and construction bonds, guarantee deposits, and rental and other deposits are considered negligible due to low credit risk and insignificant value of the balance. Guaranty deposits represent deposits arising from car lease contract that will be refunded at the end of the lease term.

## 22.3 Liquidity Risk

The Company manages its liquidity needs by carefully monitoring scheduled debt servicing payments for long-term financial liabilities as well as cash outflows due in a day-to-day business. Liquidity needs are monitored in various time bands, on a day-to-day and week-to-week basis, as well as on the basis of a rolling 30-day projection. Long-term liquidity needs for a six-month and one-year period are identified monthly.

The Company maintains cash to meet its liquidity requirements for up to 60-day periods. Excess cash is invested in time deposits and short-term marketable securities.

As of December 31, 2022 and 2021, the Company's financial liabilities (except lease liabilities – see Note 10.2) have contractual maturities, which are presented below.

	Cu	rrent	Non-current		
	Within	6 to 12	1 to 5	More than	
	6 Months	Months	Years	5 Years	
<u>December 31, 2022</u>	P 188,377,008 P 188,377,008	P -	р	Р -	
Loans and other borrowings		1,485,928,296		-	
Trade and other payables		<u>P 1,485,928,296</u>	<u>р</u>	<u>Р</u> -	
<u>December 31, 2021</u>	P 508,686,359	P 92,855,168	P 72,185,579		
Loans and other borrowings		1,234,553,254			
Trade and other payables	<u>P 508,686,359</u>	P 1,327,408,422	<u>P 72,185,579</u>		

The contractual maturities presented above reflect the gross cash flows, which may differ from the carrying values of the liabilities at the end of the reporting periods.

#### 23. CATEGORIES OF FINANCIAL ASSETS AND FINANCIAL LIABILITIES

#### 23.1 Carrying Amounts and Fair Values by Category

The Company's financial assets and financial liabilities carried at amortized cost as presented in the statements of financial position are short-term in nature and are equal to their fair values as at those dates. Because of this, no further comparison of these carrying values and fair values is presented.

See Note 2.4 for the description of the accounting policies for each category of financial instruments including the determination of fair values. A description of the Company's risk management objectives and policies for financial instruments is provided in Note 23.

#### 23.2 Offsetting of Financial Assets and Financial Liabilities

Except as discussed in Note 19.1, the Company has not set-off financial instruments in 2022 and 2021 and does not have relevant offsetting arrangements as of the end of the reporting periods. Currently, financial assets and financial liabilities are settled on a gross basis; however, each party to the financial instrument will have the option to settle all such amount on a net basis in the event of default of the other party through approval by both parties' BOD and stockholders.

#### 24. FAIR VALUE MEASUREMENT AND DISCLOSURES

## 24.1 Fair Value Hierarchy

In accordance with PFRS 13, *Fair Value Measurement*, the fair value of financial assets and financial liabilities and non-financial assets, which are measured at fair value on a recurring or non-recurring basis and those assets and liabilities not measured at fair value but for which fair value is disclosed in accordance with other relevant PFRS, are categorized into three levels based on the significance of inputs used to measure the fair value. The fair value hierarchy has the following levels.

- Level 1: quoted prices (unadjusted) in active markets for identical assets or liabilities that an entity can access at the measurement date;
- Level 2: inputs other than quoted prices included within Level 1 that are observable for the asset or liability, either directly (i.e., as prices) or indirectly (i.e., derived from prices); and,
- Level 3: inputs for the asset or liability that are not based on observable market data (unobservable inputs).

The level within which the asset or liability is classified is determined based on the lowest level of significant input to the fair value measurement.

For purposes of determining the market value at Level 1, a market is regarded as active if quoted prices are readily and regularly available from an exchange, dealer, broker, industry group, pricing service, or regulatory agency, and those prices represent actual and regularly occurring market transactions on an arm's length basis.

#### 24.2 Financial Instruments Measurement at Fair Value

The Company has no financial assets and financial liabilities measured at fair value as of December 31, 2022 and 2021.

#### 24.3 Financial Instruments Measured at Amortized Cost for which Fair Value is Disclosed

The table below and in the succeeding page summarizes the fair value hierarchy of the Company's financial assets and financial liabilities, which are not measured at fair value in the statements of financial position but for which fair value is disclosed.

		Level 1		Level 2	Level 3	Total
December 31, 2022						
Financial assets:						
Cash	Р	102,717,511	Р	-	Р -	P 102,717,511
Trade and other receivables - net		-		-	1,499,310,382	1,499,310,382
Bid and construction bonds		-		-	3,424,485	3,424,485
Guarantee deposits		-		-	2,366,122	2,366,122
Rental and other deposits		-		-	626,723	626,723
	<u>P</u>	102,717,511	<u>P</u>		<u>P 1,505,727,712</u>	<u>P 1,608,445,223</u>
Financial liabilities:						
Trade and other payables	Р	-	Р	-	P 1,485,928,296	P 1.485.928.296
Loans and other borrowings		-		-	181,634,311	181,634,311
	<u>P</u>		<u>P</u>		<u>P 1,667,562,607</u>	<u>P 1,667,562,607</u>

	Level 1	Level 2	Level 3	Total
December 31, 2021 Financial assets:				
Cash	P 930,811,224	Р -	Р -	P 930,811,224
Trade and other receivables - net	-	-	1,305,099,625	1,305,099,625
Bid and construction bonds	-	-	3,424,485	3,424,485
Guarantee deposits	-	-	2,366,122	2,366,122
Rental and other deposits			489,493	489,493
	<u>P 930,811,224</u>	<u>p_</u>	<u>P 1,311,379,725</u>	<u>P 2,242,190,949</u>
Financial liabilities:				
Trade and other payables	Р -	Р -	P 1,234,553,254	P 1,234,553,254
Loans and other borrowings			647,705,283	647,705,283
	Р -	Р -	P 1,882,258,537	P 1,882,258,537

For financial assets and financial liabilities with fair values included in Level 1, management considers that the carrying amounts of those short-term financial instruments approximate their fair values.

#### 25. CAPITAL MANAGEMENT OBJECTIVES, POLICIES AND PROCEDURES

The Company's capital management objectives are to ensure the Company's ability to continue as a going concern and to provide an adequate return to shareholders by pricing products and services commensurate with the level of risk.

The Company monitors capital on the basis of the carrying amount of equity as presented in the statements of financial position. The Company also sets the amount of capital in proportion to its overall financing structure, i.e., equity and financial liabilities. The Company manages the capital structure and adjusts it in the light of changes in economic conditions and the risk characteristics of the underlying assets. To maintain or adjust the capital structure, the Company may adjust the number of dividends paid to shareholders, issue new shares or sell assets to reduce debt.

# 26. SUPPLEMENTARY INFORMATION REQUIRED BY THE BUREAU OF INTERNAL REVENUE

Presented in the succeeding pages is the supplementary information on taxes, duties and license fees paid or accrued during the taxable year, which is required by the BIR under Revenue Regulation (RR) No. 15-2010 and RR No. 34-2020 to disclosed as part of the notes to financial statements. This supplementary information is not a required disclosure under PFRS.

#### 26.1 Requirements Under RR No. 15-2010

The information on taxes, duties and license fees paid or accrued during the taxable year required under RR 15-2010 are as follows:

#### (a) Output VAT

The Company's VATable sales for the taxable year 2022 are as follows:

	Tax Base	Output VAT
VATable sales Sale to Government	P 177,953,040 1,210,465,405	P 21,354,365 145,255,848
	<u>P1,388,418,445</u>	<u>P 166,610,213</u>

The Company has no exempt sales and no zero-rated sale transactions during the year.

The tax base is included as part of Revenues in the 2022 statement of comprehensive income. Furthermore, the tax base is based on the Company's gross receipts for the taxable year, hence, may not be the same amount presented in the 2022 statement of comprehensive income. Deferred output VAT for the year amounted to P191,127,721.

(b) Input VAT

The movements in input VAT in 2022 is summarized below.

Balance at beginning of year	P 79,893,428
Domestic purchase of service	26,887,064
Goods other than for resale or manufacture	91,651,215
Importation of goods other than capital goods	13,086,686
VAT withheld to Government	66,261,984
Applied against output VAT	( <u>174,512,515</u> )

Balance at end of year

#### <u>P103,267,862</u>

The outstanding net input VAT amounting to P103,267,862 as of December 31, 2022 is presented as part of Prepayments and Other Assets in the 2022 statement of financial position.

(c) Taxes on Importation

In 2022, the total landed cost of the Company's imported inventory for use in business amounted to P3,793,097. This includes customs duties and tariff fees totaling P2,021,835.

(d) Excise Tax

The Company did not have any transaction in 2022 which is subject to excise tax.

(e) Documentary Stamp Tax

The Company incurred documentary stamp tax in 2022 broken down as follows:

Others		<u>198,879</u> 2,328,198
		, ,
On bank loans	Р	2,129,319

#### (f) Taxes and Licenses

The details of Taxes and Licenses account is broken down as follows:

Permits and licenses	Р	8,781,282
Documentary stamp tax		2,328,198
Real estate tax		1,338,393
IPO-related fees		397,320
Registration fee		230,907
Insurance		14,126
Others		1,633,044
	P	
	<u>P</u>	<u>14,723,270</u>

#### (g) Withholding Taxes

The details of total withholding taxes for the year ended December 31, 2022 are shown below.

Expanded Compensation and employee benefits	Р	12,016,193 6,781,571
	P	18,797,764

The Company has no income payments subject to final withholding tax in 2022.

(b) Deficiency Tax Assessments and Tax Cases

As of December 31, 2022, the Company has no final deficiency tax assessment from the BIR nor does it have tax cases outstanding or pending in courts or bodies outside the BIR in any of the open taxable years.

## 26.2 Requirements Under RR No. 34-2020

RR No. 34-2020 prescribes the guidelines and procedures on the submission of BIR Form No. 1709, transfer pricing documentation and other supporting documents for related party transactions. The Company is not covered by these requirements as the Company did not fall in any of the categories identified under Section 2 of RR No. 34-2020.

## Financial Highlights and Key Performance Indicators

The table below shows comparative consolidated balance sheet financial highlights of Medilines Distributors, Inc. for the three months ended March 31, 2023 and 2022, bot unaudited:

	As o	of March 31, 2023	As o	f March 31, 2022	Change	
Balance Sheet Item	Unaudited			Unaudited	Amount	%
Total assets	Р	4,079,293,922	Р	3,320,398,174	758,895,748	22.86%
Current assets		3,878,064,023		3,149,953,640	728,110,383	23.11%
Trade receivables		1,660,595,516		1,707,682,251	(47,086,735)	-2.76%
Total liabilities		1,968,029,196		1,351,149,838	616,879,358	45.66%
Current liabilities		1,964,110,990		1,338,216,423	625,894,567	46.77%
Loans and other borrowings - total		180,536,097		5,906,316	174,629,781	2956.66%
Stockholders' equity		2,111,264,726		1,969,248,336	142,016,390	7.21%

The table below shows comparative statement of income financial highlights of Medilines Distributors, Inc. for the three months ended March 31, 2023 and 2022, both unaudited:

	As of	March 31, 2023	As of	March 31, 2022	Change	
Statement of Income	τ	Unaudited		Unaudited	Amount	%
Revenue	Р	95,163,431	Р	259,863,677	(164,700,246)	-63.38%
Gross profit		32,855,387		67,953,534	(35,098,147)	-51.65%
Operating expense		29,517,200		31,038,238	(1,521,038)	-4.90%
Operating profit		3,338,187		36,915,297	(33,577,110)	-90.96%
Net income before tax		6,526,540		37,960,890	(31,434,350)	-82.81%
Net income after tax		5,670,466		28,470,668	(22,800,202)	-80.08%

Table below show 1<sup>st</sup> quarter 2023 key performance indicators of the company, with comparative figures:

	As of March 31, 2023	As of March 31, 2022
Key Financial Ratios	Unaudited	Unaudited
Current ratio	1.971	2.331
Book value per share	0.768	0.716
Debt to equity ratio	0.086	0.003
Net debt to equity ratio	(0.032)	(0.033)
Asset to equity ratio	1.932	1.686
Asset to debt ratio	22.595	562.178
Gross profit margin	35%	26%
Operating profit margin	4%	14%
Net profit margin	6%	11%

## **Results of Operations**

## Three months ended March 31, 2023 compared to three months ended march 31, 2022

#### Revenues

For the three months ended March 31, 2023, Medilines Distributors, Inc. (the "Company") recorded revenues of  $\mathbb{P}95$  million, a 63% decrease from revenue of  $\mathbb{P}260$  million recorded on the three months ended March 31, 2022. The decrease was mainly due to the recognition and completion of sales during the last quarter of 2022.

## Direct Cost

The Company's direct costs for the three months ended March 31, 2023 was P62 million, a 68% decrease from direct costs of P192 million for the three months ended March 31, 2022. The decrease was mainly attributable to the decrease in sales.

## Gross Profit

The Company's gross profit for the three months ended March 31, 2023 was ₱33 million, a 52% decrease from gross profit of ₱68 million for the three months ended March 31, 2022. The Company's gross profit margin for the three months ended March 31, 2023 was at 35% compared to the 26% recorded in the three months ended March 31, 2022. This was mainly attributable to the non-recognition of revenues, during the quarter for Linear Accelerator projects which accounts for an estimated 20% gross margin, and the contribution of dialysis consumables which accounts for approximately 35% to 40% gross margin.

## **Operating Expenses**

The Company's operating expenses for the three months ended March 31, 2023 was ₱30 million, a 5% decrease from the operating expenses of ₱31 million for the three months ended March 31, 2022.

## **Operating** Profit

The Company's operating profit for the three months ended march 31, 2023 was  $\mathbb{P}3$  million, a 91% decrease from the operating profit of  $\mathbb{P}37$  million for the three months ended March 31, 2022. This was mainly due to the revenue recognition of majority of the linear accelerator projects during the final quarter of the year 2022. The Company's operating margin for the three months ended March 31, 2023 is at 4% compared to the 14% recorded during the three months ended March 31, 2022.

## Other income (charges) – net

The Company's other income – net for the three months ended March 31, 2023 was  $\mathbb{P}3$  million, an increase from  $\mathbb{P}1$  million other charges – net for the three months ended March 31, 2022.

## Profit (loss) Before Tax

The Company's profit before tax for the three months ended March 31, 2023 was ₱7 million, an 83% decrease from ₱38 million profit before tax for the three months ended March 31, 2022.

#### Tax Expense

The Company's tax expense for the three months ended March 31, 2023 was P856 thousand, a 91% decrease from P9 million tax expense for the three months ended March 31, 2022. The decrease was mainly attributable to the decrease in profit before tax.

## Net Profit (Loss)

As a result of the foregoing, the Company's net profit for the three months ended March 31, 2023 was P6 million, an 80% decrease from P9 million net profit for the three months ended March 31, 2022. The Company's net profit margin for the three months ended March 31, 2023 was at 6% compared to the net profit margin for the three months ended March 31, 2022 of 11%.

## **Financial Position**

## As at March 31, 2023 compared to as at March 31, 2022

Assets

Cash

The Company's cash was at  $\mathbb{P}247$  million as at March 31, 2023, a 251% increase from  $\mathbb{P}70$  million cash as at March 31, 2022. As at March 31, 2023, the Company's cash position resulted from the beginning cash for the period December 31, 2022 amounting to  $\mathbb{P}103$  million, the net cash from operating activities amounting to  $\mathbb{P}147$  million, use of cash in investing activities worth  $\mathbb{P}700$  thousand, and the use of cash in financing activities amounting to  $\mathbb{P}2$  million.

## Trade and other receivables – net

The Company's trade and other receivables – net was ₱1,661 million as at March 31, 2023, a 3% decrease from ₱1,708 million trade and other receivables – net as at March 31, 2022. The decrease was mainly due to the continued efforts of the Company to improve its collection efficiency.

## Contract assets

The Company's contract assets as at March 31, 2023 was ₱1,721 million as at March 31, 2023, an increase of 56% from ₱1,102 million contract assets as at March 31, 2022. The contract assets account was realized due to the adoption of PFRS 15 revenue recognition.

#### Inventories – net

The Company's inventories – net was ₱113 million as at march 31, 2023, a decrease of 29% from ₱159 million inventories – net as at March 31, 2022.

## Prepayments and other current assets

The Company's prepayments and other current assets was ₱136 million, a 23% increase from prepayments and other current assets of ₱111 million as at March 31, 2022.

## Property and equipment – net

The Company's property and equipment – net was ₱181 million as at March 31, 2023, an increase from property and equipment – net of ₱155 million as at March 31, 2022.

## *Right-of-use asset – net*

The Company's right-of-use asset – net as at March 31, 2023 is nil compared to the right-of-use asset – net of P12 million as at March 31, 2022. The Company no longer leases the warehouse located in Pasig, which was the main contributor of this account.

## Guarantee deposits

The Company's guarantee deposits are ₱2 million as at March 31, 2023 and as at March 31, 2022. Guarantee deposits are recognized due to the adoption of the PAS 32 criteria.

## Deferred tax assets

The Company's deferred tax assets are ₱17 million as at March 31, 2023, from deferred tax assets of ₱1 million as at March 31, 2022.

## Liabilities

## Trade and other payables

The Company's trade and other payables as at March 31, 2023 was ₱1,752 million, an increase of 34% from trade and other payables as at march 31,2022 of ₱1,312 million.

## Loans and other borrowings - current and noncurrent

The Company's loans and other borrowings as at March 31 ,2023 was ₱181 million, an increase of 2,916% from loans and other borrowings of ₱6 million as at March 31, 2022. This was mainly attributable to the Company's drawing of a RPNL with banks worth ₱180 million.

## Lease liability – current and noncurrent

The Company's lease liability as at March 31, 2023 is nil compared to the lease liability as at March 31, 2022 of P654 thousand. This is due to the cancellation of the lease contract of the Company for leasing a warehouse with a floor area of 660 square meters.

## Contract liabilities

The Company's contract liabilities as at March 31, 2023 are nil compared to contract liabilities of ₱21 million as at March 31, 2022.

## Income Tax Payable

The Company's income tax payable as at March 31, 2023 is ₱31 million, an increase of 613% from ₱4 million income tax payable as at march 31, 2022.

## Retirement benefit obligation

The Company recognized ₱4 million retirement benefit obligation as at March 31, 2023. There were no retirement benefit obligations as at March 31, 2022

## Equity

## Capital Stock

The Company's capital stock is at ₱688 million as at March 31, 2022 and March 31, 2023.

## Additional Paid-in Capital

The Company's additional paid-in capital increased to ₱1,084 million as at March 31, 2023 compared to ₱198 million as at March 31, 2022.

## Retained earnings

The Company's retained earnings as at march 31, 2023 is ₱343,639 million.

## Liquidity and Capital Resources

## Cash flow from (used in) operating activities

The Company's cash flow from operating activities was at ₱151 million as at March 31, 2023 compared to cash flow used in operating activities of ₱216 million as at March 31, 2022. The increase is mainly attributable to the decrease in trade and other receivables.

## Cash flow from (used in) financing activities

The Company's cash flow used in financing activities as at March 31, 2023 was at ₱2 million, compared to cash used in financing activities as at march 31, 2022 of ₱642 million. The movement was mainly caused by the purchase of treasury shares and the repayment of interest-bearing loans and borrowings.

## Cash flow from (used in) investing activities

The Company's cash flow used in investing activities as at March 31, 2023 was at P700 thousand, compared to cash from investing activities used in investing activities of P1 million as at March 31, 2022. The movement was attributable to the acquisition of property and equipment.

## **OTHER INFORMATION**

There are no material information to be reported by the Company aside from those reported in SEC 17C.

## SIGNATURES

Pursuant to the requirements of the Securities Regulation Code, the issuer has duly caused this report to be signed on its behalf by the undersigned thereunto duly authorized.

## Issuer: Medilines Distributors Incorporated

By:

MARIA CARMELA D. OCHOA Chief Finance Officer Date: May 15, 2023

#### ANNEX G

#### MINUTES OF THE ANNUAL MEETING OF STOCKHOLDERS OF MEDILINES DISTRIBUTORS INCORPORATED VIRTUAL MEETING ROOM MONDAY, JULY 4, 2022 AT 10:00 A.M.

Number of shares held by shareholders:

Present in Person or Represented by Proxy and Participant Brokers in the Virtual Meeting Room	-	1,929,619,226
Number of Total Outstanding Shares	-	2,750,000,800

Incumbent Directors Present:

Mr. Virgilio B. Villar Mrs. Patricia V. Yambing Mrs. Ma. Theresa V. Villar Mr. Gerardo J. Guerrero Mr. Norman K. Macapagal Mr. Brian N. Edang Mr. Fernando Sixto V. Segovia Chairman Director, President, and CEO Director Director Independent Director Independent Director

#### I. Call to Order

The Chairman, Mr. Virgilio V. Villar, called the meeting to order and introduced the members of the board and executive officers who are also joining the meeting.

#### II. Certification of Notice and Quorum

Upon the request of the Chairman of the Board, Mr. Virgilio V. Villar, the Investor Relations Officer, Luis Melquiades P. Garcia III, assigned by the Chairman of the Board as Secretary of the meeting, announced that the notices for this meeting were distributed to the stockholders through the following: (a) firstly, the notice of meeting is published in the Business Mirror and Manila Standard, both in print and online format, for two consecutive days in June 9 and 10, 2022, (b) the notice of meeting is disclosed to the Philippine Stock Exchange (PSE) via the PSE EDGE Portal, (c) Finally, the notice of meeting is uploaded in the Company's website.

Mr. Garcia reported that out of 2,750,000,800 shares of stock outstanding and entitled to vote, 1,929,619,226 shares or 70.17% were represented at the meeting by stockholders participating remotely or in absentia and by proxy. The Secretary then certified the existence of quorum for the transaction of the business. He recorded the minutes of the proceedings.

#### III. Presentation and Adoption of the President's Report and Annual Report and Approval of the Audited Financial Statement for the year 2021

The Chairman of the Meeting then gave the floor to the President of the Company, Mrs. Patricia V. Yambing, for the latter's report on the overview of the Corporation's results of operations for 2021.

The President reported on the significant highlights of the Company's operations. She mentioned that the Company has continued its growth after 20 years of operations and that the Cancer Therapy product segment remains to be its strongest contributor in revenue. The President also noted that the Dialysis Consumables product segment more than doubled its sales compared to 2020 sales in the same segment.

The President continued her report stating the Company's urgent distribution of medical equipment during the height of the COVID-19 Pandemic. She then proceeds through her report, highlighting that there was an 8% year-

on-year increase in net sales, posting a 2021 net sales of  $\mathbb{P}1,585$  million, and a 65% year-on-year growth in net income, posting a 2021 net income of  $\mathbb{P}170$  million. She also mentioned that the Cancer Therapy product segment still contributed bulk of the net sales. She also noted that the consumables product segment more than double its contribution, accounting for 12% of overall net sales.

The President continued her report stating that the Company completed 42 projects nationwide. She further detailed that these projects were distributed as following: 23 in Luzon, 8 in Visayas, and 11 in Mindanao. She also added the completion of the new warehouse that would streamline the Company's logistics and would further expand its consumables product segment.

The President continued her report stating the target net sales of the Company for 2022 and the target for the expansion of the consumables product segment. The target net sales for 2022 is ₱2 billion and the Company is also targeting to increase its sales in the consumables product segment by at least 50%

The President then gave the floor to the Company's General Manager, Mr. Daniel C. Zulueta, for the latter's report on the Company's project status.

The General Manager reported that there are 9 Cancer Therapy projects completed for 2021 amounting to  $\mathbb{P}1,938.08$  million, with 91.95% already recognized as revenue as of December 31, 2021. He further reported that as of the day of the meeting, the Company is working on 5 Cancer Therapy projects already worth  $\mathbb{P}937$  million. He added revenues for these on-going projects will be recognized by the end of 2022 as the Company already delivered 2 equipment and the remaining 3 equipment is scheduled for delivery in the second half of 2022.

The General Manager continued his report stating that there are 11 Dialysis Centers completed amounting to ₱135.72 million and the Company has sold ₱197.68 million worth of Dialysis Consumables for the year ended December 31, 2021. He added that the Company has already sold dialysis machines worth ₱134.13 million and is targeting grow the sale on Dialysis Consumables by at least 50% by the end of 2022.

The General Manager continued his report stating that there are 22 Diagnostic Imaging Projects completed amounting to ₱290.57 million for the year ended December 31, 2021. He further stated that as of the date of the meeting, the Company has already completed Diagnostic Imaging Projects worth ₱159.54 million.

The General Manager then gave the floor to the Company's Chief Financial Officer, Mrs. Margarita D. Villarico, for the latter's report on the Company's Financial Statements for the year ended and as of December 31, 2021.

The Chief Financial Officer reported that the Company has been expanding its margins, posting a gross profit margin, operating profit margin, and net profit margin of 21%, 13%, and 11%, respectively. She added that the improvements in the Company's margins were attributable to the Company's strong fiscal policies, sound cost management, and the expansion in the sale of high-margin fast moving products.

The Chief Financial Officer continued her report stating the highlights of the Company's balance sheet. She reported that there was a decrease of 9%, year-on-year, in Accounts Receivables, posting ₱1,477 million for the year ended December 31, 2021, due to the Company's focus on improving collection efficiency. She also reported that there was a decrease of 47%, year-on-year, in Interest-Bearing Loans, due to the repayment of these loans.

The Chief Financial Officer continued her report on the Company's improved key performance ratios. She reported that the IPO proceeds increased the Company's working capital reserves and decreased interest-bearing liabilities, and improved the utilization of assets in generating returns. She added that the decrease in return on equity was due to the dilution of the Company's equity.

The Chief Financial Officer continued her report on the Company's update on the use of proceeds as of the 1<sup>st</sup> quarter of 2022. She reported that for the period ending March 31, 2022, the Company has fully utilized its net IPO proceeds amounting to ₱1.2 billion. She further states that accumulated disbursements as of December 31, 2021 were at ₱497 million and for the quarter ended March 31, 2022, the Company used ₱709 million of the net IPO proceeds.

The Chief Financial Officer then gave the floor to the President to summarize the report.

The President reported six points that summarizes the report: (1) the Company's focus on profit growth while maintaining strong topline, (2) the consumables business will be driving growth both in the topline and profit growth, (3) the Company will be maintaining its strong partnership with its main principals, (4) continue urgent nationwide distribution of critical equipment for covid and non-covid needs, (5) continue to improve the Company's operational efficiency via physical and digital distribution systems, and (6) that the Company is on track to its P2 billion target for 2022.

Thereafter, the presentation and adoption of the President's report and annual report, and approval of the audited financial statement of the Company for the year ended and as of December 31, 2021, was adopted and unanimously approved by the stockholders through the following resolution:

**"RESOLVED**, that the stockholders of Medilines Distributors Incorporated hereby adopt and approve the President's report and annual report, and the audited financial statements of the Company for the year ended and as of December 31, 2021"

The Chairman requested the Secretary to record the votes for this agenda item. The adoption of the President's Report and Annual Report and Approval of the Audited Financial Statement for the year 2021 were adopted and approved by more than a majority of the total outstanding shares entitled to vote, as detailed below:

AGENDA	FOR	FOR AG		бT	ABSTAIN	
AGENDA	No. of Shares	%	No. of Shares	%	No. of Shares	%
Presentation and Adoption of the President's Report and						
Annual Report and Approval of the Audited Financial	1,929,619,226	100%	0	0%	0	0%
Statement for the year ended December 31, 2021						

The stockholders were informed that questions shall be tackled after all the agenda items were completed.

## IV. Ratification of all acts of the Board of Directors and Management since 7 December 2021, dating the first day the Company became Publicly Listed in the Philippine Stock Exchange

The next item on the agenda was the ratification of all acts of the Board of Directors and Management since 7 December 2021, dating the first day the Company became publicly listed in the Philippine Stock Exchange, until 4 July 2022, as contained in the Information Statement and summary was also flashed on the presentation. On motion duly made, the stockholders approved the following resolution:

**"RESOLVED**, that the stockholders of Medilines Distributors Incorporated hereby approve and ratify all the acts of the Board of Directors and Management since 7 December 2021, dating the day the Company became publicly listed in the Philippine Stock Exchange, until 4 July 2022 "

The Chairman requested the Secretary to record the votes for this agenda item. The stockholders owning more than a majority of the total outstanding shares entitled to vote ratified all acts of the Board of Directors and Management since 7 December 2021 until 4 July 2022, as detailed below:

	FOR		AGAINS	Т	ABSTAIN	
AGENDA	No. of Shares	%	No. of Shares	%	No. of Shares	%

Ratification of all acts of the Board of Directors and Management since 7 December 2021, dating the first day the Company became publicly listed in the Philippine Stock Exchange.	1,929,508,00	99.99%	0	0%	111,226	0.00006%
---	--------------	--------	---	----	---------	----------

#### V. Election of the Directors (including the Independent Directors) of the Company for the ensuing fiscal year

The Chairman of the Meeting then announced that the next item in the agenda would be the appointment of Board of Directors, including the Independent Directors, for the ensuing year 2022.

The Articles of Incorporation of the Company provide for seven directors. The Secretary stated that the names of the seven (7) nominees being presented to the stockholders were submitted to the Corporate Governance Committee in its meeting on January 31, 2022 and were evaluated and determined that they have all the qualification and none of the disqualification to serve as directors of the Company. The nominees also include the Final List of Candidates eligible for election as independent directors, pre-screened pursuant to the procedures provided in the SEC Circular No. 16 on the Guidelines on Nomination and Election of Independent Directors. Hence, all the nominees submitted were screened by the Corporate Governance Committee. Copies of the profiles of the nominees stating their age, qualifications, and experience were provided to stockholders through the Company's Information Statement.

In addition to above, the Securities and Exchange Commission Memorandum Circular 4 Series of 2017 provides that a Company's independent director shall serve for a maximum cumulative term of nine (9) terms. After which, the independent director shall be perpetually barred from re-election as such in the same company but may continue to qualify as a non-independent director. In the instance that a company wants to retain an independent director who has serve for nine (9) terms, the Board should provide meritorious justification/s and seek shareholders' approval during the annual shareholders' meeting. Independent directors Brian N. Edang and Fernando Sixto V. Segovia are on their first term.

The Corporate Secretary announced the names of the persons nominated for election as directors and independent directors of Medilines Distributors Incorporated as follows:

- 1. Virgilio B. Villar
- 2. Patricia V. Yambing
- 3. Ma. Theresa V. Villar
- 4. Norman K. Macapagal

- 5. Gerardo J. Guerrero
- 6. Brian N. Edang (Independent Director)
- 7. Fernando Sixto V. Segovia (Independent Director)

On motion duly made, the above-named nominees were nominated as directors and independent directors of the Company.

Considering that there were only seven (7) persons nominated to, and qualified for, the seven (7) seats in the Board, the Secretary was instructed to cast, as he did cast, all the votes in favor of those seven (7) persons, and they were thereupon declared elected as Directors for the ensuing fiscal year and until their successors have been elected and qualified. The following were the votes on the directors, with each director elected having received the votes of more than a majority of the outstanding shares of stock entitled to vote, as detailed below:

ACENDA	FOR		AGAINS	[	ABSTAIN	
AGENDA	No. of Shares	%	No. of Shares	%	No. of Shares	%

ion of the Board						
/irgilio B. Villar	1,929,508,000	99.99%	0	0%	111,226	0.00006%
Patricia V.	1 020 508 000	00.000/	0	00/	111,226	0.00006%
ambing	1,929,508,000	99.99%	0	0%		
Ma. Theresa V.	1 0 2 0 5 0 0 0 0	00.000/	0	0.07	111,226	0.00006%
Villar	1,929,508,000	99.99%	0	0%	,	
Norman K.					111.226	0.00006%
Macanagal	1,929,508,000	99.99%	0	0%	,	
1.0					111 226	0.00006%
	1,929,508,000	99.99%	0	0%	111,220	0.0000070
					111 226	0.000060/
0	1 020 500 000	00.000/	0	00/	111,220	0.00006%
-	1,929,508,000	99.99%	0	0%		
Director)						
Fernando Sixto					111,226	0.00006%
V. Segovia	1 0 20 500 000	00.000/	0	00/		
0	1,929,508,000	99.99%	0	0%		
-						
	Yambing         Ma. Theresa V.         Yillar         Jorman K.         Macapagal         Gerardo J.         Guerrero         Brian N. Edang         Independent         Director)         'ernando Sixto	ding endent tors for 2022Virgilio B. Villar1,929,508,000'atricia V. atricia V.1,929,508,000'ambing1,929,508,000Ma. Theresa V. Villar1,929,508,000Jorman K. Macapagal1,929,508,000Gerardo J. Brian N. Edang Independent1,929,508,000Independent1,929,508,000Director)1,929,508,000V. Segovia Independent1,929,508,000	ding       endent         tors for 2022       7/rgilio B. Villar         1,929,508,000       99.99%         atricia V.       1,929,508,000         Yambing       1,929,508,000         Yanding       1,929,508,000         Yanan K.       1,929,508,000         Yanan K.       1,929,508,000         Yanan N. Edang       1,929,508,000         Independent       1,929,508,000         Yanando Sixto       Y. Segovia         Y. Segovia       1,929,508,000         Independent       1,929,508,000	ding endent tors for 2022       1,929,508,000       99.99%       0         Virgilio B. Villar       1,929,508,000       99.99%       0         'atricia V. 'ambing       1,929,508,000       99.99%       0         Ma. Theresa V. Villar       1,929,508,000       99.99%       0         Ma. Theresa V. Villar       1,929,508,000       99.99%       0         Morman K. Macapagal       1,929,508,000       99.99%       0         Gerardo J. Brian N. Edang Independent       1,929,508,000       99.99%       0         Oriector)       1,929,508,000       99.99%       0         Oriector)       1,929,508,000       99.99%       0         Operando Sixto V. Segovia Independent       1,929,508,000       99.99%       0	ding endent tors for 2022       1,929,508,000       99.99%       0       0%         Virgilio B. Villar       1,929,508,000       99.99%       0       0%         'atricia V. 'atricia V.       1,929,508,000       99.99%       0       0%         Aa. Theresa V. Villar       1,929,508,000       99.99%       0       0%         Ma. Theresa V. Villar       1,929,508,000       99.99%       0       0%         Vorman K. Macapagal       1,929,508,000       99.99%       0       0%         Gerardo J. buerrero       1,929,508,000       99.99%       0       0%         Brian N. Edang Independent       1,929,508,000       99.99%       0       0%         Orrector)       1,929,508,000       99.99%       0       0%	ling endent tors for 2022       Image: series of the series

The voting process complied with the principles of one-share, one-vote, and cumulative voting requirements under the Revised Corporation Code.

Accordingly, the Chairman declared them as the duly elected directors of Medilines Distributors Incorporated for the ensuing year, 2022, and until their successors shall have been elected and qualified.

#### VI. Appointment of the External Auditor of the Company for the year 2022

The Chairman of the meeting then announced that the next item in the agenda would be the appoint of the external auditor for the year 2022.

Upon motion duly made and seconded, the following resolution was adopted:

**"RESOLVED**, that the stockholders of Medilines Distributors Incorporated hereby approve the re-appointment of Punongbayan & Araullo, as the external auditor of Medilines Distributors Incorporated for the year 2022 under such terms and conditions as may be approved by the Board of Directors."

The Chairman requested the Secretary to record the votes for this agenda item. The stockholders owning more than a majority of the total outstanding shares entitled to vote approved the re-appointment of Punongbayan & Araullo as the external auditor of the Company for the year 2022 as detailed below:

	FOR		AGAINS	ABSTAIN		
AGENDA	No. of Shares	%	No. of Shares	%	% No. of Shares	
Appointment of Punongbayan & Araullo as the External Auditor	1,929,619,226	100%	0	0%	0	0%

# VII. Amendment of the Articles of Incorporation to change the office address of the Company from 7 Pioneer St. cor. Sheridan St., Brgy. Highway Hills, Mandaluyong City to 3<sup>rd</sup> Flr. Vistamall Hub, C.V. Starr Ave., Pamplona Dos, Las Pinas City

The Chairman of the Meeting then announced that the next item in the agenda would be the amendment of the Articles of Incorporation.

The Board of Directors of the Company passed resolutions approving and endorsing for Stockholders' approval and ratification the change of the Company's office address from "7 Pioneer St. cor. Sheridan St., Brgy. Highway Hills, Mandaluyong City" to "3<sup>rd</sup> Flr. Vistamall Hub, C.V. Starr Ave., Pamplona Dos, Las Pinas City" and the amendment of the Third Article of the Company's Articles of Incorporation.

Upon motion duly made and seconded, the stockholders unanimously approved and ratified the Board resolutions on the change of the Company's office address from "7 Pioneer St. cor. Sheridan St., Brgy. Highway Hills, Mandaluyong City" to "3<sup>rd</sup> Flr. Vistamall Hub, C.V. Starr Ave., Pamplona Dos, Las Pinas City" and the corresponding amendment to the Third Article of the Company's Articles of Incorporation, through the adoption of the following resolutions:

hereby approv	<b>D</b> , that the stockholders of Medilines Distributors Incorporated re the Board Resolution to amend the Company's Articles of which reads as follows:
FROM:	
"THIRD	That the place where the principal office of the corporation is to be established is at No. 7 Pioneer St. corner Sheridan Street, Brgy. Highway Hills, Mandaluyong City."
TO:	
"THIRD	That the place where the principal office of the corporation is to be established is at 3 <sup>rd</sup> Floor, Vistamall Hub, C.V. Starr Avenue, Pamplona Dos, Las Pinas City."

The Chairman requested requested the Secretary to record the votes for this agenda item. The stockholders owning more than a majority of the total outstanding shares entitled to vote approved the amendment of the Company's Articles of Incorporation as detailed below:

	FOR AGAINST			ABSTAIN		
AGENDA	No. of Shares	%	No. of Shares	%	No. of Shares	%
Amendment of the Articles of Incorporation to change the office address of the Company from 7 Pioneer St. cor. Sheridan St., Brgy. Highway Hills, Mandaluyong City to 3 <sup>rd</sup> Flr. Vistamall Hub, C.V. Starr Ave., Pamplona Dos, Las Pinas City	1,929,508,000	99.99%	0	0%	111,226	0.00006%

#### VIII. Other Matters

The Chairman inquired if there are other matters for discussion. The Secretary informed the Chairman that there is a question submitted by a stockholder, as follows:

1. **<u>QUESTION</u>**: Stockholder Mrs. Aida Soligam asked "How is the Company affected due to the increasing fuel prices and the uncertainties experienced by the Global Economy and how would Medilines keep its position as one of the leading distributors of medical equipment?

**<u>ANSWER</u>**: The President, Mrs. Patricia V. Yambing, responded that its principals, B. Braun and Simens Healthineers of Germany, and Varian from the US, have local offices that usually arrange the importation and transportation of their equipment to the Philippines. The soaring costs of fuel prices will have minimal impact on Medilines' costs, if at all.

The President further responded that in terms of its position as one of the leading distributors of medical equipment, the Company continues to participate in Big Ticket Projects. For Big Ticket Projects, there are numerous criteria for bidders to be eligible for a bid. These filter out other distributors that will not be able to join the Big Ticket Bid. Two of the marjor criteria that the Company exceeds on compared to other distributors is the Net Financial Contracting Capacity and the Single Largest Completed Contract requirements. Because the Company continues to join Big Ticket Projects, these two criteria are being beefed up to increase Medilines chances of winning the bid and in return remains to be one of the leading distributors of medical equipment in the country.

#### ANNEX H

The Company held ten (10) Board Meetings for 2022:

#### ATTENDANCE OF BOARD OF DIRECTORS BOARD MEETING - 2022

	NAMES	2/28/2022	5/2/2022	5/24/2022	7/4/2022	7/12/2022	8/2/2022	8/17/2022	10/19/2022	11/4/2022	12/29/2022	Total	Average
1	Virgilio B. Villar	х	х	x	х	х	х	х	x	х	x	10	100%
2	Maria Theresa V. Villar	х	х	х	х	х	х	х	х	х	х	10	100%
3	Maria Patricia Dolor V. Yambing	х	х	х	х	х	х	х	х	х	х	10	100%
4	Norman K. Macapagal	х	х	х	х	х	х	х	х	х	х	10	100%
5	Fernando Sixto V. Segovia	х	х	x	х	х	x	х	x	х	x	10	100%
6	Gerardo J. Guerrero	х	х	x	х	x	x	х	x	x	x	10	100%
7	Brian N. Edang	х	х	x	х	х	х	х	х	х	х	10	100%

		Audit (4) Meet		Corporate Governance (4) No. of Meetings		
	NAMES	Attended	%	Attended	%	
1	Virgilio B. Villar	4	100%			
2	Maria Theresa V. Villar					
3	Maria Patricia Dolor V. Yambing			4	100%	
4	Norman K. Macapagal					
5	Fernando Sixto V. Segovia	4	100%			
6	Gerardo J. Guerrero					
7	Brian N. Edang	4	100%	4	100%	